


SOUTH TAHOE PUBLIC UTILITY DISTRICT

ANNUAL BUDGET

FISCAL YEAR JULY 1, 2024 - JUNE 30, 2025

ADOPTED MAY 16, 2024






SOUTH TAHOE PUBLIC UTILITY DISTRICT

FISCAL YEAR

JULY 1, 2024 - JUNE 30, 2025

Budget Message	
Monthly Flat Service Rates	
Metered Water Service Rates	10
Strategic Plan	1 1
District Officials	12
Organizational Chart	13
Department/Crew Descriptions	14
2024/25 Budget Combined Funds	29
Sewer Enterprise Fund	30
Water Enterprise Fund	108
Addendum	
Acknowledgments	174





SOUTH TAHOE PUBLIC UTILITY DISTRICT

FISCAL YEAR 2024/25 BUDGET MESSAGE

May 16, 2024

District Customers and Board of Directors:

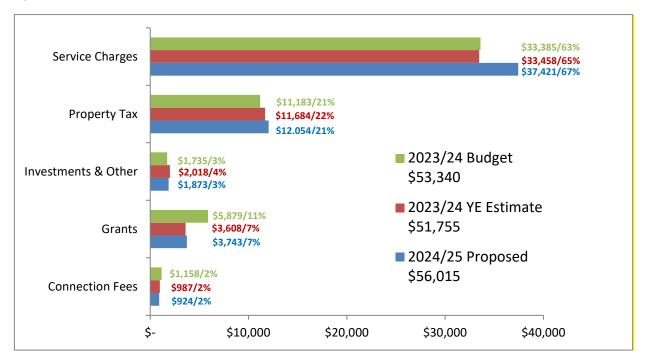
The South Tahoe Public Utility District staff submit to you the adopted Fiscal Year 2024/25 budget and long-range forecast. This budget message is meant to provide a summary of the adopted budget and long-range forecast and is intended to be read in conjunction with the other information in the budget document, including the revenue and expense summaries and detail, graphical depictions, departmental descriptions, service charge rate data and other budget schedules to receive all information prepared for the adopted 2024/25 budget and long-range forecast.

In October 2023, at the beginning of the budget process, District staff informs each department of the budget expectations including: no change in total operating and maintenance (O&M) expenses without valid justification and no change to current staffing levels without General Manager approval. The General Manager is not recommending any additional permanent positions be incorporated into the adopted budget. Further discussion below in the "Salaries and Benefits" section.

The adopted budget and long-range forecast as developed are balanced, comply with adopted reserve policies, and meet required debt coverage ratios. The adopted budget incorporates the "Needs Based" water and sewer capital improvement plans (CIPs). The total amount of the sewer and water ten-year engineering CIPs are \$133 million and \$131 million respectively. The District will be issuing a five-year Proposition 218 notice prior to the beginning of fiscal year 2024/25 which will include a five-year rate increase schedule necessary to complete the ten-year CIPs. By ordinance, the Board of Directors adopts the rates in year one of the schedule, but on an annual basis must confirm the rates in each of the remaining years. The recommended rate adjustments of 9.5% for water and 13.5% for sewer were confirmed by the Board of Directors for fiscal year 2025 at the May 16, 2024 regular Board meeting.

Fiscal Year 2024/25 Projected Revenues: Water and Sewer Combined \$54,695 (000's) Compared to FY 2024 Budget and 2024 Estimated Year End

Figure 1

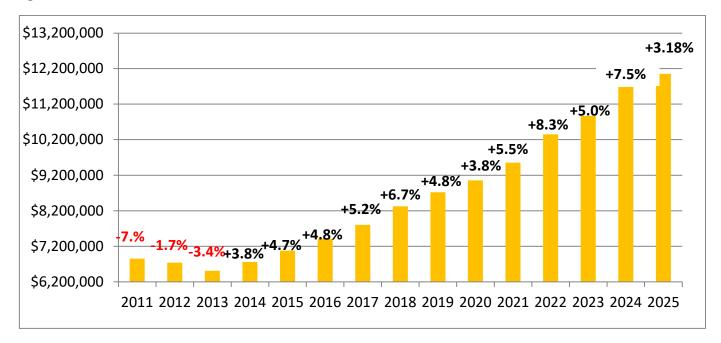


Total water and sewer revenues projected for fiscal year 2024/25 are \$56 million, not including expected loan reimbursements of \$22.1 million, and are up by \$2.7 million compared to the current year budget. The variance is due to an increase in Service Charges of \$4 million, in Property Taxes of \$871K, and Other Income of \$138K offset by a decrease in Grants of \$2.1 million and Connection Fees of \$234K.

Property Taxes – Property tax revenues are projected at \$12 million, a 3.18% increase over the current year's actual amount. For fiscal year 2024/25, property tax is budgeted 67% in the sewer fund and 33% in the water fund. This ratio incrementally increases by 2 – 3% for that budgeted to water through year 2028/29 then changes to a 56/44 sewer/water ratio. Property tax transfers from the District to the South Tahoe Redevelopment Successor Agency are projected to be \$560,000 in 2024/2025 or 4.6% of projected gross property tax revenues. This tax transfer is estimated to continue until 2041, when all bonded debt of the Successor Agency is satisfied.

As you can see in the graph below, property tax receipts have been on a steady incline since 2014. The actual increase for the current year was 3.18%. District staff believes assessed values will continue to increase through the rest of the current fiscal year but at a lesser rate due to decreased inventory within the real estate market, increased mortgage rates and modest increases to home values. The historical low mortgage rates we witnessed from approximately 2013 through the second half of calendar year 2022 are over for the foreseeable future. Due to these impacts to the real estate market, staff is not projecting an increase to property tax revenues beyond the 15-year average of 3.18% for fiscal year 2024/25 and beyond. District staff still plans to remain conservative when projecting future changes to assessed property values. With the impact the latest recession had on property values, the District prefers to take a more conservative approach as to not be overly aggressive or optimistic with long-term projections. One year with a negative change in values has a dramatic impact on long-term property tax collections and revenues.

Figure 2 GROSS PROPERTY TAX REVENUE



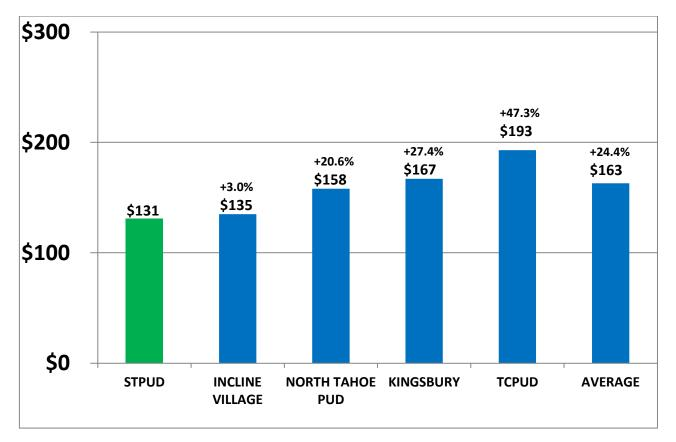
Service Charges – Total water and sewer service charge revenue projected for 2024/25 is \$37.4 million. As mentioned above, the adopted budget has been prepared with a 13.5% increase for sewer rates and 9.5% for water which allows the District to continue completing projects

from the "Needs Based" CIPs. The long-range forecast is currently prepared with the assumed rate increases of 9.5% in years two through ten pending the next Prop 218 five-year cycle (FY 2029/30).

Included in this budget document is a summary sheet illustrating the five-year water and sewer rates. The rates were developed through formal rate studies prepared by HDR Engineering. Also included is historical rate information and comparisons with other local water and sewer providers. Figure 3 below illustrates the current average combined monthly water and sewer bill of local comparable providers is \$163, compared to the District's 2024/25 combined rate of \$124. Staff will continue to monitor and report future rate data annually.

Current Monthly Combined Water & Sewer Rate Comparison w/STPUD 2024/25 Increases

Figure 3



Connection Fees — Capacity charges collected by the District can only be spent on infrastructure or to pay the debt service on loans for infrastructure. For the adopted fiscal year 2024/25 budget, staff has projected sewer capacity and connection charges equivalent to 60 typical residential connections and water charges equivalent to 30 typical residential connections. The difference is due to expansion projects, or teardown rebuilds, which usually require additional sewer capacity without the need for a larger water connection. Due to the unknown nature of commercial connections, we have projected total commercial development equivalent to 100 plumbing fixture units and one four-inch water connection. To account for a declining inventory of available buildable lots, the long-range forecast assumes a 10% reduction in sewer capacity fees annually. Although capacity charges projected for 2024/25 only represent approximately 2.0% of the total proposed revenue budget, they are an important revenue source to support capital projects.

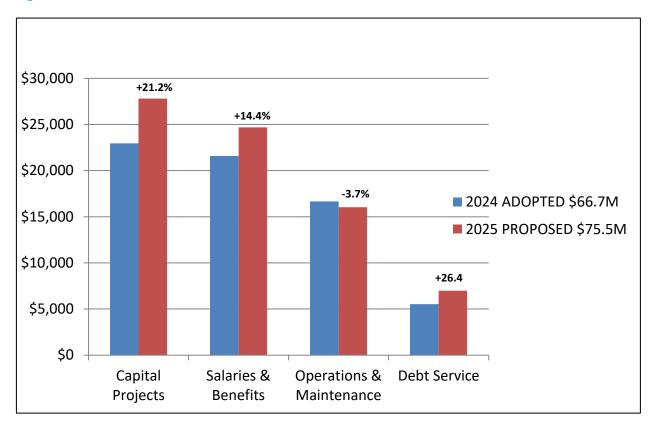
Investment Revenues – Projected investment earnings generated from the District's portfolio have been well below historical averages as interest rates were at or near record lows for years. California government code requires local governments to invest in programs with little to no risk, guaranteeing principal preservation. For this reason, investment returns on the District's portfolio are not a significant source of annual revenues. Projected earnings for 2024/25 are \$359,000 compared to \$539,000 in the current year budget although actual earnings could exceed expectations if current higher rates remain strong into 2024/25. Although low rates have negatively impacted District investment revenues for many years, the District has been able to take advantage of record low-interest rates on new debt to fund infrastructure improvements and refinance higher interest debt. The long-term savings of interest expense on new debt is greater than the reductions we have seen on investment revenues.

Grants – The District has benefited significantly from a successful grant program for nearly 20 years. From meter installations, waterline replacement and upsizing, water conservation programs, erosion control projects, etc., the District's rate payers have received millions of dollars in system improvements that could not have been completed without grant awards, State Revolving Fund Loans or significant rate increases. The proposed 2024/25 budget includes \$3.7 million of awarded grant funds for various projects.

Total Expenditures - Total water and sewer proposed expenses for fiscal year 2024/25 are \$69.1 million compared to \$66.7 million in the current year adopted budget (Figure 4); \$23.4 million or 34% is allocated to capital projects, \$23.5 million or 34% for salaries and benefits, \$16.1 million or 23% for operating and maintenance expenses, and \$6.1 million or 9% for debt service. Each expenditure category is discussed below.

Fiscal year 2024/25 proposed expenses compared to current adopted expenses:

Figure 4



Operating and Maintenance Expenses – Total water and sewer operating and maintenance (O&M) expenses adopted for fiscal year 2024/25 are \$16 million, \$619K or 3.7% less than the current year budget. The change is primarily due to a change in ongoing expenses to include the following decreases: \$288K for Sewer Crossings Assessment, \$55K for Cathodic Protection, \$10K for Solar Support and \$35K for Blue Ribbon.

Although District staff will continue to pursue savings whenever possible through efficiencies, purchasing programs, and improved or extended maintenance schedules, the long-range forecast as developed includes an annual 2% escalator to account for inflationary increases.

Salaries and Benefits – Total salaries and benefits included in the adopted 2024/25 budget are \$24.7 million and account for approximately 33% of the total proposed expenditure budget. FY 2023/24 budgeted salaries in the amount of \$14.4 million are increasing by approximately \$2.1 million or 14.4%, while FY 2023/24 budgeted benefits in the amount of \$7.2 million are increasing \$1 million or 14.3%. The combined increase is

\$3.1 million or 14.4%. Negotiations for the succeeding contract have been completed and include a 3.5% COLA retroactive for FY 2023-24 and a range for FY 2024-25 COLA from a minimum of 2.5% to a maximum of 4.5%. As such there is a projected increase of 2.5% for COLA. In addition, those new employees not at the top of their respective wage scale receive a 5% step increase. As noted in the current employment contract, the District is in the process of completing a Compensation Study for which a residual 6.5% increase remains for salary realignments.

The largest impact to benefits is an increase of 12% or \$292,000 to health insurance premiums as well as the benefits tied directly to the 6.5% placeholder Compensation Study realignments and 3.5% retroactive COLA, \$748,000. These increases are offset with a decrease in the CalPERS expense of approximately \$150,000 due to the retirement of employees in the Classic Plan and the new employee participants in the less expensive PEPRA Plan (see more information on CalPERS below). Lastly, due to the increase in salaries, Social Security/Medicare expenses are expected to increase approximately \$45,000 and other miscellaneous benefits are increasing approximately \$45,000 also due to the increases in salaries noted above.

Several new positions have been requested by multiple departments, but the General Manager is not recommending incorporating any of them into the adopted budget, nor have they been approved by the Board. Earlier this fiscal year the Board approved the new position of Director of Operations. With the elimination of the Assistant General Manager position it was demonstrated that the needs of the entity required the caliber of this position in the Management of the Daily Operations to ensure cost effectiveness and general overall efficiency. The approximate total annual cost of this position is \$203,194 plus benefits and will be split evenly between the water and sewer funds budget.

CalPERS – The California Public Employees Retirement System continuously adjusts actuarial assumptions in an effort to improve the funding level of the retirement system. These adjustments impact the required employer contribution rates. In 2013, the legislature adopted the Public Employee Pension Reform Act (PEPRA) effective January 1, 2013. This act created a new pension plan with lower benefit levels for new public employees, or previous public employees who have moved to a different California public agency, but with a six month or more gap in employment. While the CalPERS Board believes PEPRA will improve the sustainability of the retirement system, they do not expect to see a large impact for another 15 years or more. Due to this delay, as well as lower than expected returns on investments, the CalPERS Board acted a few years ago to reduce the expected rate of return on investments from 7.5% to 7.0%. The reduction was phased in over a three-year period beginning with year 2018/19. If the assumption is less revenue from investments, then more revenue is required from employer contribution rates. For 2024/25 the increase to the Classic plan (51 employees enrolled) employer rate is 8.748% of salaries, bringing the contribution rate up to 37.36% of salaries. The increase is due to the number of retirees from this plan which results in a decrease at the base. Despite the increase in the contribution rate, the actual expense decreases by \$51K. The PEPRA plans (69 employees enrolled) employer contribution rate is increasing slightly by 0.190% of salaries, but the cost of the plan is increasing due to an increased number of newer employees enrolled in the plan. The PEPRA employer contribution rate for 2024/25 is 7.870% of salaries. The total estimated CalPERS increase for the year is \$130.5K.

Debt Service – The District would prefer to fund infrastructure improvements with cash but must issue debt in order to complete necessary projects while keeping service charge rates at moderate levels. Also, it is reasonable to fund assets that have long service lives with long-term debt. The District also issues debt when interest rates are low to refinance older borrowings which can create substantial savings for our customers. Some of the refinancing in the past has created millions in savings over the remaining loan terms. For the year 2024/25, debt service is projected at \$6.9 million, an increase of approximately \$1.5 million over the current year. The increase is due to the new debt service payments associated with the bundled General Sewer Loan #1 and Secondary Clarifiers 1 & 2 as well as the Miscellaneous Water Project Loan.

The CIPs incorporated in the proposed budget and long-range forecast require additional borrowings. The sewer fund forecast includes \$64 million, while the water fund includes \$45.8 million in assumed new borrowings over the next ten years.

When possible, the District intends to utilize the State Revolving Fund program to complete other sewer and water projects over the next ten years. This program offers subsidized interest rates that are typically lower than the general tax-exempt market. If this funding is not available, or if project completion is time sensitive, the District can utilize other funding sources. Borrowings outside of the SRF program are currently forecasted with a 4.5% interest rate, which is 2% greater than rates estimated for SRF loans.

Capital Outlay – Total water and sewer capital outlay adopted for fiscal year 2023/24 is \$27.8 million; \$16.9 million for sewer projects, and \$10.9 million for water projects. The ten-year engineering CIPs are \$133.2 million and \$131 million for sewer and water projects respectively and include a 3% annual inflation adjustment. Although inflation today is higher than 3%, District staff is comfortable using 3% as a long-range average inflationary factor. As discussed during the February 18, 2024, CIP workshop, the "Needs Based" CIPs are dependent on water and sewer rate increases of at least 13.5% and 9.5% respectively for fiscal year 2024-25. Of course, amendments will be required if the Board decides to move forward with a different rate increase or CIP approach.

I would like to acknowledge the work completed by District department heads and staff in the preparation of this year's proposed budget and long-range forecast.

Andrea Salazar, Chief Financial Officer

STPUD MONTHLY WATER AND SEWER RATES AUTHORIZED BY PROP 218 NOTICE

MONTHLY FLAT SERVICE

	ADOPTED		ADOPTED		ADOPTED		ADOPTED		ADOPTED	
	9.50%		9.50%		9.50%		9.50%			9.50%
WATER	2024/25		2025/26		2026/27		2027/28		2	028/29
Single Dwelling Unit	\$	75.98	\$	83.20	\$	91.11	\$	99.76	\$	109.24
Duplex	\$	126.17	\$	138.15	\$	151.29	\$	165.66	\$	181.39
Triplex	\$	171.41	\$	187.69	\$	205.54	\$	225.05	\$	246.43
Fourplex	\$	221.76	\$	242.83	\$	265.92	\$	291.16	\$	318.83
Each additional unit	\$	37.16	\$	40.69	\$	44.56	\$	48.79	\$	53.43
Business Establishment 3/4 Inch Connection	\$	110.01	\$	120.46	\$	131.92	\$	144.44	\$	158.17
Business Establishment 1 Inch Connection	\$	168.14	\$	184.11	\$	201.62	\$	220.76	\$	241.73

SEWER	AD	OPTED	Αſ	OOPTED	AD	OPTED	ΑI	DOPTED	AD	OPTED
Monthly Charge Per Sewer Unit	13.50%		3.50% 9.50%		9.50%		9.50%		9	9.50%
By Customer Class	2024/25		024/25 202		2026/27		2027/28		20	028/29
Single Family Dwelling	\$	19.86	\$	21.75	\$	23.81	\$	26.07	\$	28.55
Multi Family Residences	\$	19.20	\$	21.03	\$	23.02	\$	25.21	\$	27.61
Hotels/Motels/Timeshares	\$	18.89	\$	20.69	\$	22.65	\$	24.80	\$	27.16
Trailer/Mobile Home Parks & Campgrounds	\$	18.89	\$	20.69	\$	22.65	\$	24.80	\$	27.16
Non-Residential	\$	19.86	\$	21.75	\$	23.81	\$	26.07	\$	28.55

METERED WATER SERVICE

	ADOPTED		ADOPTED		ADOPTED		ADOPTED		ADOPTED	
		9.50%		9.50%		9.50%		9.50%		9.50%
Monthly Base Rate	2024/25			2025/26		2026/27	2027/28		2028/29	
3/4 inch connection	\$	60.12	\$	65.83	\$	72.08	\$	78.93	\$	86.43
1 inch connection	\$	100.34	\$	109.87	\$	120.31	\$	131.74	\$	144.25
1 1/2 inch connection	\$	200.13	\$	219.14	\$	239.96	\$	262.76	\$	287.72
2 inch connection	\$	320.31	\$	350.74	\$	384.06	\$	420.54	\$	460.49
3 inch connection	\$	600.99	\$	658.09	\$	720.61	\$	789.06	\$	864.02
4 inch connection	\$	1,001.81	\$	1,096.98	\$	1,201.20	\$	1,315.31	\$	1,440.27
6 inch connection	\$	2,002.96	\$	2,193.24	\$	2,401.59	\$	2,629.75	\$	2,879.57
8 inch connection	\$	3,204.89	\$	3,509.35	\$	3,842.74	\$	4,207.80	\$	4,607.54
10 inch connection	\$	4,607.50	\$	5,045.21	\$	5,524.50	\$	6,049.33	\$	6,624.02

	AD	OPTED	AD	OPTED	AD	OPTED	AD	OPTED	AD	OPTED
Consumption Rate by Customer Class	9	.50%	g	9.50%	9	.50%	9	9.50%	9	.50%
Per 100 Cubic Feet (748 Gallons)	20	24/25	20	025/26	20	26/27	20)27/28	20	28/29
Single Family Tier 1	\$	2.03	\$	2.22	\$	2.43	\$	2.66	\$	2.91
Single Family Tier 2	\$	3.02	\$	3.31	\$	3.63	\$	3.97	\$	4.35
Multi Family	\$	2.16	\$	2.37	\$	2.59	\$	2.84	\$	3.11
Commercial	\$	2.20	\$	2.41	\$	2.63	\$	2.88	\$	3.16

STRATEGIC PLAN of the SOUTH TAHOE PUBLIC UTILITY DISTRICT

Strategic Plan Vision Statement

Maintain a dynamic organization that can quickly and proactively meet an ever-increasing environment of regulations and scarce resources.

Strategic Plan Mission Statement

Furnish our customers with reliable water and wastewater services, and provide those services safely, efficiently, and cost effectively.

Strategic Goals

Provide exemplary customer service.

Provide reliable and safe water distribution, wastewater collection and treatment, and recycled water land application systems.

Foster a culture of efficient water use in our community, and promote public awareness of all District activities and the value of District services.

Develop staff to ensure professionalism and continuity of organizational knowledge.

Continue to be outstanding financial stewards.

Provide a safe and harmonious work environment for District employees.

Maximize appropriate use of technology to improve operational efficiency and prioritize asset replacement.

DISTRICT OFFICIALS

BOARD OF DIRECTORS

David Peterson, President

Shane Romsos, Vice President

Nick Exline, Director

Nick Haven, Director

Kelly Sheehan, Director

MANAGERS

Paul Hughes, General Manager

Andrea Salazar, Chief Financial Officer

Greg Dupree, Accounting Manager

Ryan Lee, Customer Service Manager

Adrian Combes, Director of Operations

Megan Colvey, Senior Engineer

Trevor Coolidge, Senior Engineer

Brent Goligoski, Senior Engineer

Julie Ryan, Engineering Department Manager

Melonie Guttry, Executive Services Manager

Chris Stanley, Manager of Field Operations

Liz Kauffman, Director of Human Resources

Chris Skelly, Information Technology Manager

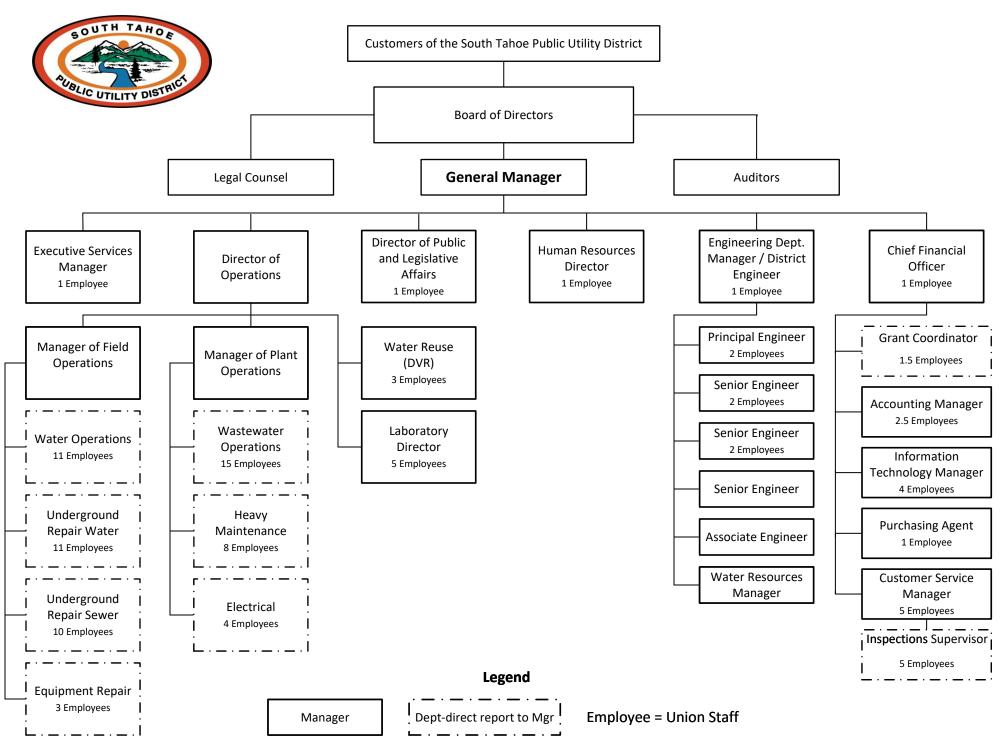
Mark Seelos, Water Resource Manager

Dan Arce, Laboratory Director

Aaron Buckman, Manager of Plant Operations

Shelly Thomsen, Director of Public and Legislative Affairs

Heidi Baugh, Purchasing Agent



DEPARTMENT/CREW DESCRIPTIONS

Sewer Operations 1012

The Operations Department is responsible for the 24/7 365 operation of the District's 7.7 million gallon per day Wastewater Treatment Plant, as well as the monitoring of sewer pump stations and potable water wells and tanks via the SCADA system. The Department is responsible for all after-hours customer service, emergency response including the dispatching of other District personnel, administration of the waste hauler and Special Discharge Permit systems, compliance with air emission and chemical handling regulations, and administration of energy conservation efforts.

Operation of the Wastewater Treatment Plant requires skilled personnel, licensed and California certified to protect public health and environment. The duties are multifaceted and require knowledge in many disciplines including microbiology, chemistry, hydraulics, industrial machinery operation, computer science, and public relations. The potential for wastewater or chemical spills, and their resulting public health and environmental impacts, make the level of responsibility required very high. Consistently accurate process control is essential to maintain compliance with water quality discharge requirements and to keep treatment costs low. The majority of an operator's time is spent monitoring, sampling, adjusting, documenting, or maintaining some facet of the treatment process.

The Operations Department strives to continually meet discharge requirements, maintain accurate records, operate efficiently, provide the safest possible working conditions, help each employee reach their highest potential, seek, and where practical apply new technologies, and to encourage employee development, communication, participation, and training.

Current Wastewater Treatment Plant Projects.

Secondary Clarifier #1 Rehabilitation Project Aeration Blower Systems Improvement Project Filters #3+4 Rehabilitation Project RAS Pump Station Rehabilitation Project

The Electrical/Instrumentation (E&I) Dept. is responsible for installation, programming, operation, and maintenance of the following District electrical and automation equipment in the treatment plant and 80+ field stations located in South Lake Tahoe, Meyers, Fallen Leaf Lake, and Diamond Valley:

Switchgear up to 14.4 KV

Motor & breaker protection relays

Electric Motors up to 1000 HP

Standalone & networked programmable logic controllers (PLC's)

Wonderware InTouch HMI software for plant and field automation

Wireless telemetry system (SCADA) that includes 80+ field station remote terminal units (RTU's)

and a central field interface unit (FIU)

Variable frequency drives (VFD's)

Reduced voltage starters (Soft Starts)

Process transmitters for flow, pressure, temperature, level, vibration, speed, pH, turbidity,

dissolved oxygen, explosive gas, and air flow

The E&I crew works closely with other departments on the design and improvement of new and existing District equipment and facilities.

The Electrical/Instrumentation Department goals for 2024/2025 are:

- 1. Continue to install, maintain, and troubleshoot District electrical, instrumentation, and SCADA equipment.
- 2. Continue using a computerized maintenance program for equipment repair and preventative maintenance.
- 3. Test and maintain District standby power generation systems.
- 4. Continue to program and replace older remote Supervisory Control and Data Acquisition (SCADA) equipment at water tanks, pump stations, and wells with the newest version of Motorola RTU.
- 5. Complete Phase 3 of the SCADA Communications Upgrade Project. This upgrade will complete the District's plan to improve the field SCADA communications by adding a second path over Ethernet to improve reliability. This project was derived from a radio communication path study that was conducted at the District field stations.
- 6. Continue to install new electrical equipment, controls, and instrumentation at stations that have equipment that is past its useful life. These improvements have been completed at Fallen Leaf Lake, Pope Beach 1&2, Beecher PS, Harvey Place Reservoir, Sky Run PS, and Boulder Mt Booster.
- 7. Assist engineering project managers, District department managers, and District department supervisors with design, construction, and commissioning of current and future District projects including the following: Tahoe Keys PS Electrical & Controls Improvements; Upper Truckee PS Electrical & Controls Improvements; Bijou PS Electrical & Controls Improvements; Al Tahoe & Bayview Wells Backup Power Electrical, Instrumentation, & Controls Improvements; Paloma Well & Keller Booster Backup Power Improvement Projects; Wastewater Treatment Plant Blower/Aeration Basin Electrical & Instrumentation Improvement Project; Wastewater Treatment Plant Return Activated Sludge Improvement Project; Bayview Wells medium voltage VFD 10-year service and control system upgrade; Stanford Camp electrical generator building construction; Wastewater Treatment Plant Emergency Pump Station Improvements.

Sewer

Heavy Maintenance

1016

The employees in Heavy Maintenance maintain, repair, and replace machinery in the treatment plant including many different types of pumps, conveyor systems, pipe fittings, plumbing, and plant building HVAC. They also assist in water line repair (pipe welding, crane operation), effluent force main repair and replacement, and plant construction projects. They also maintain all buildings and plant grounds, rebuild and maintain sludge de-watering systems (centrifuges and clarifiers), fabricate parts, and provide labor to Alpine County's Harvey Place Dam and Reservoir.

The goals of this department are:

- 1. Continue to maintain all machinery and mechanical systems to prevent failures at the Wastewater Treatment Plant.
- 2. Support treatment plant construction projects.
- 3. Landscape and maintain plant grounds.
- 4. Maintain export lines A, B, and C, and all air reliefs.
- 5. Utilize the computerized maintenance management system in support of the District's Asset Management Program.

1022

This department's function is to maintain the District's 336 miles of collection lines. This involves preventive maintenance such as regular cleaning and the discovery of inflow and infiltration (I&I). They also deal with stoppages caused by anything from grease to rocks, sticks, etc. They rebuild manholes, lower manholes, install new laterals, T.V. lines, and perform small mainline extensions. The budget is geared for maintenance, repair, and the elimination of I&I, roots, and grease in the collection system. Their 2024/2025 goals include:

- 1. Reviewing the industry's latest advances and meeting a Sanitary Sewer Management Plan (SSMP) that meets the criteria of the District's SSMP.
- 2. Continue repairs and maintenance in the raising of manholes and continue the cleaning of all collection lines.
- 3. Identify and resolve sources of I&I.
- 4. Identify and resolve areas of high grease and root intrusion in mainlines and clear overgrown easements.
- 5. Continue working with the City, County, and State to repair and replace manholes before street overlay projects begin.
- 6. Clearing of easements.
- 7. Training of staff to ensure that skill level is consistent throughout the department.
- 8. Collection system maintenance certification is required of staff.
- 9. Assist at Diamond Valley Ranch as needed or requested.
- 10. TV and identify lateral connections for new construction in conjunction with the inspection department.
- 11. Continue repairs and TV'ing of "C" Line.

Number of employees: 10

Water

Underground Repair

2024

Three or more crews comprise Underground Repair Water. These crews are responsible for repairing water leaks, installing new main lines, maintaining and repairing fire hydrants, installing and/or repairing valve boxes, installing blow offs on deadend lines to assist with the state required flushing and valve exercising programs, maintaining and repairing about 400 miles of water and service lines, and installing new services during the building season as time allows. Other duties include help in reviewing and setting up the following year's water projects, keeping track of asphalt patching, helping with erosion control projects during summer months, assisting contractors on water line projects, snow removal at the plant, pump stations in the area, and Diamond Valley Ranch (DVR), as well as assist with improvements at DVR.

The goals of the department are to continue to work with the fire departments, both City and County, on replacing, repairing, and installing fire lines and fire hydrants; raise or lower water boxes when a street overlay is being done, which creates a cost savings to the District by not having to hire a private contractor to perform this function; and to keep water lines in good repair. Continue working with contractors the District hires to help upgrade the water system. Continue with District and State required staff training to meet the California Department of Health Services certification requirements.

Sewer/Water Pumps 1026/2026

The pump crew is responsible for drinking water quality, production, storage, treatment, and delivery. It operates and maintains wells, booster pump stations, pressure reducing valves, storage tanks, advanced corrosion treatment system, and water treatment equipment. All employees are required to be certified by the California Department of Water Resources.

The pump crew also operates and maintains all sewage pump stations including Fallen Leaf Lake sewer system and Luther Pass Pump Station (LPPS). These sewer stations pump raw sewage to the treatment plant and LPPS pumps recycled water to Harvey Place Reservoir in Alpine County.

The major goal is to pump sewage to the wastewater treatment plant and to prevent sewage spills while doing so. The department continues to improve its preventive maintenance program to accomplish this objective. One or two pump stations are scheduled for modernization every year with new pumps, motors, control systems, and variable frequency drives.

During 2024/2025, the Sewer/Water Operations Departments (in conjunction with the Engineering Department) will apply itself to the below goals:

- 1. Pump sewage to the treatment plant and recycled water to Alpine County without spills.
- 2. Increase water supply by rehabilitating existing wells or drilling new wells.
- 3. Meet existing, new, or proposed drinking water regulations for Methyl Tertiary-Butyl Ether (MTBE), radon, arsenic, uranium, or other contaminates.
- 4. Improve the reliability of the existing drinking water system through repair, replacement, security, or maintenance. The 2002 Firm Source Capacity Plan and Ten-Year Capital Outlay Plan serve as guides to meet these goals.
- 5. Install fencing or cameras for facilities security.
- 6. Develop and implement a distribution system operations plan with the Underground Repair Water crew.
- 7. Continue to utilize a Sewer System Management Plan with the Underground Repair Sewer crew consistent with the industry's highest standards.
- 8. Increase the department's use of the computerized maintenance management system and use of asset management principles in the department.
- 9. Continue the flushing program consisting of flushing 150 dead-ends at least yearly per the California Department of Water Resources.

Sewer/Water

Equipment Repair

1028/2028

This department maintains 100+ pieces of equipment. This includes cars, pick-up trucks, and dump trucks, as well as backhoes, loaders, snow removal equipment, four mobile and 43 stationary standby generators at the District and Alpine County facilities. A computer program on preventive maintenance has been in use 16 years to assist this department.

The goal of this crew is to keep all trucks, cars, and various heavy equipment in safe running and working condition. They also advise the District when it is more cost effective to replace vehicles or equipment. This equipment ranges in age from 1984 through 2016.

This department performs engineering functions for the District including planning, design, construction, system assessment, asset management, modeling, permitting, consultant management, project management, and construction management of new facilities. The department also performs assessment and improvement of existing facilities, processes, and structures. The goals and objectives of this department are:

- 1. Complete the Water Meter Installation Phase 5a project.
- 2. Design and begin construction of the Water Meter Installation Phase 5b project.
- 3. Complete construction of the Treatment Plant Generator project.
- 4. Complete construction of the Diamond Valley Ranch Irrigation and C-Hydro project.
- 5. Complete construction of the Heavenly Tank Rehabilitation
- 6. Complete construction of private services associated with the Ponderosa and Marlette Waterline projects.
- 7. Ongoing adaptive management of the Upper Truckee Marsh Sewer Facilities project.
- 8. Complete sewer system upgrades at Fallen Leaf Lake.
- 9. Complete design and begin construction for Keller Tank Replacement.
- 10. Implement Sustainable Groundwater Master Plan as the Groundwater Management Agency.
- 11. Continue coordination, design, and system modifications for Caltrans Highway 50 projects.
- 12. Coordinate with City and County on erosion control, paving, and other infrastructure projects.
- 13. Continue updates to the comprehensive waterline replacement plan.
- 14. Continue updates to the comprehensive sewer line assessment and replacement plan.
- 15. Complete South Y Plume Remediation Alternatives project.
- 16. Begin construction of Rocky II Waterline project.
- 17. Complete design of Tahoe Keys and Upper Truckee Pump Station improvements.
- 18. Complete design and begin construction of Apache Avenue Sewer Replacement Project.
- 19. Complete design and begin construction of Tahoe Keys & Upper Truckee Force Main Bypass Project.
- 20. Complete design and begin construction of Luther Pass Tanks and Site Improvements Project.
- 21. Continue design of Rocky I, Bowers, Bijou, and Black Bart waterline projects.
- 22. Continue design of Price Road and Susquehana PRV Replacement Projects.
- 23. Complete construction of Rocky Point PRV Replacement Project.
- 24. Complete design and begin construction of Phase I Field Communication Improvements Project.
- 25. Complete design and begin installation of miscellaneous instrumentation and ancillary improvements including water tanks backup power and Luther Pass pump efficiency monitoring.
- 26. Begin design of Sewer Replacement Priority I Project.

16

- 27. Continue to assess condition of District assets with a focus on underground piping (water, sewer, treatment plant), Plant electrical, and plant structures.
- 28. Complete design and begin construction of Secondary Clarifier Rehabilitation.

The Laboratory at The South Tahoe Public Utility District (STPUD) is responsible for ensuring that all the drinking water delivered by STPUD's distribution system is safe and meets all legal requirements. Over one hundred drinking water samples are collected monthly and analyzed. These include private residences, drinking water wells, drinking water storage tanks and dedicated sampling points. Samples are collected as part of established sampling plans and as a follow-up to repaired infrastructure, new construction, and customer complaints.

The laboratory provides support to the Water Resources Manager to ensure safe and sustainable future water supplies. This includes continuous monitoring of past problems such as MTBE contamination as well as future challenges such as PFAS contamination.

The Laboratory is responsible for ensuring that all the wastewater collected by the STPUD collections system is treated adequately, ensuring that recycled water released into the environment meets all legal requirements. The final treated effluent is tested daily. The laboratory provides the Operations department with daily process control data to assure proper treatment.

The Laboratory is responsible for ensuring that none of STPUD's recycled water land applications pollute the groundwater in Alpine County. The laboratory collects samples from the Carson River, irrigation ditches, private homes, soils, reservoirs such as HPR and ICR, and a network of 25 monitoring wells in the Diamond Valley Area.

The Laboratory is responsible for providing water testing for smaller local utilities so that they may ensure the quality of their drinking water and wastewater treatment. A fee is charged for these services.

The Laboratory staff is made up of 5 full-time employees and 2 part time employees. Each of them is responsible for maintaining laboratory certification which includes continuous training as well as for keeping up with changing regulations and increased use of technology.

Sewer Water Reuse 1034

The District's Water Reuse Department manages the recycled water that the District is required to export out of the Tahoe Basin to its facilities in Alpine County. The department oversees the operational safety of the District's recycled water storage reservoir, as well as the conveyance system used to distribute the recycled water to end users for agricultural irrigation purposes. The department also manages an extensive fresh water distribution associated with Alpine County's Indian Creek Reservoir and the District's Diamond Valley Ranch.

Sewer/Water Administration 1040/2040

Under the guidance of the General Manager, this department is responsible for the efficient administration of all of the affairs of the District, as provided by all applicable Ordinances, Resolutions, or regulations of the District. The General Manager provides leadership and works with staff to make recommendations and implement the policies, decisions, vision, and mission as directed by the Board of Directors. The areas of responsibility under the General Manager's domain include: the operation and management of the District, including the supervision and control of all the District's property; administrative activities; personnel; public information; business and operations, subject to the budgetary guidelines and directives of the Board of Directors. The Administrative staff plans, directs, organizes, coordinates, and provides high quality, effective support to the Board of Directors, the General Manager, and department managers.

Major goals for 2024/25 for this department are:

- 1. Continue to provide support for the Board of Directors through frequent communication and data-driven recommendations.
- 2. Expand community partnerships to identify opportunities for collaboration and efficiencies.
- 3. Collaborate with local water and fire entities to identify deficiencies in fire flow, recommend improvements for fire security and improve communication.
- 4. Continue to develop/incorporate the Strategic Planning Process into the annual budget process.
- 5. Continue implementing the District Staff Development Program and provide leadership training opportunities where applicable.
- 6. Adjust budget and expenditures as needed in response to economic situations or special circumstances.
- 7. Provide leadership, set goals and objectives, and motivate staff to contribute effectively and efficiently while ensuring a customer-service oriented work environment that supports achieving the District's vision, mission, and goals.

Sewer/Water Human Resources 1044/2044

The Human Resources department is responsible for all aspects of the District's Human Resources, Safety, and Risk Management programs, including administration of labor relations contracts, assistance with collective bargaining, policy development, and oversight of the District's recruitment, training, performance evaluation, discipline, and employee benefits programs. The Human Resources Director also serves as the District's Safety Officer, responsible for implementing, directing, overseeing, and maintaining the District's Injury and Illness Prevention Safety Program and other required safety programs. This department also reviews the District's liability, property, workers' compensation, and employee benefits programs and recommends appropriate insurance according to the District's needs.

The goals and objectives of this department are:

- 1. Recruit and retain outstanding employees.
- 2. Provide guidance to all departments to achieve a fair and consistent application of District employment policies.
- 3. Administer benefits programs in the most cost-efficient manner.
- 4. Comply with all federal and state regulations for public employers, including implementation and training of all required policies.
- 5. Provide a safe workplace for employees and strive for a workers' compensation "Ex-mod" rate of 1.0 or lower.
- 6. Obtain cost-effective liability, property, and other ancillary insurance policies which best meet the District's needs.

Sewer/Water Finance 1050/2050

Finance is responsible for financial planning, purchasing, warehouse operations, surplus property disposal, grant administration, general accounting functions including accounts payable, payroll, financial reporting, and repayment of loan obligations.

The goals and objectives of this department include:

- 1. Providing financial accountability to the public through accurate financial reporting, budget development and monitoring.
- 2. Planning for the financial needs of the District by preparing 10-year forecasts to include revenue, operational expenses and capital outlay projects. This enables the District to provide its customers with stable sewer and water service rates.
- 3. Promoting financial stewardship throughout the District.
- 4. Assisting employees in purchasing quality materials and services at cost-effective prices while assuring that all applicable government regulations are met and utilizing best purchasing practices.
- 5. Maintaining a warehouse with the goals of maximizing responsiveness to customers, increasing employee productivity, and reducing costs by purchasing in bulk.
- 6. Maximizing available grant funds to help offset capital project costs and operational expenses. Important to this end is identifying potential grants, preparing quality grant applications, submitting required documentation, following all grant regulations, and maintaining timely and accurate grant records.

Number of employees: 10 (This Department also includes Grants, Accounting and Purchasing.)

The Information Technology (IT) Department serves as a vital solution provider and value add to the District, offering expert, prompt, and courteous technology support. Our services include secure local and wide area network and communication systems, end-user training, consulting, and project management, all designed to enhance staff efficiency and streamline District operations through effective data utilization. To ensure our services remain top-notch, we stay abreast of emerging technologies and best practices by engaging in continuous education and networking with industry professionals. Over the past year, the IT Department has achieved significant milestones by upgrading the District's technology infrastructure to enhance resilience against physical threats, deploying multiple enterprise-wide software solutions to improve end-user access to software and data, and implementing various cybersecurity projects to safeguard the District's digital assets. Our efforts were recognized with the Municipal Information Systems Association of California Excellence in Technology Practices award for 2023/2024. Additionally, we are advancing our initiative to digitize historically paper-driven processes, which accelerates data collection, analysis, and decision-making across the District. The IT Department remains committed to delivering innovative solutions that drive efficiency, security, and excellence throughout the District.

The goals for the 2024/2025 budget year are:

- 1. Continue data integration projects to enrich and contextualize data from different sources.
- 2. Continue to expand the scope and visibility into network traffic using network security monitoring tools.
- 3. Implement a Computer Maintenance and Management System (CMMS) with enhanced data integrations to meet all District stakeholders' priorities.
- 4. Continue to digitize paper driven workflows.
- 5. Provide targeted technology training to all staff to drive user adoption of technology tools.
- 6. Continue to follow the IT Strategic Plan recommendations.
- 7. Continue the District's technology refresh schedule.
- 8. Continue to improve physical security at District facilities.
- 9. Develop a community wide Broadband Master Plan in collaboration with other local government partners.
- 10. Continue to develop partnerships and relationships with IT Professionals in the lake Tahoe Basin
- 11. Partnering with the City of South Lake Tahoe, deploy a unified voice radio system.

Customer Service is a department title and it's also what we do! Greeting our customers and District guests at the front desk, in the field, and over the telephone makes our group the vital "front line." Our primary responsibility is generating the District's annual sewer revenue of \$15 million and \$13.2 million in water revenue through accurate and equitable monthly billings to more than 18,000 customers. We collect and process all payments. All new customers, whether a modest home builder or giant hotel complex, bring their plans to Customer Service for review and approval, and the final inspection is then performed in the field.

The fair and consistent application of District rules and regulations is a full-time commitment of the Customer Service staff. The protection of the collection system through pretreatment, grease management, and careful inspection of existing and new facilities, extends to protect the unique Lake Tahoe environment.

The Customer Service Team communicates information to water customers every day concerning water quality, water conservation, water rates, water meters, and protection of our precious groundwater resources at Lake Tahoe. Our department reads the meters and generates and collects the monthly water bills for more than 14,000 water customers. The inspection of all new water service installations and monitoring of use is part of this department's responsibility.

Vigorous protection of the community's water supply from contamination through cross connections is our highest priority. The District Inspectors conduct an aggressive Backflow Protection Program to ensure our water supply is protected.

Each time a developer, contractor, excavator, or homeowner reports to the central USA Alert that there will be digging in the ground, a special report is distributed and a District Inspector is dispatched to mark the water and sewer lines in the area in order to protect our lines from damage.

Number of employees: 11 (This Department includes Inspections.)

The Public Affairs and Water Conservation Department is responsible for overseeing the development, management, and implementation of programs that communicate, promote, and market the District, as well as managing the District's multifaceted water conservation program. This department is responsible for the oversight and collaboration of public affairs, community education and outreach, media relations, and represents the District at meetings and events. It also manages the water conservation program, offering a wide array of rebates and services to increase water savings in South Lake Tahoe.

Major goals in 2024/2025 for this department are:

- 1. Develop a strategic communication plan to identify and prioritize key messages, update outreach material for consistency, and develop metrics to evaluate success at reaching customers.
- 2. Utilize traditional media to inform customers and expand to include social media and targeted messaging using WaterSmart.
- 3. Identify opportunities to improve internal communication to improve efficiencies.
- 4. Build community partnerships and attend/present at community events.
- 5. Work with South Tahoe Environmental Education Coalition to host annual hands-on, place-based environmental education programs.
- 6. Implement water conservation rebates, services, and mandatory watering days to increase water efficiency throughout the District's service area.
- 7. Implement a data driven approach to expand the water conservation program and increase water savings.
- 8. Create a demonstration garden at the District with supplemental educational materials.
- 9. Continually anticipate and meet state mandates pertaining to water use, conservation, and internal loss.

Number of Employees: 2

Sewer/Water Non-Crew 1080/2080

The non-crew department could be called the "overhead" division.

This department is charged with expenses that are not controlled by any one supervisor, manager, or administrator. Some examples of expenses accounted for in this department are utilities, insurance, and depreciation.

Number of employees: No employees are assigned to this department, as it is administered by the Finance Division.

COMBINED FUNDS FISCAL YEAR 2024/25 BUDGET SUMMARY

	2024/	25 FORECAST	2024/2	25 FORECAST
	ENTE	RPRISE FUND	CAF	PITAL FUND
BEGINNING CASH BALANCES REVENUES BORROWINGS AVAILABLE FUNDS	\$	6,929,407 53,086,775 0 60,016,182	\$	20,258,398 2,928,593 22,088,923 45,275,914
SALARIES BENEFITS OPERATIONS AND MAINTENANCE CAPITAL OUTLAY DEBT SERVICE PAYMENTS TOTAL CASH OUTLAYS	\$	13,837,021 7,213,180 14,277,396 0 2,480,000 37,807,597	\$	2,637,924 1,008,914 1,765,353 27,808,614 4,509,000 37,729,806
BALANCE BEFORE TRANSFERS AVAILABLE TO TRANSFER TO CAPITAL FUND TRANSFER TO RESERVE FUNDS ACCRUAL TO CASH ADJUSTMENT OPERATING AND CAPITAL RESERVES	\$	22,208,585 -14,262,838 0 9,051 7,954,798	\$	7,546,108 14,262,838 -9,722,999 0 12,085,947
RATE STABILIZATION RESERVE	\$	-	\$	4,322,032
DEBT RESERVE	\$	-	\$	5,400,967
TOTAL RESERVE(CASH) BALANCES 6/30/25	\$	7,954,798	\$	21,808,946







TABLE OF CONTENTS

SEWER BUDGET

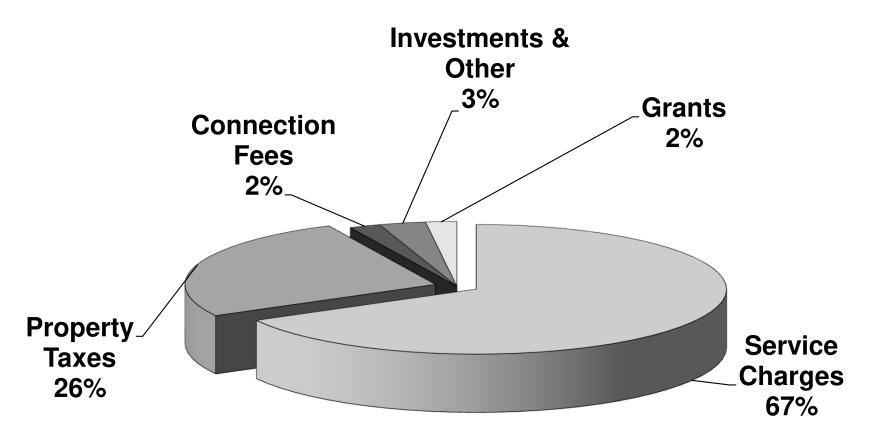
Budget Summary	30
Funding Sources Chart	31
Revenue Budget Detail	32
Local Monthly Rates Chart	33
Ten-Year Rate History	34
Expense Allocation Chart	35
Operations and Maintenance Summary	36
Salaries and Benefits Summary	37
Engineering Department Expenses	38
Engineering Department Salaries and Benefits	39
Capital Projects Chart	40
Capital Outlay Summary	41
Expense Detail by Crew	43



SEWER FUND FISCAL YEAR 2024/25 BUDGET SUMMARY

	2024/	25 FORECAST	2024/2	25 FORECAST
	ENTE	RPRISE FUND	CAF	PITAL FUND
BEGINNING CASH BALANCES REVENUES BORROWINGS AVAILABLE FUNDS	\$	4,252,405 29,678,175 0 33,930,580	\$	13,399,969 1,126,353 13,834,558 28,360,879
SALARIES BENEFITS OPERATIONS AND MAINTENANCE CAPITAL OUTLAY DEBT SERVICE PAYMENTS TOTAL CASH OUTLAYS	\$	8,463,730 4,492,178 7,407,607 0 1,466,000 21,829,515	\$	1,318,914 516,950 1,112,383 16,915,014 2,860,000 22,723,262
BALANCE BEFORE TRANSFERS AVAILABLE TO TRANSFER TO CAPITAL FUND TRANSFER TO RESERVE FUNDS OPERATING AND CAPITAL RESERVES	\$	12,101,065 -7,494,771 0 4,606,294	\$	5,637,618 7,494,771 -7,227,749 5,904,639
RATE STABILIZATION RESERVE	\$	-	\$	4,000,000
DEBT RESERVE	\$	-	\$	3,227,749
TOTAL RESERVE(CASH) BALANCES 6/30/25	\$	4,606,294	\$	13,132,388

SEWER ENTERPRISE FUND 2024/25 Funding Sources

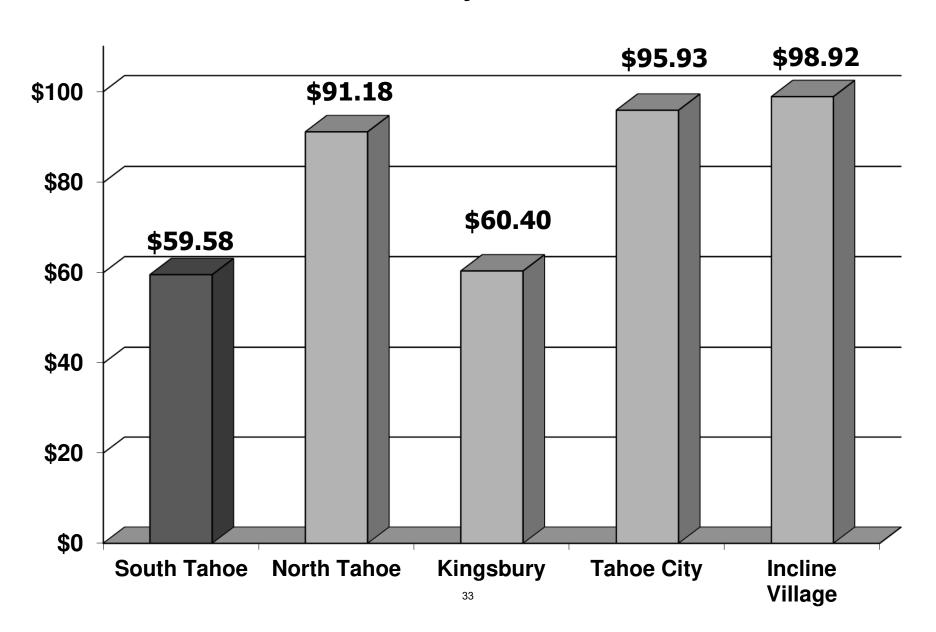




Adopted Budget - Revenue Budget Year 2025

Account	Account Deceription		2020 Actual	2021 Actual	2022 Actual	2023 Actual	2024 Adopted	2024 Actual	2024 Estimated	2025 Adopted
Account 10	- Sewer Fund		Amount	Amount	Amount	Amount	Budget	Amount	Amount	2025 Adopted
	tment 80 - Non Crew									
3101	Service Charge Revenue		15,191,266.52	14,846,515.24	15,242,368.87	16,687,027.74	18,065,600.00	13,583,658.68	18,065,600.00	20,786,439.00
3104	Plant Dumping Fees		16,350.54	16,425.73	60,301.15	25,526.97	16,500.00	22,256.34	16,500.00	20,000.00
3105	Repairs		.00	10,748.92	3,246.38	(18,122.74)	.00	5,833.52	6,000.00	.00
3107	Returned Check Charges		2,700.00	1,250.00	2,050.00	2,625.00	1,250.00	2,650.00	2,800.00	2,000.00
3301	Sewer Permit Fee		24,300.00	20,400.00	18,550.00	19,350.00	20,000.00	10,200.00	20,000.00	20,000.00
3401	Capacity Charge		1,317,338.00	1,018,395.00	1,071,631.73	703,521.74	804,227.00	330,076.03	804,227.00	569,853.00
3501	Secured Taxes		8,819,908.82	8,853,757.95	8,635,959.37	8,533,755.42	7,553,100.00	7,834,837.83	7,553,100.00	7,792,626.00
3502	Unsecured Taxes		159,046.89	170,444.42	168,301.80	201,476.68	200,000.00	226,456.26	225,765.00	206,360.00
3504	Sale of Surplus Assets		28,167.50	.00	.00	4,845.00	.00	.00	.00	.00
3509	Realized Gain - Loss on Invest	tments	167,794.01	184,290.72	(78,477.07)	(489,744.88)	.00	.00	.00	.00
3510	Interest Income		607,219.21	352,378.34	285,178.50	535,264.29	305,000.00	26,611.41	305,000.00	264,000.00
3511	Fair Market Value Unrealized (Gain/Loss	285,663.79	(409,186.56)	(1,064,415.17)	313,076.56	.00	627,608.00	650,000.00	.00
3514	Rents and Leases		146,457.68	291,102.71	36,104.15	38,637.90	27,000.00	28,470.01	27,000.00	30,000.00
	Budget Transactions									
	Level	Transaction					Number of Units	Cost Per Unit	Total Amount	
	Proposed	AT&T Cell Tower Lease	2				12.0000	800.00	9,600.00	
	Proposed	Verizon Cell Tower Lea	se				12.0000	1,700.00	20,400.00	
								Proposed Totals	\$30,000.00	
3516	Federal Aid		9,418.92	132,258.33	761,934.53	1,128,702.39	1,029,000.00	(501,414.66)	1,029,000.00	434,000.00
3518	State Aid		171,489.25	.00	108,785.22	389,436.60	.00	(265,266.43)	300,000.00	122,500.00
3519	State Homeowner Exemption		74,663.09	73,898.57	74,157.94	73,591.23	75,000.00	36,819.86	75,000.00	77,385.00
3523	Interest/Penalty Charges		84,356.55	48,334.04	178,442.65	248,021.32	183,500.00	213,162.67	220,000.00	200,000.00
3530	Water Admin/Permit Fee		.00	300.00	.00	.00	.00	.00	.00	.00
3540	Other Miscellaneous Income		4,638.66	6,510.79	15,517.97	28,406.57	5,000.00	11,735.98	5,000.00	18,255.00
3542	Diamond Valley Ranch Revenu	ue	16,067.60	55,169.35	337,697.66	123,563.07	300,000.00	333,955.64	335,000.00	317,000.00
	Budget Transactions									
	Level	Transaction					Number of Units	Cost Per Unit	Total Amount	
	Proposed	24/25 Cattle Grazing Pe	ermit				1.0000	192,000.00	192,000.00	
	Proposed	DVR Hay Sales					1.0000	125,000.00	125,000.00	
								Proposed Totals	\$317,000.00	
3620	Local Aid		.00	23,052.32	.00	.00	.00	.00	.00	.00
3701	Street Light Revenues		13,519.98	.00	(10.00)	.00	.00	(12.80)	.00	.00
3999	Low Income Discount - Contra	a Revenue	.00	(12,286.09)	(49,956.02)	(57,155.91)	(48,600.00)	(50,827.16)	(52,000.00)	(55,890.00)
	Department	80 - Non Crew Totals	\$27,140,367.01	\$25,683,759.78	\$25,807,369.66	\$28,491,804.95	\$28,536,577.00	\$22,476,811.18	\$29,587,992.00	\$30,804,528.00
	Fund 10) - Sewer Fund Totals	\$27,140,367.01	\$25,683,759.78	\$25,807,369.66	\$28,491,804.95	\$28,536,577.00	\$22,476,811.18	\$29,587,992.00	\$30,804,528.00

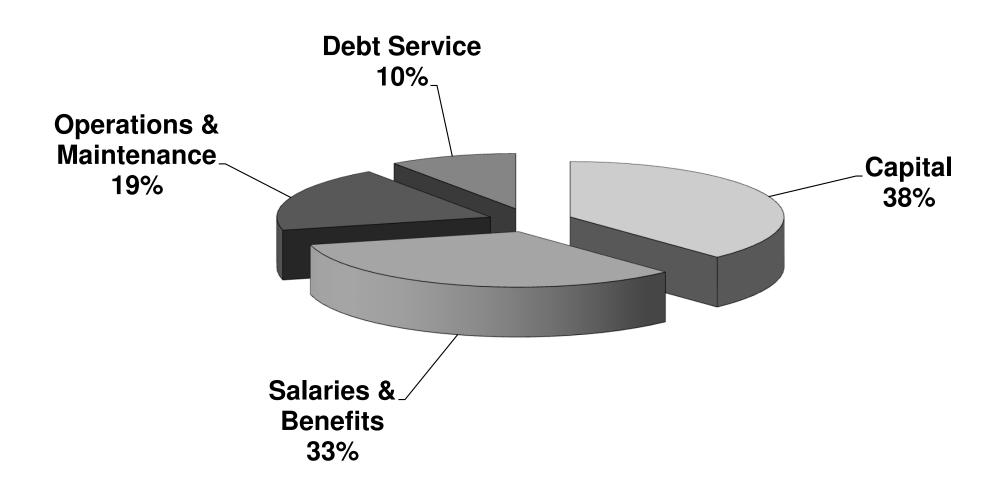
SEWER ENTERPRISE FUND 2024/25 Local Monthly Sewer Rates As of July 1, 2024



MOST RECENT TEN-YEAR BOARD ADOPTED SEWER RATE HISTORY

	2015	2016	2017	2018	2019	2020	2021	2022	2023	2024	Avg.
Sewer	6.0%	6.0%	6.0%	6.0%	6.0%	5.0%	0%	0%	8%	9.5%	5.25%
CPI (May to May)	0.8%	0.4%	2.0%	3.0%	2.8%	0.5%	5.4%	8.4%	4.4%	3.1%	3.08%
Typical Monthly Sewer Bill	33.34	35.34	37.46	39.71	42.09	44.46	44.46	44.46	48.03	51.87	

SEWER ENTERPRISE FUND 2024/25 Expense Allocation



SUMMARY OF OPERATIONS AND MAINTENANCE

2024/25 SEWER BUDGET

Adopted

		PLANT OPS	OPS	ELECTRIC	HEAVY MAINT	DISTRICT OPS	FIELD OPS (J/R SEWER	PUMPS	EQUIP REPAIR	LAB	WATER REUSE	ADMIN	BOARD OF DIRECTORS		PUB AFFRS/ WTR CONS	FINANCE	ACCOUNTING PL	JRCHASING		CUSTOMER SERVICE	INSPECTIONS	NON-CREW 2	24/25 BUDGET	23/24 BUDGET	INCREASE (DECREASE)
44XX	PROFESSIONAL SERVICES	125	0	100	0	500	250	5,025	0	0	0	16,525	2,500	25,250	30,875	53,525	53,550	40,115	450	32,000	6,250	0	0	267,040	301,645	(34,605)
45XX	INSURANCE	0	0	0	0	0	0	2,500	0	0	0	0	0	0	0	0	0	0	0	0	1,500	0	425,000	429,000	352,000	77,000
46XX	PETROLEUM PRODUCTS	0	2,000	2,500	9,000	500	500	38,000	14,550	6,500	2,000	26,200	1,100	0	0	0	0	0	400	0	0	4,300	0	107,550	106,675	875
47XX	OPERATING SUPPLIES	0	521,382	0	0	0	0	0	12,000	0	33,000	7,000	0	0	0	0	0	0	0	0	0	0	0	573,382	471,547	101,835
48XX	OFFICE EXPENSES	625	2,000	875	600	500	500	1,500	700	1,000	3,250	800	1,500	500	1,300	1,250	1,975	1,650	1,700	70,450	49,550	250	500	142,975	159,025	(16,050)
49XX	PRINTING AND PUBLICATIONS	0	0	0	0	0	0	0	0	0	0	0	100	0	7,625	500	1,000	0	100	0	26,000	0	0	35,325	35,825	(500)
50XX	RENTS AND LEASES	0	0	0	0	0	0	0	0	0	0	20,000	0	0	0	0	0	0	0	0	2,124	0	192,000	214,124	214,190	(66)
60XX	REPAIRS AND MAINTENANCE	100	33,850	92,400	106,875	1,500	100	338,600	119,850	77,000	10,750	70,651	1,600	0	44,150	100	1,975	100	36,240	330,155	120,400	6,950	3,000	1,396,346	1,292,084	104,262
61XX	RESEARCH/MONITORING	0	0	0	0	0	0	0	0	0	30,000	0	0	0	0	0	0	0	0	0	0	0	0	30,000	30,000	0
62XX	TRAVEL/EDUC/MEMBRSHPS	6.450	19.280	2.150	16.275	200	421	15.765	7.425	1.250	8.010	4.377	2.504	26,600	18,600	6.575	2.485	5.225	1.810	17.050	5.390	1.700	0	169.542	152.559	16.983
63XX	UTILITIES	0	400	500	0	0	0	4,150	5,000	0	0	14,100	0	0	0	0	0	0	0	650	130	2,000	2,789,400	2,816,330	2,785,530	30,800
65XX	MISC EXPENSES	200	500	200	150	0	100	400	325	200	100	500	750	250	50	100	200	200	50	250	250	50	100	4,925	5,425	(500)
66XX	OTHER OPERATING EXP	222,700	246,000	3,300	15,000	1,000	102,300	5,000	0	0	2,590	152,000	4,650	8,500	1,825	31,250		0	0	0	5,000	0	776,650	1,577,765	1,477,550	100,215
67XX	NON OPERATING EXP	0		0	0	0	0	0	0	0	0	0	0	0	0	0	0	29,175	0	0	0	0	82,505	111,680	113,305	(1,625)
	24/25 BUDGET	230,200	825.412	102.025	147.900	4.200	104.171	410.940	159,850	85.950	89,700	312,153	14.704	61,100	104,425	93.300	61,185	76.465	40.750	450,555	216,594	15.250	4.269.155	7,875,984	7,497,360	378.624
	23/24 ADOPTED BUDGET	224.875	720.277	77.027	132.325	1,200		420.815	152.400	75.975	93.160	315.628	69.055	53.050	106.400	44.450	90.585	65.570	35.775	418.218	194.745	13.050	4.093.705	7,070,004	7 497 360	070,024
	INCREASE/(DECREASE)	5.325	105.135	24.998	15.575	4.200	3.896	(9,875)	7,450	9,975	(3,460)	(3,475)	(54,351)	8,050	(1,975)	48,850	(29,400)	10,895	4,975	32,337	21,849	2,200	175,450	378.624	7,437,300	
	-						.,																	570,024		
	% CHANGE	2.37%	14.60%	32.45%	11.77%	100.00%	3.89%	-2.35%	4.89%	13.13%	-3.71%	-1.10%	-78.71%	15.17%	-1.86%	109.90%	-32.46%	16.62%	13.91%	7.73%	11.22%	16.86%	4.29%			

SUMMARY OF SALARIES AND BENEFITS

2024/25 SEWER BUDGET

Adopted

	PLANT OPS	OPS	ELECTRIC	HEAVY MAINT	DISTRICT OPS	FIELD OPS	U/R SEWER F	PUMP CREW E	QUIP REPAIR	LAB	WATER REUSE	ADMIN	BOARD OF DIRECTORS	HUMAN RESOURCES	PUBLIC INFO/WATER CONS	FINANCE	ACCOUNTING	PURCHASING	INFO TECH	CUSTOMER SERVICE	INSPECTIONS	24/25 BUDGET	23/24 BUDGET	INCREASE (DECREASE)
REGULAR WAGES	169,446	1,918,158	239,540	713,213	101,597	96,745	875,450	514,848	169,533	278,558	266,261	258,530	12,000	145,272	81,713	252,611	206,642	118,613	321,206	274,649	198,437	7,213,022	6,990,192	222,830
NEW POSITIONS																						0	0	0
SUB-TOTAL	169,446	1,918,158	239,540	713,213	101,597	96,745	875,450	514,848	169,533	278,558	266,261	258,530	12,000	145,272	81,713	252,611	206,642	118,613	321,206	274,649	198,437	7,213,022	6,990,192	222,830
COST OF LIVING ADJ	0	0	0	0	0	0	0	0	0	0	0	0	0	0	0	0	0	0	0	0	0	0	0	
TOTAL REGULAR	169,446	1,918,158	239,540	713,213	101,597	96,745	875,450	514,848	169,533	278,558	266,261	258,530	12,000	145,272	81,713	252,611	206,642	118,613	321,206	274,649	198,437	7,213,022	6,990,192	222,830
OVERTIME	0	80,000	7,500	10,000	0	0	25,000	25,000	4,500	10,000	15,000	0	0	450	0	2,500	5,000	343	5,000	2,500	500	193,293	194,650	(1,357)
COST OF LIVING ADJ	0	0	0	0	0	0	0	0	0	0	0	0	0	0	0	0	0	0	0	0	0	0	0	
TOTAL OVERTIME	0	80,000	7,500	10,000	0	0	25,000	25,000	4,500	10,000	15,000	0	0	450	0	2,500	5,000	343	5,000	2,500	500	193,293	194,650	(1,357)
DOUBLE TIME	0	46,000	2,500	3,000	0	0	2,000	5,500	250	2,750	1,000	0	0	0	0	0	0	0	250	0	0	63,250	61,950	1,300
COST OF LIVING ADJ	0	0	0	0	0	0	0	0	0	0	0	0	0	0	0	0	0	0	0	0	0	0	0	
TOTAL DOUBLE TIME	0	46,000	2,500	3,000	0	0	2,000	5,500	250	2,750	1,000	0	0	0	0	0	0	0	250	0	0	63,250	61,950	1,300
PART TIME/SEASONAL	0	0	0	18,000	0	0	54,000	20,000	9,000	64,250	18,000	0	0	0	0	0	10,000	0	0	0	0	193,250	156,200	37,050
PART TIME (NEW)	0	0	0	0	0	0	0	0	0	0	0	0	0	0	0	0	0	0	0	0	0	0	0	0
SEASONAL (NEW)	0	0	0	0	0	0	0	0	0	0	0	0	0	0	0	0	0	0	0	0	0	0	0	0
PART TIME OVERTIME	0	0	0	0	0	0	300	0	0	350	0	0	0	0	0	0	0	0	0	0	0	650	1,500	(850)
DOUBLE TIME	0	0	0	0	0	0	0	0	0	100	0	0	0	0	0	0	0	0	0	0	0	100	100	0_
GRAND TOTAL SALARIES	169,446	2,044,158	249,540	744,213	101,597	96,745	956,750	565,348	183,283	356,008	300,261	258,530	12,000	145,722	81,713	255,111	221,642	118,956	326,456	277,149	198,937	7,663,565	7,404,592	258,973
24/25 BUDGETED BENEFITS	96,769	1,123,465	133,066	420,728	53,648	48,012	491,871	307,839	97,745	143,014	124,882	111,251	76,344	75,536	58,198	108,806	108,249	72,544	159,881	134,717	111,857	4,058,422	3,928,814	129,608
TOTAL SALARIES AND BENEFITS	266,215	3,167,623	382,606	1,164,941	155,245	144,757	1,448,621	873,187	281,028	499,022	425,143	369,781	88,344	221,258	139,911	363,917	329,891	191,500	486,337	411,866	310,794	11,721,987	11,333,406	388,581
23/24 BUDGETED	243,481	3,111,565	367,670	1,108,574	0	141,681	1,445,258	943,070	267,676	425,516	388,334	355,948	80,498	211,449	193,156	350,825	335,155	186,046	470,475	377,446	329,583		11,333,406	=
INCREASE/(DECREASE)	22,734	56,058	14,936	56,367	155,245	3,076	3,363	(69,883)	13,352	73,506	36,809	13,833	7,846	9,809	(53,245)	13,092	(5,264)	5,454	15,862	34,420	(18,789)	388,581		

2024/25 SEWER CAPITAL OUTLAY

Adopted

DETAIL OF ENGINEERING OPERATING EXPENSES

		24/25 BUDGET	23/24 BUDGET	INCREASE (DECREASE)
44XX	PROFESSIONAL SERVICES**	820,500	1,275,525	(455,025)
46XX	PETROLEUM PRODUCTS	5,300	5,300	0
48XX	OFFICE EXPENSES	6,325	6,325	0
49XX	PRINTING AND PUBLICATIONS	125	125	0
60XX	REPAIRS AND MAINTENANCE	115,940	113,000	2,940
62XX	TRAVEL/MEETINGS/ED	25,000	25,000	0
63XX	UTILITIES	2,500	2,500	0
65XX	MISCELLANEOUS EXPENSES	625	625	0
66XX	OTHER OPERATING EXP	3,375	3,375	0
	TOTAL EXPENSES	979,690	1,431,775	(452,085)

^{**}Includes one-time expenditures and transfers from capital outlay budget

2024/25 SEWER CAPITAL OUTLAY

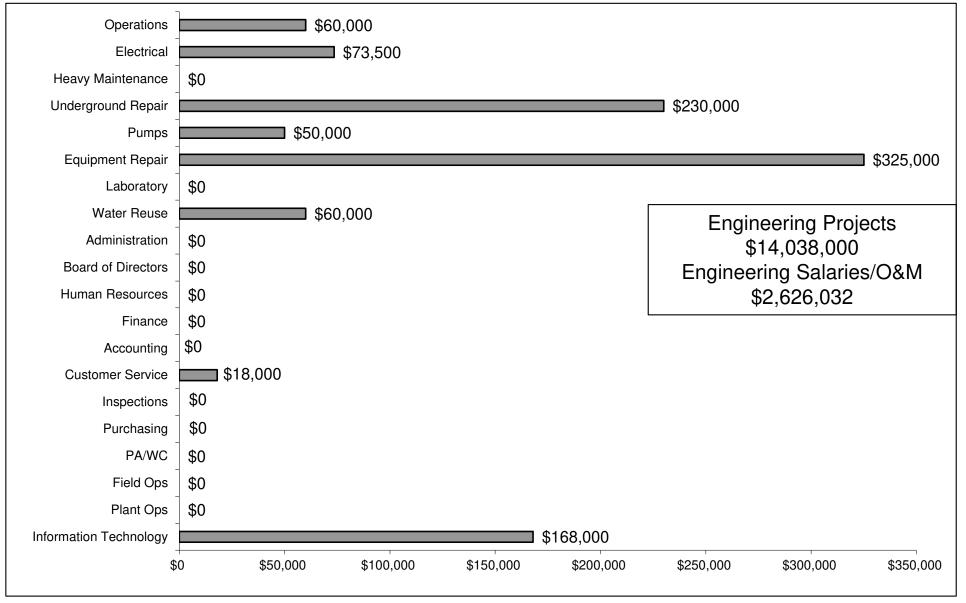
Adopted

DETAIL OF ENGINEERING SALARIES AND BENEFITS

	24/25 BUDGET	23/24 PY BUDGET	INCREASE (DECREASE)
REGULAR WAGES	1,093,101	1,117,378	(24,277)
NEW POSITIONS		0	0
SUB-TOTAL	1,093,101	1,117,378	(24,277)
COST OF LIVING ADJ	0	0	
TOTAL REGULAR	1,093,101	1,117,378	(24,277)
OVERTIME	70,000	37,500	32,500
COST OF LIVING ADJ	0	0	
TOTAL OVERTIME	70,000	37,500	32,500
DOUBLE TIME	500	500	0
COST OF LIVING ADJ	0	0	
TOTAL DOUBLE TIME	500	500	0
PART TIME	35,000	12,500	22,500
PART TIME OVERTIME	500	0	500
SUB-TOTAL	35,500	12,500	23,000
GRAND TOTAL SAL	ARIES 1,199,101	1,167,878	31,223
BEN	NEFITS 447,241	466,350	(19,109)
TOTAL SAL AND BEN		1,634,228	12,114

SEWER ENTERPRISE FUND CAPITAL PROJECTS

All Other Departments



2024/25 SEWER CAPITAL OUTLAY

ACCT # DESCRIPTION	HEAVY CUSTOMER PLANT OPS OPS ELECTRIC MAINT FIELD OPS UIR SEWER PUMPS EQUIP REPAIR ENGINEERING LAB WATER REUSE ADMIN DIRECTORS RESOURCES PAWC FINANCE ACCOUNTING PURCHASING INFO TECH SERVICE INSPECTIONS	TOTAL
PLANT OPERATIONS		
OPERATIONS 8535 Submersible Pump, EP Station	60,000	60,000
ELECTRICAL 8200 Misc Sewer Motor Rebuilds (TBD) 8500 100hp VFD, EPS Sub Pump		65,000 8,500
HEAVY MAINTENANCE		
FIELD OPERATIONS		
UNDERGROUND REPAIR SEWER +++ 8261 Smart Cover 8517 Hydro Nozzles 8518 Upgrade TV Truck	18,000 12,000 200,000	18,000 12,000 200,000
PUMPS 8213 Misc Sewer Pump Rebuilds (TBD)	56,000	50,000
### COUPMENT REPAIR ### 8198 Replace Generator (TBD) ### 8198 Replace Venicle 76 ### 8150 Tire Machine ### 8500 Whee Blainner ### 8500 Whee Blainner ### 8500 Whee Blainner ### 8501 Replace Truck #78 - Electrical ### 8502 Replace Truck #49 - LAB ### 8504 Replace Truck #49 - LAB ### 8504 Replace Truck #10 - Water Reuse #### 8504 Replace Truck #10 - Water Reuse	60,000 40,000 15,000 20,000 40,000 35,000 35,000 40,000 45,000 40,000	60,000 40,000 15,000 20,000 40,000 35,000 45,000 40,000

2024/25 SEWER CAPITAL OUTLAY (CONTINUED)

Engraph Pin Siden Public See Pun Siden Stort St	# DESCRIPTION	PLANT OPS	OPS	ELECTRIC	HEAVY MAINT	FIELD OPS L	J/R SEWER	PUMPS	EQUIP REPAIR	R ENGINEERING	LAB	WATER REUSE	ADMIN	BOARD OF DIRECTORS	HUMAN RESOURCES	PAWC	FINANCE	ACCOUNTIN	G PURCHASI	NG INFO TECH	CUSTOMER SERVICE	INSPECTIONS	1
The control of the co	IEERING																						
Marches																							
September 1982	Upper Truckee Sewer PS Rehab																						
Seage Carego Car	Sewer Pump Station Monitoring Program									194,000													
THE PROPERTY OF THE PROPERTY O	Bijou PS Rehab									1,732,000													
THE PROPERTY OF THE PROPERTY O	Secondary Clarifier #1 Rehab									1,431,000													
Richer (Richer Grante William 1																							
18 - 1																							
Tark Grant fine fine fine fine fine fine fine fine	Misc Sewer Projects (TBD)									500,000													
Will Print absorbing 1	Sewer System Access Imp Phase I									160,000													
Marche M	FM ARV Replacement									290,000													
TREAT OF THE	SCADA HIStorian Upgrades DVR Data Collection Improvements																						
1																							
See	Herbert Walkup Replacement									1,277,000													
1	Baldwin Beach Gravity Rehab/Replacement									504,000													
Table 1 1 1 1 1 1 1 1 1 1 1 1 1 1 1 1 1 1 1	WWTP Electrical Submetering									78,000													
THE CONTROL OF THE CO	Montogemery Estates Easements CIPP																						
100 100 100 100 100 100 100 100 100 100																							
No. Mark purposes 1 1 1 1 1 1 1 1 1 1 1 1 1 1 1 1 1 1	WWTD Pollant Doods																						
THE CENTRAL PROCESS OF THE CONTROL O	RAS Building Rehab									470,000													
1 1 1 1 1 1 1 1 1 1 1 1 1 1 1 1 1 1 1	Plant Electrical Upgrades									316,000													
March Marc	Water Reuse Diamond Ditch Rehab																						
1	Baldwin Beach Force Main Sliplining																						
1 1 1 1 1 1 1 1 1 1 1 1 1 1 1 1 1 1 1																							
The part of the	Bellevue Gravity Main Relocation									103,000													
Total Property Tota	vet weil improvements/Coatings/Repairs									103,000													
1										189,000													
1846 1846 1846 1846 1846 1846 1846 1846 1846 1846 1846 1846 1846 1846 1846 1846 1846 1846 1846 1846 1846 1846 1846 1846 1846 1846 1846 1846 1846 1846 1846 1846 1846 1846 1846 1846 1846 1846 1846 1846 1846 1846 1846 1846 1846 1846 1846 1846 1846 1846 1846 1846 1846 1846 1846 1846 1846 1846 1846 1846 1846 1846 1846 1846 1846 1846 1846 1846 1846 1846 1846 1846 1846 1846 1846 1846 1846 1846 1846 1846 1846 1846 1846 1846 1846 1846 1846 1846 1846 1846 1846 1846 1846 1846 1846 1846 1846 1846 1846 1846 1846 1846 1846 1846 1846 1846 1846 1846 1846 1846 1846 1846 1846 1846 1846 1846 1846 1846 1846 1846 1846 1846 1846 1846 1846 1846 1846 1846 1846 1846 1846 1846 1846 1846 1846 1846 1846 1846 1846 1846 1846 1846 1846 1846 1846 1846 1846 1846 1846 1846 1846 1846 1846 1846 1846 1846 1846 1846 1846 1846 1846 1846 1846 1846 1846 1846 1846 1846 1846 1846 1846 1846 1846 1846 1846 1846 1846 1846 1846 1846 1846 1846 1846 1846 1846 1846 1846 1846 1846 1846 1846 1846 1846 1846 1846 1846 1846 1846 1846 1846 1846 1846 1846 1846 1846 1846 1846 1846 1846 1846 1846 1846 1846 1846 1846 1846 1846 1846 1846 1846 1846 1846 1846 1846 1846 1846 1846 1846 1846 1846 1846 1846 1846 1846 1846 1846 1846 1846 1846 1846 1846 1846 1846 1846 1846 1846 1846 1846 1846 1846 1846 1846 1846 1846 1846 1846 1846 1846 1846 1846 1846 1846 1846 1846 1846 1846 1846 1846 1846 1846 1846 1846 1846 1846 1846 1846 1846 1846 1846 1846 1846 1846 1846 1846 1846 1846 1846 1846 1846 1846 1846 1846																							
1 1 1 1 1 1 1 1 1 1 1 1 1 1 1 1 1 1 1	CMMS Implementation									258,000													
See Not Repair See	Engineering Staff and Expenses									2,626,032													
TREATOR																							
TRAY POR																							
1500 1500 1500 1500 1500 1500 1500 1500 1500 1500 1500 1500 1500 1500 1500 1500 1500 1500 1500 1500 1500 1500 1500 1500 1500 1500 1500 1500 1500 1500 1500 1500 1500 1500 1500 1500 1500 1500 1500 1500 1500 1500 1500 1500 1500 1500 1500 1500 1500 1500 1500 1500 1500 1500 1500 1500 1500 1500 1500 1500 1500 1500 1500 1500 1500 1500 1500 1500 1500 1500 1500 1500 1500 1500 1500 1500 1500 1500 1500 1500 1500 1500 1500 1500 1500 1500 1500 1500 1500 1500 1500 1500 1500 1500 1500 1500 1500 1500 1500 1500 1500 1500 1500 1500 1500 1500 1500 1500 1500 1500 1500 1500 1500 1500 1500 1500 1500 1500 1500 1500 1500 1500 1500 1500 1500 1500 1500 1500 1500 1500 1500 1500 1500 1500 1500 1500 1500 1500 1500 1500 1500 1500 1500 1500 1500 1500 1500 1500 1500 1500 1500 1500 1500 1500 1500 1500 1500 1500 1500 1500 1500 1500 1500 1500 1500 1500 1500 1500 1500 1500 1500 1500 1500 1500 1500 1500 1500 1500 1500 1500 1500 1500 1500 1500 1500 1500 1500 1500 1500 1500 1500 1500 1500 1500 1500 1500 1500 1500 1500 1500 1500 1500 1500 1500 1500 1500 1500 1500 1500 1500 1500 1500 1500 1500 1500 1500 1500 1500 1500 1500 1500 1500 1500 1500 1500 1500 1500 1500 1500 1500 1500 1500 1500 1500 1500 1500 1500 1500 1500 1500 1500 1500 1500 1500 1500 1500 1500 1500 1500 1500 1500 1500 1500 1500 1500 1500 1500 1500 1500 1500 1500 1500 1500 1500 1500 1500 1500 1500 1500 1500 1500 1500 1500 1500 1500 1500 1500 1500 1500 1500 1500 1500 1500 1500 1500 1500 1500 1500 1500 1500 1500 1500	REUSE																						
SPECIAL PROPERTY SPECIAL PRO	Shop Roof Repair											25,000											
TRAIL ON	Diamond Ditch Road Improvements											30,000											
PRECORGES RESCURCES AFFAIRS WATER CONSERVATION TOTAL CAPITAL CONTINUATIVATION TOTAL CAPITA	HPH Outlet Works, ICH Actuator											5,000											
AFFARSWATER CONSERVATION E VITING SING VITING AND TECHNOLOGY IT Southly Provide No. Compact Protein Province Trace Water Compact Province Tr	STRATION OF DIRECTORS																						
### ATOM TECHNOLOGY ### TESHIN/Propert 19 Computer Room Improvements 17 ### TESHIN/Propert 19 Computer Room Improvements 17 ### TESHIN/Propert 19 ### TESH	RESOURCES																						
## 15 SENTING TECHNOLOGY 15 SENTING Project #5	AFFAIRS/WATER CONSERVATION																						
ATION TECHNOLOGY IT Security Project 85 Computer Room Improvements 17 Baskup Power Security Baskup Power Secur																							
ATON TECHNOLOGY IT Security Project 55 Computer Room Improvements T7 Security Project 56 Security Project 56 Security Project 57 Security Project	VTING																						
TS Security Project #5	SING																						
T Security Project #5																							
Computer Room Improvements TY																				05			
Sedup Power From																				25,000			
15,000 15,000 15,000 15,000 15,000 15,000 15,000 15,000 15,000 15,000 15,000 15,000 15,000 15,000 15,000 15,000 15,000 15,000 15,000 15,000 15,000 15,000 15,000 15,000 15,000 15,000 15,000 15,000 15,000 15,000 15,000 15,000 15,000 15,000 15,000 15,000 15,000 15,000 15,000 15,000 15,000 15,000 15,000 15,000 15,000 15,000 15,000 15,000 15,000 15,000 15,000 15,000 15,000 15,000 15,000 15,000 15,000 15,000 15,000 15,000 15,000 15,000 15,000 15,000 15,000 15,000 15,000 15,000 15,000 15,000 15,000 15,000 15,000 15,000 15,000 15,000 15,000 15,000 15,000 15,000 15,000 15,000 15,000 15,000 15,000 15,000 15,000 15,000 15,000 15,000 15,000 15,000 15,000 15,000 15,000 15,000 15,000 15,000 15,000 15,000 15,000 15,000 15,000 15,000 15,000 15,000 15,000 15,000 15,000 15,000 15,000 15,000 15,000 15,000 15,000 15,000 15,000 15,000 15,000 15,000 15,000 15,000 15,000 15,000 15,000 15,000 15,000 15,000 15,000 15,000 15,000 15,000 15,000 15,000 15,000 15,000 15,000 15,000 15,000 15,000 15,000 15,000 15,000 15,000 15,000 15,000 15,000 15,000 15,000 15,000 15,000 15,000 15,000 15,000 15,000 15,000 15,000 15,000 15,000 15,000 15,000 15,000 15,000 15,000 15,000 15,000 15,000 15,000 15,000 15,000 15,000 15,000 15,000 15,000 15,000 15,000 15,000 15,000 15,000 15,000 15,000 15,000 15,000 15,000 15,000 15,000 15,000 15,000 15,000 15,000 15,000 15,000 15,000 15,000 15,000 15,000 15,000 15,000 15,000 15,000 15,000 15,000 15,000 15,000 15,000 15,000 15,000 15,000 15,000 15,000 15,000 15,000 15,000 15,000 15,000 15,000 15,000 15,000 15,000 15,000 15,000 15,000 15,000 15,000 15,000 15,000 15,000 1		***************************************																					
Microsoft Office Upgrades 50,000 50,000 50,000 50,000 50,000 50,000 50,000 50,000 50,000 50,000 50,000 50,000 50,000 50,000 50,000 50,000 50,000 50,000 50,000 50,000 50,000 50,000 50,000 50,000 50,000 50,000 50,000 50,000 50,000 50,000 50,000 50,000 50,000 50,000 50,000 50,000 50,000 50,000 50,000 50,000 50,000 50,000 50,000 50,000 50,000 50,000 50,000 50,000 50,000 50,000 50,000 50,000 50,000 50,000 50,000 50,000 50,000 50,000 50,000 50,000 50,000 50,000 50,000 50,000 50,000 50,000 50,000 50,000 50,000 50,000 50,000 50,000 50,000 50,000 50,000 50,000 50,000 50,000 50,000 50,000 50,000 50,000 50,000 50,000 50,000 50,000 50,000 50,000 50,000 50,000 50,000 50,000 50,000 50,000 50,000 50,000 50,000 50,000 50,000 50,000 50,000 50,000 50,000 50,000 50,000 50,000 50,000 50,000 50,000 50,000 50,000 50,000 50,000 50,000 50,000 50,000 50,000 50,000 50,000 50,000 50,000 50,000 50,000 50,000 50,000 50,000 50,000 50,000 50,000 50,000 50,000 50,000 50,000 50,000 50,000 50,000 50,000 50,000 50,000 50,000 50,000 50,000 50,000 50,000 50,000 50,000 50,000 50,000 50,000 50,000 50,000 50,000 50,000 50,000 50,000 50,000 50,000 50,000 50,000 50,000 50,000 50,000 50,000 50,000 50,000 50,000 50,000 50,000 50,000 50,000 50,000 50,000 50,000 50,000 50,000 50,000 50,000 50,000 50,000 50,000 50,000 50,000 50,000 50,000 50,000 50,000 50,000 50,000 50,000 50,000 50,000 50,000 50,000 50,000 50,000 50,000 50,000 50,000 50,000 50,000 50,000 50,000 50,000 50,000 50,000 50,000 50,000 50,000 50,000 50,000 50,000 50,000 50,000 50,000 50,000 50,000 50,000 50,000 50,000 50,000 50,000 50,000 50,000 50,000	Network Equipment/Improvements																			15,000			
ER SERVICE teplace Copier/Printer/Fax TOTAL CAPITAL OUTLAY 2425 0 60,000 73,500 0 0 230,000 50,000 325,000 16,664,032 0 60,000 0 0 0 0 0 0 188,000 18,000 0 ESTIMATED TOTAL 23/24 362,000 151,600 498,839 0 88,000 374,091 1,146,000 20,668,186 105,000 52,113 0 8,549 15,000 50,000 0 0 0 713,563 48,528 0	Microsoft Office Upgrades																			50,000			
TOTAL CAPITAL OUTLAY 24/25	Replace SCADA App Server																			20,000			
TOTAL CAPITAL OUTLAY 24/25 0 60,000 73,500 0 0 230,000 50,000 325,000 16,664,032 0 60,000 0 0 0 0 0 0 0 168,000 18,000 0 ESTIMATED TOTAL 23/24 362,000 151,600 498,839 0 88,000 374,091 1,146,000 20,668,186 105,000 52,113 0 8,549 15,000 50,000 0 0 0 713,563 48,528 0																					19.000	1	
TOTAL CAPITAL OUTLAY 24/25 0 60,000 73,500 0 0 230,000 50,000 325,000 16,664,032 0 60,000 0 0 0 0 0 0 168,000 18,000 0 0 ESTIMATED TOTAL 23/24 362,000 151,600 498,839 0 88,000 374,091 1,146,000 20,668,196 105,000 52,113 0 8,549 15,000 50,000 0 0 0 713,563 48,528 0																					10,000	•	
ESTIMATED TOTAL 23/24 362,000 151,600 498,839 0 88,000 374,091 1,146,000 20,668,186 105,000 52,113 0 8,549 15,000 50,000 0 0 713,563 48,528 0	TIONS																						
			0 60 000	73 500) (0 0	230,000	50,00	0 325,00	0 16,664,032	С	60,000	0) 0) 0		0 ()	0	0 168,000	18,000	0	
	TOTAL CAPITAL OUTLAY	24/25	00,000																				
						9 0	88 000	374 09	1 1146.00	0 20 668 186	105 000	52 113	0) 8.549	15,000	50.00) ()	0	0 713.563	48 528	B 0	

⁺⁺⁺INDICATES BUDGETED ROLLOVERS FROM 23/24

SEWER EXPENSE DETAIL **BY CREW**



Account	Account Description	20	020 Actual Amount	2021 Actual Amount	2022 Actual Amount	2023 Actual Amount	2024 Adopted Budget	2024 Actual Amount	2024 Estimated Amount	2025 Adopted
	- Sewer Fund		7 11110 01110	7 1110 0110	711104110	711104110	Daagee	7 1110 01110	711104110	2020 / 100 0000
Depar	tment 10 - Plant Operations									
4101	Regular Salaries - Wages	:	173,257.21	174,920.49	164,115.48	177,819.88	153,396.00	93,264.19	153,396.00	169,446.00
4102	Wages Overtime		.00	.00	.00	913.90	.00	85.80	86.00	.00
4301	FICA Taxes		10,658.26	12,249.11	10,561.42	20,272.28	11,735.00	15,560.20	11,735.00	12,916.00
4302	Dental Self Insured		1,409.80	1,394.44	1,936.89	1,743.95	1,706.00	1,922.60	1,706.00	1,851.00
4304	Vision		283.92	283.92	283.92	287.29	284.00	307.94	284.00	284.00
4305	Retirement Health Savings Acc	ount	2,731.24	2,877.09	2,986.44	3,078.05	3,061.00	12,727.36	3,061.00	3,028.00
4306	Workers Compensation		985.22	954.80	899.23	1,849.00	1,196.00	647.89	1,196.00	1,304.00
4309	Health Savings Account - ER Po	ortion	2,400.00	.00	2,600.00	.00	.00	.00	.00	.00
4310	ACWA Medical Insurance		21,962.16	20,355.30	19,885.02	24,480.62	26,239.00	29,301.07	26,239.00	29,388.00
4311	Life Insurance		469.50	490.50	501.00	519.88	534.00	555.75	534.00	474.00
4312	Long Term Disability - Manage	ment	1,058.22	1,108.98	1,151.46	1,187.76	1,208.00	1,255.58	1,208.00	1,069.00
4313	AFLAC Administrative fee - ER	Portion	.00	.00	.00	.43	.00	15.05	.00	.00
4315	CalPERS Classic ER Contributio	n	33,818.31	39,055.65	43,894.25	42,029.19	44,122.00	18,161.86	44,122.00	46,455.00
4330	Health Savings Account Admin	fee - ER Por	35.40	17.70	17.70	17.70	.00	.00	.00	.00
4405	Contractual Services		.00	.00	41,398.50	49,650.62	25.00	.00	25.00	25.00
4460	Special Reports		.00	.00	.00	.00	100.00	.00	100.00	100.00
4820	Office Supplies		1,207.81	669.57	424.22	600.49	1,625.00	471.33	625.00	625.00
	Comments									
	Level	Comment								
	Base	Removed 1x New Office Suppli	es for new M	IGR \$1,000						
	Budget Transactions									
	Level	Transaction					Number of Units	Cost Per Unit	Total Amount	
	Proposed	Base					1.0000	625.00	625.00	
								Proposed Totals	\$625.00	
6075	Safety Equipment - Physicals		.00	.00	.00	.00	100.00	.00	100.00	100.00
6200	Travel - Meetings - Education		2,803.25	5.00	199.67	3,112.96	2,600.00	860.07	2,600.00	5,600.00
	Budget Transactions									
	Level	Transaction					Number of Units	Cost Per Unit	Total Amount	
	Proposed	Base					1.0000	100.00	100.00	
	Proposed	CASA Conference (Winter 2025	5)				1.0000	2,500.00	2,500.00	
	Proposed	In Person Certification Review	(3 ee's)				1.0000	1,000.00	1,000.00	
	Proposed	WEF					1.0000	2,000.00	2,000.00	
								Proposed Totals	\$5,600.00	



Account	Account Description		2020 Actual Amount	2021 Actual Amount	2022 Actual Amount	2023 Actual Amount	2024 Adopted Budget	2024 Actual Amount	2024 Estimated Amount	2025 Adopted
	- Sewer Fund		7 1110 01110	711104110	7.11104111	7 1110 0110	Daagee	7 1110 0110	711104110	2020 / 1000000
Depart	ment 10 - Plant Operations									
6250	Dues - Memberships - Certifica	tion	635.00	542.00	105.00	375.00	850.00	361.00	850.00	850.00
	Budget Transactions									
	Level	Transaction					Number of Units	Cost Per Unit	Total Amount	
	Proposed	AWWA					1.0000	200.00	200.00	
	Proposed	Misc. for new MGR					1.0000	100.00	100.00	
	Proposed	SWRCB (every 3yrs, Last FY	23)				1.0000	175.00	175.00	
	Proposed	WEF					1.0000	375.00	375.00	
								Proposed Totals	\$850.00	
6520	Supplies		68.03	32.23	21.35	23.23	200.00	.37	200.00	200.00
6650	Regulatory Operating Permits		149,911.29	160,816.29	186,885.77	194,228.84	219,375.00	210,179.24	234,375.00	222,700.00
	Comments									
	Level	Comment								
	Accounting Manager	Seeing 8% increases								
	Budget Transactions									
	Level	Transaction					Number of Units	Cost Per Unit	Total Amount	
	Proposed	CA Dept of Water Resources	- ERB				1.0000	9,700.00	9,700.00	
	Proposed	El Dorado County Air Quality					1.0000	2,000.00	2,000.00	
	Proposed	El Dorado County Environme	ental Mgmt				1.0000	1,300.00	1,300.00	
	Proposed	SWRCB					1.0000	4,700.00	4,700.00	
	Proposed	SWRCB - WWTP Permit					1.0000	205,000.00	205,000.00	
								Proposed Totals	\$222,700.00	
	Department 10 - Pla	nt Operations Totals	\$403,694.62	\$415,773.07	\$477,867.32	\$522,191.07	\$468,356.00	\$385,677.30	\$482,442.00	\$496,415.00



Account	Account Description		2020 Actual Amount	2021 Actual Amount	2022 Actual Amount	2023 Actual Amount	2024 Adopted Budget	2024 Actual Amount	2024 Estimated Amount	2025 Adopted
	- Sewer Fund		7 in tourie	711100110	711104110	7 1110 01110	Daagee	7 1110 01110	7 1110 01110	2020 / (40)
Depart	tment 12 - Operations									
4101	Regular Salaries - Wages		1,401,004.12	1,466,529.22	1,570,276.77	1,563,572.12	1,885,694.00	1,346,002.63	1,885,694.00	1,918,158.00
4102	Wages Overtime		91,430.38	73,699.50	72,447.80	83,406.37	65,000.00	88,055.57	65,000.00	80,000.00
4103	Wages Double Time		44,351.33	46,169.24	49,703.42	41,629.08	48,000.00	42,343.78	48,000.00	46,000.00
4110	Moving Expense Reimburseme	ent	.00	.00	.00	1,693.42	.00	.00	.00	.00
4201	Wages - Part Time		28,994.56	44,109.77	13,476.58	.00	.00	.00	.00	.00
4202	Wages - Part Time Overtime		.00	1,771.17	554.80	.00	.00	.00	.00	.00
4203	Wages - Part Time Double Tin	ne	518.20	1,938.50	.00	.00	.00	.00	.00	.00
4301	FICA Taxes		119,149.80	109,906.55	120,246.52	125,634.45	152,900.00	110,854.11	152,900.00	156,378.00
4302	Dental Self Insured		20,819.85	20,600.65	29,880.38	26,705.70	27,295.00	22,898.40	27,295.00	29,610.00
4304	Vision		4,306.12	4,542.72	4,471.74	4,392.97	4,543.00	3,690.60	4,543.00	4,543.00
4305	Retirement Health Savings Acc	count	21,433.50	21,466.80	22,063.10	22,143.12	22,898.00	19,461.34	22,898.00	25,645.00
4306	Workers Compensation		33,721.90	32,874.63	31,284.16	71,649.02	53,901.00	26,742.97	53,901.00	54,447.00
4308	Uniforms		6,497.40	6,779.03	6,784.56	6,756.80	7,000.00	5,113.94	7,000.00	7,000.00
4309	Health Savings Account - ER F	Portion	22,000.00	22,000.00	22,000.00	23,300.00	23,300.00	23,300.00	23,300.00	23,300.00
4310	ACWA Medical Insurance		373,105.20	391,770.90	371,655.57	336,082.46	331,111.00	270,561.95	331,111.00	370,844.00
4311	Life Insurance		3,013.20	3,013.20	3,108.69	3,102.19	3,202.00	2,599.31	3,202.00	3,202.00
4313	AFLAC Administrative fee - ER	Portion	108.00	108.00	125.50	107.57	150.00	74.95	150.00	150.00
4314	Long Term Disability - Union		3,312.00	3,312.00	3,420.42	3,421.08	3,530.00	2,870.40	3,530.00	3,533.00
4315	CalPERS Classic ER Contribution	on	250,903.11	291,702.50	323,102.55	371,134.23	448,931.00	146,841.55	448,931.00	403,616.00
4325	CalPERS PEPRA ER Contribution	on	17,810.26	23,826.70	25,894.89	27,573.33	33,756.00	28,710.11	33,756.00	40,843.00
4330	Health Savings Account Admir	fee - ER Por	318.60	318.60	318.60	336.30	354.00	295.00	354.00	354.00
4610	Gasoline Expense		1,385.66	594.92	1,093.51	1,349.99	1,500.00	783.42	1,500.00	1,500.00
4620	Diesel Expense		639.05	60.02	2,281.54	1,366.72	500.00	66.81	500.00	500.00
4720	Polymer		127,133.07	110,265.28	135,476.40	91,645.81	154,157.00	131,491.80	197,235.00	154,157.00
	Comments									
	Level	Comment								
	Accounting Manager	Expected 2024 increase	es. Unknown 2025							
4740		p		10.002.12	00	10 004 50	12 200 00	00	12 200 00	12 200 00
4740	Carbon Hypochlorite		10,543.12 101,441.63	10,983.12 106,945.28	.00 115,887.83	10,994.50 293,017.76	13,200.00 231,120.00	.00 296,589.16	13,200.00 322,929.00	13,200.00 335,000.00
4/33	пуроспіопіе		101,441.03	100,945.26	115,007.05	293,017.76	231,120.00	290,369.10	322,929.00	333,000.00
	Comments									
	Level	Comment								
	Accounting Manager	38% Contract pricing in	icreases							
4760	Laboratory Supplies		4,091.96	3,472.17	3,089.56	3,599.84	3,500.00	3,388.10	3,500.00	3,500.00
4770	Sodium Hydroxide		7,084.59	6,364.82	10,373.96	20,366.82	11,770.00	13,503.40	11,770.00	12,025.00
	Budget Transactions									
	Level	Transaction					Number of Units	Cost Per Unit	Total Amount	
	Proposed	2 Loads, every 3yrs					1.0000	12,000.00	12,000.00	
							1.0000	12,000.00	22,000.00	



Account	Account Description	20	020 Actual Amount	2021 Actual Amount	2022 Actual Amount	2023 Actual Amount	2024 Adopted Budget	2024 Actual Amount	2024 Estimated Amount	2025 Adopted
	- Sewer Fund									
Depar	rtment 12 - Operations Proposed	PAC's (placeholder, as needed)					1.0000	25.00	3F 00	
	Proposed	PAC'S (placeriolder, as fleeded))				1.0000	Proposed Totals	25.00 \$12,025.00	
								Proposed rotals	\$12,025.00	
4790	Other Supplies		.00	41.84	3,840.00	480.59	5,800.00	1,056.13	5,800.00	3,500.00
4820	Office Supplies		991.56	1,530.55	1,632.78	2,098.04	2,000.00	811.62	2,000.00	2,000.00
6020	Headworks Equipment & Buildin	ng	1,827.55	2,727.97	2,251.60	4,775.47	3,500.00	3,722.01	3,500.00	3,500.00
6021	Primary Equipment		.00	.00	4,849.98	.00	1,000.00	324.77	1,000.00	1,000.00
6022	Secondary Equipment		.00	.00	5,961.20	7,805.34	1,500.00	1,690.43	1,500.00	1,500.00
6023	Filter Equipment - Building		.00	.00	.00	.00	500.00	.00	500.00	500.00
6025	Laboratory Equipment		2,539.71	741.80	2,841.25	499.44	2,600.00	2,168.73	2,600.00	2,600.00
6030	Service Contracts		1,910.24	2,374.98	1,883.68	575.59	1,700.00	343.24	1,700.00	1,700.00
6040	Emergency Retention Basin		.00	.00	.00	.00	1,500.00	.00	1,500.00	500.00
6041	Buildings		227.60	.00	.00	415.65	750.00	4,187.22	3,500.00	750.00
6042	Grounds & Maintenance		7,069.97	5,837.72	9,508.77	5,720.53	7,500.00	8,558.90	9,000.00	9,000.00
	Comments									
	Level	Comment								
	Accounting Manager	Price Increases								
	Budget Transactions									
	Level	Transaction					Number of Units	Cost Per Unit	Total Amount	
	Proposed	Base					1.0000	7,500.00	7,500.00	
								. ,		
6056								Proposed Totals	\$7,500.00	
	Radio Repairs - Replacement		.00	.00	.00	.00	100.00	Proposed Totals .00	· ·	100.00
6071	Radio Repairs - Replacement Shop Supplies		.00	.00 7,015.70	.00 6,289.40	.00 7,749.14	100.00 5,000.00	•	\$7,500.00	100.00 6,500.00
6071	· · ·		6,364.88	7,015.70	6,289.40	7,749.14	5,000.00	.00	\$7,500.00 100.00 6,500.00	6,500.00
	Shop Supplies			7,015.70 542.21	6,289.40 1,011.61	7,749.14 733.02		.00	\$7,500.00 100.00	
6071 6073	Shop Supplies Small Tools		6,364.88 1,307.52	7,015.70	6,289.40	7,749.14	5,000.00 1,200.00	.00 4,406.68 1,205.52	\$7,500.00 100.00 6,500.00 1,200.00	6,500.00 1,200.00
6071 6073 6075	Shop Supplies Small Tools Safety Equipment - Physicals		6,364.88 1,307.52 1,708.44	7,015.70 542.21 5,151.81	6,289.40 1,011.61 2,944.87	7,749.14 733.02 5,548.75	5,000.00 1,200.00 5,000.00	.00 4,406.68 1,205.52 4,063.56	\$7,500.00 100.00 6,500.00 1,200.00 5,000.00	6,500.00 1,200.00 5,000.00
6071 6073 6075	Shop Supplies Small Tools Safety Equipment - Physicals Travel - Meetings - Education	Transaction	6,364.88 1,307.52 1,708.44	7,015.70 542.21 5,151.81	6,289.40 1,011.61 2,944.87	7,749.14 733.02 5,548.75	5,000.00 1,200.00 5,000.00	.00 4,406.68 1,205.52 4,063.56	\$7,500.00 100.00 6,500.00 1,200.00 5,000.00	6,500.00 1,200.00 5,000.00
6071 6073 6075	Shop Supplies Small Tools Safety Equipment - Physicals Travel - Meetings - Education Budget Transactions Level		6,364.88 1,307.52 1,708.44	7,015.70 542.21 5,151.81	6,289.40 1,011.61 2,944.87	7,749.14 733.02 5,548.75	5,000.00 1,200.00 5,000.00 12,880.00 Number of Units	.00 4,406.68 1,205.52 4,063.56 6,930.58	\$7,500.00 100.00 6,500.00 1,200.00 5,000.00 12,880.00 Total Amount	6,500.00 1,200.00 5,000.00
6071 6073 6075	Shop Supplies Small Tools Safety Equipment - Physicals Travel - Meetings - Education Budget Transactions	Transaction Base CEU's	6,364.88 1,307.52 1,708.44	7,015.70 542.21 5,151.81	6,289.40 1,011.61 2,944.87	7,749.14 733.02 5,548.75	5,000.00 1,200.00 5,000.00 12,880.00	.00 4,406.68 1,205.52 4,063.56 6,930.58	\$7,500.00 100.00 6,500.00 1,200.00 5,000.00 12,880.00 Total Amount 1,600.00	6,500.00 1,200.00 5,000.00
6071 6073 6075	Shop Supplies Small Tools Safety Equipment - Physicals Travel - Meetings - Education Budget Transactions Level Proposed	Base	6,364.88 1,307.52 1,708.44	7,015.70 542.21 5,151.81	6,289.40 1,011.61 2,944.87	7,749.14 733.02 5,548.75	5,000.00 1,200.00 5,000.00 12,880.00 Number of Units 16.0000	.00 4,406.68 1,205.52 4,063.56 6,930.58 Cost Per Unit 100.00	\$7,500.00 100.00 6,500.00 1,200.00 5,000.00 12,880.00 Total Amount	6,500.00 1,200.00 5,000.00
6071 6073 6075	Shop Supplies Small Tools Safety Equipment - Physicals Travel - Meetings - Education Budget Transactions Level Proposed Proposed	Base CEU's	6,364.88 1,307.52 1,708.44	7,015.70 542.21 5,151.81	6,289.40 1,011.61 2,944.87	7,749.14 733.02 5,548.75	5,000.00 1,200.00 5,000.00 12,880.00 <i>Number of Units</i> 16.0000 16.0000	.00 4,406.68 1,205.52 4,063.56 6,930.58 Cost Per Unit 100.00 130.00	\$7,500.00 100.00 6,500.00 1,200.00 5,000.00 12,880.00 **Total Amount** 1,600.00 2,080.00	6,500.00 1,200.00 5,000.00
6071 6073 6075	Shop Supplies Small Tools Safety Equipment - Physicals Travel - Meetings - Education Budget Transactions Level Proposed Proposed Proposed	Base CEU's CWEA	6,364.88 1,307.52 1,708.44	7,015.70 542.21 5,151.81	6,289.40 1,011.61 2,944.87	7,749.14 733.02 5,548.75	5,000.00 1,200.00 5,000.00 12,880.00 <i>Number of Units</i> 16.0000 16.0000 3.0000	.00 4,406.68 1,205.52 4,063.56 6,930.58 Cost Per Unit 100.00 130.00 1,200.00 1,000.00	\$7,500.00 100.00 6,500.00 1,200.00 5,000.00 12,880.00 **Total Amount** 1,600.00 2,080.00 3,600.00 3,000.00	6,500.00 1,200.00 5,000.00
6071 6073 6075	Shop Supplies Small Tools Safety Equipment - Physicals Travel - Meetings - Education Budget Transactions Level Proposed Proposed Proposed Proposed Proposed	Base CEU's CWEA In Person Certification Review	6,364.88 1,307.52 1,708.44	7,015.70 542.21 5,151.81	6,289.40 1,011.61 2,944.87	7,749.14 733.02 5,548.75	5,000.00 1,200.00 5,000.00 12,880.00 <i>Number of Units</i> 16.0000 16.0000 3.0000	.00 4,406.68 1,205.52 4,063.56 6,930.58 Cost Per Unit 100.00 130.00 1,200.00	\$7,500.00 100.00 6,500.00 1,200.00 5,000.00 12,880.00 **Total Amount** 1,600.00 2,080.00 3,600.00 3,000.00 1,000.00	6,500.00 1,200.00 5,000.00
6071 6073 6075	Shop Supplies Small Tools Safety Equipment - Physicals Travel - Meetings - Education Budget Transactions Level Proposed Proposed Proposed Proposed Proposed Proposed	Base CEU's CWEA In Person Certification Review Supervisor Virtual Training	6,364.88 1,307.52 1,708.44	7,015.70 542.21 5,151.81	6,289.40 1,011.61 2,944.87	7,749.14 733.02 5,548.75	5,000.00 1,200.00 5,000.00 12,880.00 Number of Units 16.0000 16.0000 3.0000 3.0000 1.0000	.00 4,406.68 1,205.52 4,063.56 6,930.58 Cost Per Unit 100.00 130.00 1,200.00 1,000.00	\$7,500.00 100.00 6,500.00 1,200.00 5,000.00 12,880.00 **Total Amount** 1,600.00 2,080.00 3,600.00 3,000.00	6,500.00 1,200.00 5,000.00
6071 6073 6075	Shop Supplies Small Tools Safety Equipment - Physicals Travel - Meetings - Education Budget Transactions Level Proposed Proposed Proposed	Base CEU's CWEA	6,364.88 1,307.52 1,708.44	7,015.70 542.21 5,151.81	6,289.40 1,011.61 2,944.87	7,749.14 733.02 5,548.75	5,000.00 1,200.00 5,000.00 12,880.00 <i>Number of Units</i> 16.0000 16.0000 3.0000	.00 4,406.68 1,205.52 4,063.56 6,930.58 Cost Per Unit 100.00 130.00 1,200.00		100.00 6,500.00 1,200.00 5,000.00 12,880.00 1,600.00 2,080.00 3,600.00



Account	Account Description		2020 Actual Amount	2021 Actual Amount	2022 Actual Amount	2023 Actual Amount	2024 Adopted Budget	2024 Actual Amount	2024 Estimated Amount	2025 Adopted
	- Sewer Fund		Amount	Amount	Amount	Amount	Daaget	Amount	Amount	2023 Adopted
	ment 12 - Operations									
6230	Tuition & Reimbursement Pro	ogram	.00	1,381.75	.00	1,600.00	1,600.00	1,600.00	1,600.00	1,600.00
6250	Dues - Memberships - Certific	cation	2,885.00	2,988.95	2,024.40	3,282.00	3,500.00	2,749.26	3,500.00	3,300.00
	Budget Transactions									
	Level	Transaction					Number of Units	Cost Per Unit	Total Amount	
	Proposed	CWEA					1.0000	2,000.00	2,000.00	
	Proposed	SWRCB					1.0000	1,300.00	1,300.00	
								Proposed Totals	\$3,300.00	
6310	Telephone		342.76	349.17	377.62	366.93	400.00	379.48	400.00	400.00
6520	Supplies		450.45	85.31	.00	100.00	500.00	181.00	500.00	500.00
6652	Biosolid Disposal Costs		228,683.68	262,088.32	235,652.17	194,859.83	243,000.00	237,178.91	243,000.00	243,000.00
	Comments									
	Level	Comment								
	Accounting Manager	Potential 30-40% increa	ase w/ loss of Bentley							
6653	Biosolids Equipment - Buildin	g	49.84	67.77	1,491.85	1,312.69	3,000.00	.00	5,000.00	3,000.00
8204	Replace Chemical Storage Ta	ink	.00	.00	.00	.00	25,000.00	.00	40,000.00	.00
8209	Aeration Basin #1 Dissolved Instrument	Oxygen Control	.00	.00	.00	.00	.00	.00	15,000.00	.00
8324	Replace Hypo Pumps		.00	.00	.00	.00	.00	.00	15,000.00	.00
8400	Replace Polymer Pump		.00	.00	.00	.00	40,000.00	.00	40,000.00	.00
8401	30" ERB Valve		.00	.00	.00	.00	20,000.00	.00	20,000.00	.00
8402	Returned Activated Sludge Li	ne Rehab	.00	.00	.00	.00	67,000.00	.00	67,000.00	.00
8403	10" #3 Water Meter		.00	.00	.00	.00	5,000.00	.00	5,000.00	.00
8404	4" Portable Pump		.00	.00	.00	.00	60,000.00	.00	60,000.00	.00
8470	Replace Aeration Basin Water	rline	.00	.00	.00	.00	100,000.00	.00	100,000.00	.00
8535	Submersible Pump, EP Statio	n	.00	.00	.00	.00	.00	.00	.00	60,000.00
	Department :	12 - Operations Totals	\$2,958,573.58	\$3,099,163.04	\$3,225,301.18	\$3,379,607.63	\$4,148,842.00	\$2,867,797.34	\$4,336,479.00	\$4,053,035.00



Account	Account Description		2020 Actual Amount	2021 Actual Amount	2022 Actual Amount	2023 Actual Amount	2024 Adopted Budget	2024 Actual Amount	2024 Estimated Amount	2025 Adopted
	- Sewer Fund		Amount	Amount	Amount	Amount	Duaget	Amount	Amount	2023 Adopted
	tment 14 - Electric									
4101	Regular Salaries - Wages		220,267.18	217,074.50	251,413.37	231,984.06	232,655.00	186,450.83	235,000.00	239,540.00
4102	Wages Overtime		6,762.63	4,793.57	11,659.81	8,781.78	7,000.00	5,601.97	7,000.00	7,500.00
4103	Wages Double Time		703.96	1,228.32	1,672.17	4,401.87	550.00	420.00	550.00	2,500.00
4301	FICA Taxes		16,048.09	16,770.29	18,545.44	19,577.27	18,376.00	14,804.62	19,000.00	19,090.00
4302	Dental Self Insured		3,088.56	3,004.28	4,052.37	3,739.26	3,412.00	3,111.93	3,412.00	3,701.00
4304	Vision		611.13	603.67	598.45	612.87	568.00	501.78	568.00	568.00
4305	Retirement Health Savings Ac	count	3,075.78	3,042.95	3,016.81	3,089.17	2,862.00	2,644.49	2,862.00	3,206.00
4306	Workers Compensation		6,029.57	5,982.95	5,814.32	13,280.33	8,683.00	4,227.61	8,683.00	8,261.00
4308	Uniforms		1,096.27	1,671.22	1,103.10	1,169.43	1,100.00	1,347.48	1,100.00	1,200.00
4309	Health Savings Account - ER F	Portion	3,608.28	3,869.57	3,643.13	4,806.57	3,600.00	3,647.80	3,600.00	3,600.00
4310	ACWA Medical Insurance		54,728.00	54,181.55	52,225.96	48,825.30	44,607.00	39,675.37	45,000.00	49,960.00
4311	Life Insurance		432.29	427.11	423.43	433.69	402.00	355.02	402.00	402.00
4313	AFLAC Administrative fee - ER	R Portion	.00	.00	.00	.11	.00	.00	.00	.00
4314	Long Term Disability - Union		441.60	515.20	441.60	460.00	442.00	772.80	442.00	442.00
4315	CalPERS Classic ER Contribution	on	24,210.35	27,694.66	32,095.64	61,759.44	35,369.00	15,857.50	35,369.00	34,650.00
4325	CalPERS PEPRA ER Contribution	on	6,135.57	7,569.46	7,563.00	7,150.50	7,991.00	6,312.40	7,991.00	7,933.00
4330	Health Savings Account Admir	n fee - ER Por	57.18	56.36	56.73	58.44	53.00	44.70	53.00	53.00
4405	Contractual Services		.00	.00	.00	.00	100.00	.00	100.00	100.00
	Budget Transactions									
	Level	Transaction					Number of Units	Cost Per Unit	Total Amount	
	Proposed	Specialized Electrica	al Projects as needed				1.0000	100.00	100.00	
								Proposed Totals	\$100.00	
4610	Gasoline Expense		3,061.25	2,866.00	5,380.06	5,379.07	2,500.00	2,896.82	2,500.00	2,500.00
4820	Office Supplies		292.75	221.43	669.24	918.24	875.00	752.73	875.00	875.00
6021	Primary Equipment		22,515.63	16,888.55	11,128.68	20,415.35	5,000.00	14,516.61	5,000.00	5,000.00
6022	Secondary Equipment		17,232.87	10,771.02	9,314.33	587.94	5,000.00	14,204.67	5,000.00	5,000.00
6023	Filter Equipment - Building		7,472.63	965.51	1,087.25	392.32	4,000.00	2,982.31	4,000.00	4,000.00
6041	Buildings		30,974.76	21,335.47	16,542.37	58,666.58	17,800.00	45,937.01	17,800.00	17,800.00
	Budget Transactions									
	Level	Transaction					Number of Units	Cost Per Unit	Total Amount	
	Proposed	Base					1.0000	16,800.00	16,800.00	
	Proposed	Tri Signal Integration	on 50% Water				1.0000	(1,000.00)	(1,000.00)	
	Proposed		on fire alarm test, insp, moni	t			1.0000	2,000.00	2,000.00	
		3						Proposed Totals	\$17,800.00	
6048	Luther Pass Pump Station		3,114.97	322.63	15,666.54	5,811.17	4,000.00	.00	4,000.00	4,000.00
UUTU	Lucici rass rump station		3,117.5/	322.03	13,000.34	5,011.17	٠,٠٠٠.٥٥	.00	7,000.00	7,000.00



TAHOE

Account	Account Description		2020 Actual Amount	2021 Actual Amount	2022 Actual Amount	2023 Actual Amount	2024 Adopted Budget	2024 Actual Amount	2024 Estimated Amount	2025 Adopted
Fund 10	- Sewer Fund									
Depar 6051	tment 14 - Electric Pump Stations		17,945.47	28,713.33	54,430.77	70,876.52	15,000.00	64,384.04	35,000.00	40,000.00
	Budget Transactions Level Proposed Proposed	Transaction Base In House Pump Station Im	provement Projects				Number of Units 1.0000 1.0000	Cost Per Unit 15,000.00 25,000.00 Proposed Totals	Total Amount 15,000.00 25,000.00 \$40,000.00	
6056	Radio Repairs - Replacement		750.00	.00	.00	277.75	1,000.00	.00	1,000.00	1,000.00
6066	SCADA		.00	.00	2,682.74	3,896.09	7,500.00	4,162.82	7,500.00	7,500.00
6071	Shop Supplies		3,788.26	4,661.55	6,552.21	3,057.53	3,900.00	7,135.98	3,900.00	3,900.00
6073	Small Tools		1,492.16	2,878.48	3,241.07	4,980.16	2,200.00	2,746.42	2,200.00	2,200.00
6075	Safety Equipment - Physicals		355.30	616.30	1,514.47	2,891.86	2,000.00	917.44	1,000.00	2,000.00
6200	Travel - Meetings - Education		630.97	.00	323.00	1,444.32	1,202.00	3,406.11	1,202.00	1,200.00
	Budget Transactions Level Proposed Proposed Proposed Proposed Proposed	Transaction Base CWEA Annual Conference Misc Virtual Training WEF Conference (placehol	. ,				Number of Units 1.0000 1.0000 1.0000 1.0000	Cost Per Unit 200.00 1.00 1,000.00 1.00 Proposed Totals	Total Amount 200.00 1.00 1,000.00 1.00 \$1,202.00	
6250	Dues - Memberships - Certificat	tion	1,193.00	1,490.50	588.74	1,347.50	950.00	1,727.50	950.00	950.00
	Budget Transactions Level Proposed Proposed	Transaction CWEA WEF					Number of Units 1.0000 1.0000	Cost Per Unit 750.00 200.00 Proposed Totals	Total Amount 750.00 200.00 \$950.00	
6310	Telephone		79.37	68.41	2.77	.00	500.00	.00	500.00	500.00
6520	Supplies		107.21	.00	8.61	108.75	200.00	.00	.00	200.00
6653	Biosolids Equipment - Building		6,340.86	19,440.01	5,400.57	8,961.99	3,300.00	3,743.10	3,300.00	3,300.00
	Budget Transactions <i>Level</i> Proposed	Transaction Base					Number of Units 1.0000	Cost Per Unit 3,300.00 Proposed Totals	7otal Amount 3,300.00 \$3,300.00	
7568	Electrical Instrument Calibrator		.00	.00	.00	.00	.00	9,394.88	9,400.00	.00
7569	EDP Main Breaker Trip Module		.00	.00	.00	.00	.00	9,495.74	9,500.00	.00
8008	Plant Secondary/Final Effluent I	Motor Rebuild	.00	.00	.00	.00	40,000.00	.00	40,000.00	.00
8200	Misc Sewer Motor Rebuilds (TB	D)	.00	.00	.00	.00	65,000.00	5,932.03	.00	65,000.00



Account	Account Description	2020 Actual Amount	2021 Actual Amount	2022 Actual Amount	2023 Actual Amount	2024 Adopted Budget	2024 Actual Amount	2024 Estimated Amount	2025 Adopted
Fund 10	- Sewer Fund								
Depar	tment 14 - Electric								
8201	Replace VFD SPS (TBD)	.00	.00	.00	.00	15,000.00	9,670.02	40,000.00	.00
8308	WWTP Fire Alarm Standardization	.00	.00	.00	59,070.00	.00	2,461.00	2,500.00	.00
8309	Replace WWTP Voice Radio/Handsets	.00	.00	.00	.00	.00	.00	40,000.00	.00
8423	Pump Station PLC's	.00	.00	.00	.00	5,000.00	.00	5,000.00	.00
8424	Gauge Compactor/Pressure Calibrator	.00	.00	.00	.00	5,200.00	5,060.19	5,200.00	.00
8500	100hp VFD, EPS Sub Pump	.00	.00	.00	.00	.00	.00	.00	8,500.00
	Department 14 - Electric Totals	\$464,643.90	\$459,724.85	\$528,858.75	\$659,213.23	\$574,897.00	\$497,303.72	\$618,459.00	\$558,131.00



10 - Server Fund 10 - Server	Account	Account Description		2020 Actual Amount	2021 Actual Amount	2022 Actual Amount	2023 Actual Amount	2024 Adopted Budget	2024 Actual Amount	2024 Estimated Amount	2025 Adopted
Pages September 16 - Heavy Maintenance 10 10 10 10 10 10 10 1				Tunodite	Amount	Amount	Autodite	Daagee	Tunounc	Antoune	2023 Adopted
March Regular Salaries - Wages 442,699.50 549,066.29 577,312.16 607,025.98 697,482.00 550,560.55 700,000.00 713,213.00			nance								
Mages Double Time				442,699.50	549,506.29	577,312.61	607,025.98	697,482.00	550,560.55	700,000.00	713,213.00
Mages - Part Time	4102	Wages Overtime		6,216.28	8,572.06	2,748.54	5,746.10	5,000.00	5,122.25	5,000.00	10,000.00
FICA Tarkes 34,582.48 37,701.19 48,965.25 52,644.2 55,270.00 45,596.69 55,270.00 56,932.00 30,000 30,000 30,000 30,000 30,000 30,000 30,000 30,000 30,000 30,000 30,000 30,000 30,000 30,000 30,000 30,000 30,000 30,000 30,000 30,000 30,000 30,000 30,000 30,000 30,000 30,000 30,000 30,000 30,000 30,000 30,000 30,000 30,000 30,000 30,000 30,000 30,000 30,000 30,000 30,000 30,000 30,000 30,000 30,000 30,000 30,000 30,000 30,000 30,000 30,000 30,000 30,000 30,000 30,000 30,000 30,000 30,000 30,000 30,000 30,000 30,000 30,000 30,000 30,000 30,000 30,000 30,000 30,000 30,000 30,000 30,000 30,000 30,000 30,000 30,000 30,000 30,000 30,000 30,000 30,000 30,000 30,000 30,000 30,000 30,000 30,000 30,000 30,000 30,000 30,000 30,000 30,000 30,000 30,000 30,000 30,000 30,000 30,000 30,000 30,000 30,000 30,000 30,000 30,000 30,000 30,000 30,000 30,000 30,000 30,000 30,000 30,000 30,000 30,000 30,000 30,000 30,000 30,000 30,000 30,000 30,000 30,000 30,000 30,000 30,000 30,000 30,000 30,000 30,000 30,000 30,000 30,000 30,000 30,000 30,000 30,000 30,000 30,000 30,000 30,000 30,000 30,000 30,000 30,000 30,000 30,000 30,000 30,000 30,000 30,000 30,000 30,000 30,000 30,000 30,000 30,000 30,000 30,000 30,000 30,000 30,000 30,000 30,000 30,000 30,000 30,000 30,000 30,000 30,000 30,000 30,000 30,000 30,000 30,000 30,000 30,000 30,000 30,000 30,000 30,000 30,000 30,000 30,000 30,000 30,000 30,000 30,000 30,000 30,000 30,000 30,000 30,000 30,000 30,000 30,000 30,000 30,000 30,000 30,000 30,000 30,000 30,000 30,000 30,000 30,000 30,000 30,000 30,000 30,000 30,000 30,000 30,000 30,000 30,000 30,000	4103	Wages Double Time		1,277.46	1,215.26	1,560.11	2,419.54	2,000.00	840.00	2,000.00	3,000.00
Part Sef Insured 7,869.8 8,165.44 13,954.95 11,901.18 11,941.00 10,905.76 11,941.00 12,954.00 1300 10,000.76 11,941.00 12,954.00 1300 10,000.76 11,941.00 12,954.00 1300 12,954.00 1300 13,900.00 13,900.00 13,900.00 13,900.00 13,900.00 13,900.00 13,900.00 13,900.00 13,900.00 13,900.00 13,900.00 13,900.00 13,900.00 13,900.00 13,900.00 13,900.00 13,900.00 13,900.00 13,900.00 13,900.00 13,900.00 13,900.00 13,900.00 13,900.00 13,900.00 13,900.00 13,900.00 13,900.00 13,900.00 13,900.00 13,900.00 13,900.00 13,900.00 13,900.00 13,900.00 13,900.00 13,900.00 13,900.00 13,900.00 13,900.00 13,900.00 13,900.00 13,900.00 13,900.00 13,900.00 13,900.00 13,900.00 13,900.00 13,900.00 13,900.00 13,900.00 13,900.00 13,900.00 13,900.00 13,900.00 13,900.00 13,900.00 13,900.00 13,900.00 13,900.00 13,900.00 13,900.00 13,900.00 13,900.00 13,900.00 13,900.00 13,900.00 13,900.00 13,900.00 13,900.00 13,900.00 13,900.00 13,900.00 13,900.00 13,900.00 13,900.00 13,900.00 13,900.00 13,900.00 13,900.00 13,900.00 13,900.00 13,900.00 13,900.00 13,900.00 13,900.00 13,900.00 13,900.00 13,900.00 13,900.00 13,900.00 13,900.00 13,900.00 13,900.00 13,900.00 13,900.00 13,900.00 13,900.00 13,900.00 13,900.00 13,900.00 13,900.00 13,900.00 13,900.00 13,900.00 13,900.00 13,900.00 13,900.00 13,900.00 13,900.00 13,900.00 13,900.00 13,900.00 13,900.00 13,900.00 13,900.00 13,900.00 13,900.00 13,900.00 13,900.00 13,900.00 13,900.00 13,900.00 13,900.00 13,900.00 13,900.00 13,900.00 13,900.00 13,900.00 13,900.00 13,900.00 13,900.00 13,900.00 13,900.00 13,900.00 13,900.00 13,900.00 13,900.00 13,900.00 13,900.00 13,900.00 13,900.00 13,900.00 13,900.00 13,900.00 13,900.00 13,900.00 13,900.00 13,900.00 13,900.00 13,900.00 13,9	4201	Wages - Part Time		7,726.93	.00	.00	.00	18,000.00	.00	18,000.00	18,000.00
Health Savings Account Refreshment Health Savings Account 1,608,88 1,729.51 2,007.00 1,905.00 1,700.00 1,907.00 1,907.00 1,907.00 1,907.00 1,907.00 1,907.00 1,907.00 1,907.00 1,907.00 1,907.00 1,907.00 1,907.00 1,907.00 1,907.00 1,907.00 1,907.00 1,907.00 1,907.00 1,907.00 1,907.00 1,907.00 1,907.00 1,907.00 1,907.00 1,907.00 1,907.00 1,907.00 1,907.00 1,907.00 1,907.00 1,907.00 1,907.00 1,907.00 1,907.00 1,907.00 1,907.00 1,907.00 1,907.00 1,907.00 1,907.00 1,907.00 1,907.00 1,907.00 1,907.00 1,907.00 1,907.00 1,907.00 1,907.00 1,907.00 1,907.00 1,907.00 1,907.00 1,907.00 1,907.00 1,907.00 1,907.00 1,907.00 1,907.00 1,907.00 1,907.00 1,907.00 1,907.00 1,907.00 1,907.00 1,907.00 1,907.00 1,907.00 1,907.00 1,907.00 1,907.00 1,907.00 1,907.00 1,907.00 1,907.00 1,907.00 1,907.00 1,907.00 1,907.00 1,907.00 1,907.00 1,907.00 1,907.00 1,907.00 1,907.00 1,907.00 1,907.00 1,907.00 1,907.00 1,907.00 1,907.00 1,907.00 1,907.00 1,907.00 1,907.00 1,907.00 1,907.00 1,907.00 1,907.00 1,907.00 1,907.00 1,907.00 1,907.00 1,907.00 1,907.00 1,907.00 1,907.00 1,907.00 1,907.00 1,907.00 1,907.00 1,907.00 1,907.00 1,907.00 1,907.00 1,907.00 1,907.00 1,907.00 1,907.00 1,907.00 1,907.00 1,907.00 1,907.00 1,907.00 1,907.00 1,907.00 1,907.00 1,907.00 1,907.00 1,907.00 1,907.00 1,907.00 1,907.00 1,907.00 1,907.00 1,907.00 1,907.00 1,907.00 1,907.00 1,907.00 1,907.00 1,907.00 1,907.00 1,907.00 1,907.00 1,907.00 1,907.00 1,907.00 1,907.00 1,907.00 1,907.00 1,907.00 1,907.00 1,907.00 1,907.00 1,907.00 1,907.00 1,907.00 1,907.00 1,907.00 1,907.00 1,907.00 1,907.00 1,907.00 1,907.00 1,907.00 1,907.00 1,907.00 1,907.00 1,907.00 1,907.00 1,907.00 1,907.00 1,907.00 1,907.00 1,907.00 1,	4301	FICA Taxes		38,582.48	37,701.19	48,965.25	52,644.42	55,270.00	45,596.69	55,270.00	56,932.00
1,608.88 1,729.51 2,007.00 1,981.00 1,987.00 1,987.00 1,987.00 1,987.00 1,987.00 1,987.00 1,987.00 1,987.00 1,987.00 1,987.00 1,987.00 1,987.00 1,987.00 1,987.00 1,987.00 1,987.00 1,987.00 1,987.00 1,987.00 1,987.00 1,987.00 1,987.00 1,987.00 1,987.00 1,987.00 1,987.00 1,987.00 1,987.00 1,987.00 1,987.00 1,987.00 1,987.00 1,987.00 1,987.00 1,987.00 1,987.00 1,987.00 1,987.00 1,987.00 1,987.00 1,987.00 1,987.00 1,987.00 1,987.00 1,987.00 1,987.00 1,987.00 1,987.00 1,987.00 1,987.00 1,987.00 1,987.00 1,987.00 1,987.00 1,987.00 1,987.00 1,987.00 1,987.00 1,987.00 1,987.00 1,987.00 1,987.00 1,987.00 1,987.00 1,987.00 1,987.00 1,987.00 1,987.00 1,987.00 1,987.00 1,987.00 1,987.00 1,987.00 1,987.00 1,987.00 1,987.00 1,987.00 1,987.00 1,987.00 1,987.00 1,987.00 1,987.00 1,987.00 1,987.00 1,987.00 1,987.00 1,987.00 1,987.00 1,987.00 1,987.00 1,987.00 1,987.00 1,987.00 1,987.00 1,987.00 1,987.00 1,987.00 1,987.00 1,987.00 1,987.00 1,987.00 1,987.00 1,987.00 1,987.00 1,987.00 1,987.00 1,987.00 1,987.00 1,987.00 1,987.00 1,987.00 1,987.00 1,987.00 1,987.00 1,987.00 1,987.00 1,987.00 1,987.00 1,987.00 1,987.00 1,987.00 1,987.00 1,987.00 1,987.00 1,987.00 1,987.00 1,987.00 1,987.00 1,987.00 1,987.00 1,987.00 1,987.00 1,987.00 1,987.00 1,987.00 1,987.00 1,987.00 1,987.00 1,987.00 1,987.00 1,987.00 1,987.00 1,987.00 1,987.00 1,987.00 1,987.00 1,987.00 1,987.00 1,987.00 1,987.00 1,987.00 1,987.00 1,987.00 1,987.00 1,987.00 1,987.00 1,987.00 1,987.00 1,987.00 1,987.00 1,987.00 1,987.00 1,987.00 1,987.00 1,987.00 1,987.00 1,987.00 1,987.00 1,987.00 1,987.00 1,987.00 1,987.00 1,987.00 1,987.00 1,987.00 1,987.00 1,987.00 1,987.00 1,987.00 1,987.00 1,987.00 1,987.00	4302	Dental Self Insured		7,869.88	8,165.44	13,954.95	11,500.18	11,941.00	10,905.76	11,941.00	12,954.00
Ago	4303	Unemployment Insurance		454.92	2,329.07	732.00	.00	.00	.00	.00	.00
Morkers Compensation 10,947,04 11,160.81 11,778.77 25,797.84 19,867.00 11,1217.64 19,867.00 4,200.00 4,300.00 4,300.00 4,300.00 4,300.00 4,300.00 4,300.00 4,300.00 4,300.00 4,200.00 4,200.00 4,200.00 4,200.00 4,200.00 4,200.00 4,200.00 4,200.00 4,200.00 4,200.00 4,200.00 4,200.00 4,200.00 4,200.00 4,200.00 4,200.00 4,200.00 4,200.00 4,200.00 4,200.00 4,200.00 4,200.00 4,200.00 4,200.00 4,200.00 4,200.00 4,200.00 4,200.00 4,200.00 4,200.00 4,200.00 4,200.00 4,200.00 4,200.00 4,200.00 4,200.00 4,200.00 4,200.00 4,200.00 4,200.00 4,200.00 4,200.00 4,200.00 4,200.00 4,200.00 4,200.00 4,200.00 4,200.00 4,200.00 4,200.00 4,200.00 4,200.00 4,200.00 4,200.00 4,200.00 4,200.00 4,200.00 4,200.00 4,200.00 4,200.00 4,200.00 4,200.00 4,200.00 4,200.00 4,200.00 4,200.00 4,200.00 4,200.00 4,200.00 4,200.00 4,200.00 4,200.00 4,200.00 4,200.00 4,200.00 4,200.00 4,200.00 4,200.00 4,200.00 4,200.00 4,200.00 4,200.00 4,200.00 4,200.00 4,200.00 4,200.00 4,200.00 4,200.00 4,200.00 4,200.00 4,200.00 4,200.00 4,200.00 4,200.00 4,200.00 4,200.00 4,200.00 4,200.00 4,200.00 4,200.00 4,200.00 4,200.00 4,200.00 4,200.00 4,200.00 4,200.00 4,200.00 4,200.00 4,200.00 4,200.00 4,200.00 4,200.00 4,200.00 4,200.00 4,200.00 4,200.00 4,200.00 4,200.00 4,200.00 4,200.00 4,200.00 4,200.00 4,200.00 4,200.00 4,200.00 4,200.00 4,200.00 4,200.00 4,200.00 4,200.00 4,200.00 4,200.00 4,200.00 4,200.00 4,200.00 4,200.00 4,200.00 4,200.00 4,200.00 4,200.00 4,200.00 4,200.00 4,200.00 4,200.00 4,200.00 4,200.00 4,200.00 4,200.00 4,200.00 4,200.00 4,200.00 4,200.00 4,200.00 4,200.00 4,200.00 4,200.00 4,200.00 4,200.00 4,200.00 4,200.00 4,200.00 4,200.00 4,200.00 4,200.00 4,200.00 4,200.00 4,200.00	4304	Vision		1,608.88	1,729.51	2,007.00	1,891.08	1,987.00	1,750.84	1,987.00	1,987.00
Health Savings Account - ER Portion 1,300.00 1,300.00 1,900.00 1,900.00 1,900.00 1,900.00 1,900.00 1,900.00 1,900.00 1,900.00 1,900.00 1,900.00 1,900.00 1,900.00 1,900.00 1,900.00 1,900.00 1,900.00 1,900.00 1,900.00 1,900.00 1,900.00 1,900.00 1,900.00 1,900.00 1,900.00 1,900.00 1,900.00 1,900.00 1,900.00 1,900.00 1,900.00 1,900.00 1,900.00 1,900.00 1,900.00 1,900.00 1,900.00 1,900.00 1,900.00 1,900.00 1,900.00 1,900.00 1,900.00 1,900.00 1,900.00 1,900.00 1,900.00 1,900.00 1,900.00 1,900.00 1,900.00 1,900.00 1,900.00 1,900.00 1,900.00 1,900.00 1,900.00 1,900.00 1,900.00 1,900.00 1,900.00 1,900.00 1,900.00 1,900.00 1,900.00 1,900.00 1,900.00 1,900.00 1,900.00 1,900.00 1,900.00 1,900.00 1,900.00 1,900.00 1,900.00 1,900.00 1,900.00 1,900.00 1,900.00 1,900.00 1,900.00 1,900.00 1,900.00 1,900.00 1,900.00 1,900.00 1,900.00 1,900.00 1,900.00 1,900.00 1,900.00 1,900.00 1,900.00 1,900.00 1,900.00 1,900.00 1,900.00 1,900.00 1,900.00 1,900.00 1,900.00 1,900.00 1,900.00 1,900.00 1,900.00 1,900.00 1,900.00 1,900.00 1,900.00 1,900.00 1,900.00 1,900.00 1,900.00 1,900.00 1,900.00 1,900.00 1,900.00 1,900.00 1,900.00 1,900.00 1,900.00 1,900.00 1,900.00 1,900.00 1,900.00 1,900.00 1,900.00 1,900.00 1,900.00 1,900.00 1,900.00 1,900.00 1,900.00 1,900.00 1,900.00 1,900.00 1,900.00 1,900.00 1,900.00 1,900.00 1,900.00 1,900.00 1,900.00 1,900.00 1,900.00 1,900.00 1,900.00 1,900.00 1,900.00 1,900.00 1,900.00 1,900.00 1,900.00 1,900.00 1,900.00 1,900.00 1,900.00 1,900.00 1,900.00 1,900.00 1,900.00 1,900.00 1,900.00 1,900.00 1,900.00 1,900.00 1,900.00 1,900.00 1,900.00 1,900.00 1,900.00 1,900.00 1,900.00 1,900.00 1,900.00 1,900.00 1,900.00 1,900.00 1,900.00 1,900.00 1,900.00 1,90	4305	Retirement Health Savings	Account	8,096.36	8,717.71	10,116.40	9,532.14	10,018.00	9,283.16	10,018.00	11,220.00
Health Savings Account - ER Portion 1,300.00 1,300.00 1,988.82 3,900.00 5,000.00 8,700.00 6,300.00 6,300.00 6,300.00 4310 ACMA Medical Insurance 1,106.64 1,199.91 1,395.94 1,324.12 1,380.00 1,228.86 1,382.00 1,298.60 1,382.00 1,395.00 1,395.94 1,324.12 1,380.00 1,228.86 1,382.00 1,395.00 1,395.94 1,324.12 1,380.00 1,228.86 1,382.00 1,395.00 1,395.94 1,324.12 1,380.00 1,228.86 1,382.00 1,395.00 1,395.00 1,466.00 1,534.00 1,534.00 1,534.00 1,534.00 1,534.00 1,534.00 1,534.00 1,534.00 1,534.00 1,534.00 1,534.00 1,534.00 1,534.00 1,534.00 1,534.00 1,534.00 1,534.00 1,534.00 1,534.00 1,534.00 1,534.00 1,534.00 1,534.00 1,534.00 1,534.00 1,534.00 1,534.00 1,534.00 1,534.00 1,534.00 1,534.00 1,534.00 1,534.00 1,534.00 1,534.00 1,534.00 1,534.00 1,534.00 1,534.00 1,534.00 1,534.00 1,534.00 1,534.00 1,534.00 1,534.00 1,534.00 1,534.00 1,534.00 1,534.00 1,534.00 1,534.00 1,534.00 1,534.00 1,534.00 1,534.00 1,534.00 1,534.00 1,534.00 1,534.00 1,534.00 1,534.00 1,534.00 1,534.00 1,534.00 1,534.00 1,534.00 1,534.00 1,534.00 1,534.00 1,534.00 1,534.00 1,534.00 1,534.00 1,534.00 1,534.00 1,534.00 1,534.00 1,534.00 1,534.00 1,534.00 1,534.00 1,534.00 1,534.00 1,534.00 1,534.00 1,534.00 1,534.00 1,534.00 1,534.00 1,534.00 1,534.00 1,534.00 1,534.00 1,534.00 1,534.00 1,534.00 1,534.00 1,534.00 1,534.00 1,534.00 1,534.00 1,534.00 1,534.00 1,534.00 1,534.00 1,534.00 1,534.00 1,534.00 1,534.00 1,534.00 1,534.00 1,534.00 1,534.00 1,534.00 1,534.00 1,534.00 1,534.00 1,534.00 1,534.00 1,534.00 1,534.00 1,534.00 1,534.00 1,534.00 1,534.00 1,534.00 1,534.00 1,534.00 1,534.00 1,534.00 1,534.00 1,534.00 1,534.00 1,534.00 1,534.00 1,534.00 1,534.00 1,534.00 1,534.00 1,534.00 1,534	4306	Workers Compensation		10,947.04	11,160.81	11,778.77	25,797.84	19,867.00	11,217.64	19,867.00	20,185.00
ACWA Medical Insurance 117,596.82 142,912.98 166,758.80 145,121.38 136,643.00 135,205.84 136,643.00 167,678.00 4311 Life Insurance 1,106.64 1,199.91 1,395.94 1,324.12 1,382.00 1,288.65 1,382.00 1,394.00 1,394.00 1,344.00 1,466.00 1,534.00 1,361.60 1,534.00 1,536.00 1,466.00 1,534.00 1,361.60 1,534.00 1,534.00 1,546.00 1,534.00 1,546.00 1,534.00 1,534.00 1,546.00 1,534.00 1,534.00 1,546.00 1,534.00 1,546.00 1,534.00 1,546.00 1,534.00 1,546.00 1,534.00 1,546.00 1,546.00 1,534.00 1,546.00 1,546.00 1,546.00 1,546.00 1,546.00 1,546.00 1,546.00 1,546.00 1,546.00 1,546.00 1,546.00 1,546.00 1,546.00 1,546.00 1,546.00 1,546.00 1,546.00 1,546.00 1,546.00 1,546.00 1,546.00 1,546.00 1,546.00 1,546.00 1,546.00 1,546.00 1,546.00 1,546.00 1,546.00 1,546.00 1,546.00 1,546.00 1,546.00 1,546.00 1,546.00 1,546.00 1,546.00 1,546.00 1,546.00 1,546.00 1,546.00 1,546.00 1,546.00 1,546.00 1,546.00 1,546.00 1,546.00 1,546.00 1,546.00 1,546.00 1,546.00 1,546.00 1,546.00 1,546.00 1,546.00 1,546.00 1,546.00 1,546.00 1,546.00 1,546.00 1,546.00 1,546.00 1,546.00 1,546.00 1,546.00 1,546.00 1,546.00 1,546.00 1,546.00 1,546.00 1,546.00 1,546.00 1,546.00 1,546.00 1,546.00 1,546.00 1,546.00 1,546.00 1,546.00 1,546.00 1,546.00 1,546.00 1,546.00 1,546.00 1,546.00 1,546.00 1,546.00 1,546.00 1,546.00 1,546.00 1,546.00 1,546.00 1,546.00 1,546.00 1,546.00 1,546.00 1,546.00 1,546.00 1,546.00 1,546.00 1,546.00 1,546.00 1,546.00 1,546.00 1,546.00 1,546.00 1,546.00 1,546.00 1,546.00 1,546.00 1,546.00 1,546.00 1,546.00 1,546.00 1,546.00 1,546.00 1,546.00 1,546.00 1,546.00 1,546.00 1,546.00 1,546.00 1,546.00 1,546.00 1,546.00 1,546.00 1,546.00 1,546.00 1,546.00 1,546.00 1,546.00 1,546.00 1,546.00	4308	Uniforms		3,862.46	4,303.13	4,915.12	4,593.63	4,200.00	4,000.42	4,200.00	4,200.00
1,106.64 1,199.91 1,395.94 1,324.12 1,382.00 1,228.86 1,382.00 1,394.00 1,394.00 1,394.00 1,394.00 1,394.00 1,394.00 1,394.00 1,394.00 1,394.00 1,394.00 1,394.00 1,394.00 1,394.00 1,394.00 1,394.00 1,394.00 1,394.00 1,394.00 1,394.00 1,394.00 1,394.00 1,394.00 1,394.00 1,394.00 1,394.00 1,394.00 1,394.00 1,394.00 1,394.00 1,394.00 1,394.00 1,394.00 1,394.00 1,394.00 1,394.00 1,394.00 1,394.00 1,394.00 1,394.00 1,394.00 1,394.00 1,394.00 1,394.00 1,394.00 1,394.00 1,394.00 1,394.00 1,394.00 1,394.00 1,394.00 1,394.00 1,394.00 1,394.00 1,394.00 1,394.00 1,394.00 1,394.00 1,394.00 1,394.00 1,394.00 1,394.00 1,394.00 1,394.00 1,394.00 1,394.00 1,394.00 1,394.00 1,394.00 1,394.00 1,394.00 1,394.00 1,394.00 1,394.00 1,394.00 1,394.00 1,394.00 1,394.00 1,394.00 1,394.00 1,394.00 1,394.00 1,394.00 1,394.00 1,394.00 1,394.00 1,394.00 1,394.00 1,394.00 1,394.00 1,394.00 1,394.00 1,394.00 1,394.00 1,394.00 1,394.00 1,394.00 1,394.00 1,394.00 1,394.00 1,394.00 1,394.00 1,394.00 1,394.00 1,394.00 1,394.00 1,394.00 1,394.00 1,394.00 1,394.00 1,394.00 1,394.00 1,394.00 1,394.00 1,394.00 1,394.00 1,394.00 1,394.00 1,394.00 1,394.00 1,394.00 1,394.00 1,394.00 1,394.00 1,394.00 1,394.00 1,394.00 1,394.00 1,394.00 1,394.00 1,394.00 1,394.00 1,394.00 1,394.00 1,394.00 1,394.00 1,394.00 1,394.00 1,394.00 1,394.00 1,394.00 1,394.00 1,394.00 1,394.00 1,394.00 1,394.00 1,394.00 1,394.00 1,394.00 1,394.00 1,394.00 1,394.00 1,394.00 1,394.00 1,394.00 1,394.00 1,394.00 1,394.00 1,394.00 1,394.00 1,394.00 1,394.00 1,394.00 1,394.00 1,394.00 1,394.00 1,394.00 1,394.00 1,394.00 1,394.00 1,394.00 1,394.00 1,394.00 1,394.00 1,394.00 1,394.00 1,394.00 1,394.00 1,394.00 1,394.00	4309	Health Savings Account - I	ER Portion	1,300.00	1,300.00	1,988.82	3,900.00	5,000.00	8,700.00	6,300.00	6,300.00
AFLAC Administrative fee - ER Portion 72.00 72.00 72.00 96.89 75.00 57.50 75.00 75.00 75.00 75.00 75.00 75.00 75.00 75.00 75.00 75.00 75.00 75.00 75.00 75.00 75.00 75.00 75.00 75.00 75.00 75.00 75.00 75.00 75.00 75.00 75.00 75.00 75.00 75.00 75.00 75.00 75.00 75.00 75.00 75.00 75.00 75.00 75.00 75.00 75.00 75.00 75.00 75.00 75.00 75.00 75.00 75.00 75.00 75.00 75.00 75.00 75.00 75.00 75.00 75.00 75.00 75.00 75.00 75.00 75.00 75.00 75.00 75.00 75.00 75.00 75.00 75.00 75.00 75.00 75.00 75.00 75.00 75.00 75.00 75.00 75.00 75.00 75.00 75.00 75.00 75.00 75.00 75.00 75.00 75.00 75.00 75.00 75.00 75.00 75.00 75.00 75.00 75.00 75.00 75.00 75.00 75.00 75.00 75.00 75.00 75.00 75.00 75.00 75.00 75.00 75.00 75.00 75.00 75.00 75.00 75.00 75.00 75.00 75.00 75.00 75.00 75.00 75.00 75.00 75.00 75.00 75.00 75.00 75.00 75.00 75.00 75.00 75.00 75.00 75.00 75.00 75.00 75.00 75.00 75.00 75.00 75.00 75.00 75.00 75.00 75.00 75.00 75.00 75.00 75.00 75.00 75.00 75.00 75.00 75.00 75.00 75.00 75.00 75.00 75.00 75.00 75.00 75.00 75.00 75.00 75.00 75.00 75.00 75.00 75.00 75.00 75.00 75.00 75.00 75.00 75.00 75.00 75.00 75.00 75.00 75.00 75.00 75.00 75.00 75.00 75.00 75.00 75.00 75.00 75.00 75.00 75.00 75.00 75.00 75.00 75.00 75.00 75.00 75.00 75.00 75.00 75.00 75.00 75.00 75.00 75.00 75.00 75.00 75.00 75.00 75.00 75.00 75.00 75.00 75.00 75.00 75.00 75.00 75.00 75.00 75.00 75.00 75.00 75.00 75.00 75.00 75.00 75.00 75.00 75.00 75.00 75.00 75.00 75.00 75.00 75.00 75.00 75.00 75.00 75.00 75.00 75.00 75.00 75.00 75.00 75.00 75.00 75.00 75.00 75.00 75.0	4310	ACWA Medical Insurance		117,596.82	142,912.98	166,758.80	145,121.38	136,643.00	135,205.84	136,643.00	167,678.00
1,249.64 1,249.64 1,343.20 1,563.00 1,466.00 1,534.00 1,534.00 1,534.00 1,534.00 1,534.00 1,534.00 1,534.00 1,534.00 1,534.00 1,534.00 1,534.00 1,534.00 1,534.00 1,534.00 1,534.00 1,534.00 1,534.00 1,534.00 1,534.00 1,534.00 1,534.00 1,534.00 1,534.00 1,534.00 1,534.00 1,534.00 1,534.00 1,534.00 1,534.00 1,534.00 1,534.00 1,534.00 1,534.00 1,534.00 1,534.00 1,534.00 1,534.00 1,534.00 1,534.00 1,534.00 1,534.00 1,534.00 1,534.00 1,534.00 1,534.00 1,534.00 1,534.00 1,534.00 1,534.00 1,534.00 1,534.00 1,534.00 1,534.00 1,534.00 1,534.00 1,534.00 1,534.00 1,534.00 1,534.00 1,534.00 1,534.00 1,534.00 1,534.00 1,534.00 1,534.00 1,534.00 1,534.00 1,534.00 1,534.00 1,534.00 1,534.00 1,534.00 1,534.00 1,534.00 1,534.00 1,534.00 1,534.00 1,534.00 1,534.00 1,534.00 1,534.00 1,534.00 1,534.00 1,534.00 1,534.00 1,534.00 1,534.00 1,534.00 1,534.00 1,534.00 1,534.00 1,534.00 1,534.00 1,534.00 1,534.00 1,534.00 1,534.00 1,534.00 1,534.00 1,536.00 1,536.00 1,536.00 1,536.00 1,536.00 1,536.00 1,536.00 1,536.00 1,536.00 1,536.00 1,536.00 1,536.00 1,536.00 1,536.00 1,536.00 1,536.00 1,536.00 1,536.00 1,536.00 1,536.00 1,536.00 1,536.00 1,536.00 1,536.00 1,536.00 1,536.00 1,536.00 1,536.00 1,536.00 1,536.00 1,536.00 1,536.00 1,536.00 1,536.00 1,536.00 1,536.00 1,536.00 1,536.00 1,536.00 1,536.00 1,536.00 1,536.00 1,536.00 1,536.00 1,536.00 1,536.00 1,536.00 1,536.00 1,536.00 1,536.00 1,536.00 1,536.00 1,536.00 1,536.00 1,536.00 1,536.00 1,536.00 1,536.00 1,536.00 1,536.00 1,536.00 1,536.00 1,536.00 1,536.00 1,536.00 1,536.00 1,536.00 1,536.00 1,536.00 1,536.00 1,536.00 1,536.00 1,536.00 1,536.00 1,536.00 1,536.00 1,536.00 1,536.00 1,536.00 1,536.00 1,536.00 1,536.00	4311	Life Insurance		1,106.64	1,199.91	1,395.94	1,324.12	1,382.00	1,228.86	1,382.00	1,394.00
A315 CalPERS Classic ER Contribution 86,117.10 111,209.49 136,145.22 114,288.89 116,675.00 51,902.18 116,675.00 115,824.00 4325 CalPERS PEPRA ER Contribution 4,589.17 5,787.90 7,19.55 15,615.05 21,394.00 18,566.72 21,394.00 20,327.00 4330 Health Savings Account Admin fee - ER Por 35.40 35.40 35.69 37.84 85.44 106.00 100.30 106.00 106.00 4610 Gasoline Expense 6,483.31 4,969.71 7,244.30 8,055.00 6,500.00 3,840.07 6,500.00 6,500.00 4620 Diesel Expense 946.97 627.27 912.80 1,230.53 1,000.00 338.41 1,000.00 1,000.00 4630 Oii & Lubricants 1,620.08 0.00 473.88 828.60 1,500.00 587.22 1,500.00 1,000.00 600.00 600.00 600.00 600.00 600.00 600.00 600.00 600.00 600.00 600.00 600.00 600.00 600.00 600.00 600.00 600.00 600.00 600.00 600.00 600.00 600.00 600.00 600.00 600.00 600.00 600.00 600.00 600.00 600.00 600.00 600.00 600.00 600.00 600.00 600.00 600.00 600.00 600.00 600.00 600.00 600.00 600.00 600.00 600.00 600.00 600.00 600.00 600.00 600.00 600.00 600.00 600.00 600.00 600.00 600.00 600.00 600.00 600.00 600.00 600.00 600.00 600.00 600.00 600.00 600.00 600.00 600.00 600.00 600.00 600.00 600.00 600.00 600.00 600.00 600.00 600.00 600.00 600.00 600.00 600.00 600.00 600.00 600.00 600.00 600.00 600.00 600.00 600.00 600.00 600.00 600.00 600.00 600.00 600.00 600.00 600.00 600.00 600.00 600.00 600.00 600.00 600.00 600.00 600.00 600.00 600.00 600.00 600.00 600.00 600.00 600.00 600.00 600.00 600.00 600.00 600.00 600.00 600.00 600.00 600.00 600.00 600.00 600.00 600.00 600.00 600.00 600.00 600.00 600.00 600.00 600.00 600.00 600.00 600.00 600.00 600.00 600.00 600.00 600.00 600.00 600.00 600.00 600.00 600.00 600.00 600.00 600.00	4313	AFLAC Administrative fee	- ER Portion	72.00	72.00	72.00	96.89	75.00	57.50	75.00	75.00
CalPERS PERRA ER Contribution 4,589.17 5,787.90 7,419.55 15,615.05 21,394.00 18,566.72 21,394.00 20,327.00 24,300 24,500 24,500.00 35.40 35.60 37.84 85.44 106.00 100.30 106.00 106.00 26,500.00 26,500.00 26,500.00 3,840.07 6,500.00 26,500.00 26,500.00 26,500.00 26,500.00 26,500.00 26,500.00 26,500.00 26,500.00 26,500.00 26,500.00 26,500.00 26,500.00 26,500.00 26,500.00 26,500.00 26,500.00 26,500.00 26,500.00 26,500.00 26,500.00 26,500.00 26,500.00 26,500.00 26,500.00 26,500.00 26,500.00 26,500.00 26,500.00 26,500.00 26,500.00 26,500.00 26,500.00 26,500.00 26,500.00 26,500.00 26,500.00 26,500.00 26,500.00 26,500.00 26,500.00 26,500.00 26,500.00 26,500.00 26,500.00 26,500.00 26,500.00 26,500.00 26,500.00 26,500.00 26,500.00 26,500.00 26,500.00 26,500.00 26,500.00 26,500.00 26,500.00 26,500.00 26,500.00 26,500.00 26,500.00 26,500.00 26,500.00 26,500.00 26,500.00 26,500.00 26,500.00 26,500.00 26,500.00 26,500.00 26,500.00 26,500.00 26,500.00 26,500.00 26,500.00 26,500.00 26,500.00 26,500.00 26,500.00 26,500.00 26,500.00 26,500.00 26,500.00 26,500.00 26,500.00 26,500.00 26,500.00 26,500.00 26,500.00 26,500.00 26,500.00 26,500.00 26,500.00 26,500.00 26,500.00 26,500.00 26,500.00 26,500.00 26,500.00 26,500.00 26,500.00 26,500.00 26,500.00 26,500.00 26,500.00 26,500.00 26,500.00 26,500.00 26,500.00 26,500.00 26,500.00 26,500.00 26,500.00 26,500.00 26,500.00 26,500.00 26,500.00 26,500.00 26,500.00 26,500.00 26,500.00 26,500.00 26,500.00 26,500.00 26,500.00 26,500.00 26,500.00 26,500.00 26,500.00 26,500.00 26,500.00 26,500.00 26,500.00 26,500.00 26,500.00 26,500.00 26,500.00 26,500.00 26,500.00 26,500.00 26,500.00 26,500.00 26,500.00 26,500.00 26,500.00 26,500.00 26,500.00 26,500.00	4314	Long Term Disability - Uni	on	1,249.64	1,343.20	1,563.00	1,466.00	1,534.00	1,361.60	1,534.00	1,546.00
Health Savings Account Admin fee - ER Por 35.40 35.69 37.84 85.44 106.00 100.30 106.00 106.00 4610 Gasoline Expense 6,483.31 4,969.71 7,244.30 8,055.00 6,500.00 3,840.07 6,500.00 6,500.00 4620 Diesel Expense 946.97 627.27 912.80 1,230.53 1,000.00 338.41 1,000.00 1,000.00 4630 Oil & Lubricants 1,620.08 0.00 473.88 828.60 1,500.00 587.22 1,500.00 1,500.00 4820 Office Supplies 0.00 689.58 0.00 111.25 600.00 143.11 600.00 600.00 4820 Mobile Equipment 3,459.98 0.00 3,067.93 1,056.66 1,575.00 2,344.11 1,575.00 1,575.00 4820 Primary Equipment 24,150.16 9,859.14 1,108.33 4,222.22 12,000.00 2,100.27 12,000.00 4820 Primary Equipment 24,150.16 9,859.14 1,108.33 4,222.22 12,000.00 2,100.27 12,000.00 4820 Primary Equipment 22,772.32 11,281.82 20,186.68 9,019.51 15,000.00 53,948.15 40,000.00 4820 Primary Equipment 22,772.32 11,281.82 20,186.68 9,019.51 15,000.00 53,948.15 40,000.00 4820 Primary Equipment 22,772.32 11,281.82 20,186.68 9,019.51 15,000.00 53,948.15 40,000.00 4820 Primary Equipment 22,772.32 11,281.82 20,186.68 9,019.51 15,000.00 15,000.00 4820 Primary Equipment 22,772.32 11,281.82 20,186.68 9,019.51 15,000.00 15,000.00 4820 Primary Equipment 22,772.32 11,281.82 20,186.68 9,019.51 15,000.00 15,000.00 4820 Primary Equipment 22,772.32 11,281.82 20,186.68 9,019.51 15,000.00 15,000.00 4820 Primary Equipment 22,772.32 11,281.82 20,186.68 9,019.51 15,000.00 15,000.00 4820 Primary Equipment 22,772.32 11,281.82 20,186.68 9,019.51 15,000.00 15,000.00 4820 Primary Equipment 22,772.32 11,281.82 20,186.68 9,019.51 15,000.00 15,000.00 4820 Primary Equipment 22,000.00 22,000.00 22,000.00 22,000.00 4820 Primary Equipment 22,000.00 22,000.00 22,000.00 2	4315	CalPERS Classic ER Contril	bution	86,117.10	111,209.49	136,145.22	114,288.89	116,675.00	51,902.18	116,675.00	115,824.00
4610 Gasoline Expense 6,483.31 4,969.71 7,244.30 8,055.00 6,500.00 3,840.07 6,500.00 6,500.00 6,500.00 6,500.00 6,500.00 6,500.00 6,500.00 6,500.00 6,500.00 6,500.00 6,500.00 6,500.00 6,500.00 6,500.00 6,500.00 6,500.00 6,500.00 6,500.00 6,500.00 6,500.00 6,500.00 6,500.00 6,500.00 6,500.00 6,500.00 6,500.00 6,500.00 6,500.00 6,500.00 6,500.00 6,500.00 6,500.00 6,500.00 6,500.00 6,500.00 6,500.00 6,500.00 6,500.00 6,500.00 6,500.00 6,500.00 6,500.00 6,500.00 6,500.00 6,500.00 6,500.00 6,500.00 6,500.00 6,500.00 6,500.00 6,500.00 6,500.00 6,500.00 6,500.00 6,500.00 6,500.00 6,500.00 6,500.00 6,500.00 6,500.00 6,500.00 6,500.00 6,500.00 6,500.00 6,500.00 6,500.00 6,500.00 6,500.00 6,500.00 6,500.00 6,500.00 6,500.00 6,500.00 6,500.00 6,500.00 6,500.00 6,500.00 6,500.00 6,500.00 6,500.00 6,500.00 6,500.00 6,500.00 6,500.00 6,500.00 6,500.00 6,500.00 6,500.00 6,500.00 6,500.00 6,500.00 6,500.00 6,500.00 6,500.00 6,500.00 6,500.00 6,500.00 6,500.00 6,500.00 6,500.00 6,500.00 6,500.00 6,500.00 6,500.00 6,500.00 6,500.00 6,500.00 6,500.00 6,500.00 6,500.00 6,500.00 6,500.00 6,500.00 6,500.00 6,500.00 6,500.00 6,500.00 6,500.00 6,500.00 6,500.00 6,500.00 6,500.00 6,500.00 6,500.00 6,500.00 6,500.00 6,500.00 6,500.00 6,500.00 6,500.00 6,500.00 6,500.00 6,500.00 6,500.00 6,500.00 6,500.00 6,500.00 6,500.00 6,500.00 6,500.00 6,500.00 6,500.00 6,500.00 6,500.00 6,500.00 6,500.00 6,500.00 6,500.00 6,500.00 6,500.00 6,500.00 6,500.00 6,500.00 6,500.00 6,500.00 6,500.00 6,500.00 6,500.00 6,500.00 6,500.00 6,500.00 6,500.00 6,500.00 6,500.00 6,500.00 6,500.00 6,500.00 6,500.00 6,500.00 6,500.00 6,500.00 6,500.00 6,500.00 6,500.00 6,500.00 6,500.00 6,500.00 6,500	4325	CalPERS PEPRA ER Contrib	oution	4,589.17	5,787.90	7,419.55	15,615.05	21,394.00	18,566.72	21,394.00	20,327.00
Diesel Expense 946.97 627.27 912.80 1,230.53 1,000.00 338.41 1,000.00 1,000.00 4630 Oil & Lubricants 1,620.08 0.00 473.88 828.60 1,500.00 587.22 1,500.00 1,500.00 4820 Office Supplies 0.00 689.58 0.00 111.25 600.00 143.11 600.00 600.00 4820 Mobile Equipment 3,459.98 0.00 3,067.93 1,056.66 1,575.00 2,344.11 1,575.00 1,575.00 4820 Primary Equipment 24,150.16 9,859.14 1,108.33 4,222.22 12,000.00 2,100.27 12,000.00 12,000.00 4820 Mobile Equipment 24,150.16 9,859.14 1,108.33 4,222.22 12,000.00 2,100.27 12,000.00 12,000.00 4820 Mobile Equipment 7 Tansactions	4330	Health Savings Account Ac	dmin fee - ER Por	35.40	35.69	37.84	85.44	106.00	100.30	106.00	106.00
March Marc	4610	Gasoline Expense		6,483.31	4,969.71	7,244.30	8,055.00	6,500.00	3,840.07	6,500.00	6,500.00
Mobile Equipment 3,459.98 .00 .111.25 .600.00 .143.11 .600.00 .600.00 .600.00 .600.00 .600.00 .600.00 .600.00 .600.00 .600.00 .600.00 .600.00 .600.00 .600.00 .600.00 .600.00 .600.00 .600.00 .600.00 .600.00 .600.00 .600.00 .600.00 .600.00 .600.00 .600.00 .600.00 .600.00 .600.00 .600.00 .600.00 .600.00 .600.00 .600.00 .600.00 .600.00 .600.00 .600.00 .600.00 .600.00 .600.00 .600.00 .600.00 .600.00 .600.00 .600.00 .600.00 .600.00 .600.00 .600.00 .600.00 .600.00 .600.00 .600.00 .600.00 .600.00 .600.00 .600.00 .600.00 .600.00 .600.00 .600.00 .600.00 .600.00 .600.00 .600.00 .600.00 .600.00 .600.00 .600.00 .600.00 .600.00 .600.00 .600.00 .600.00 .600.00 .600.00 .600.00 .600.00 .600.00 .600.00 .600.00 .600.00 .600.00 .600.00 .600.00 .600.00 .600.00 .600.00 .600.00 .600.00 .600.00 .600.00 .600.00 .600.00 .600.00 .600.00 .600.00 .600.00 .600.00 .600.00 .600.00 .600.00 .600.00 .600.00 .600.00 .600.00 .600.00 .600.00 .600.00 .600.00 .600.00 .600.00 .600.00 .600.00 .600.00 .600.00 .600.00 .600.00 .600.00 .600.00 .600.00 .600.00 .600.00 .600.00 .600.00 .600.00 .600.00 .600.00 .600.00 .600.00 .600.00 .600.00 .600.00 .600.00 .600.00 .600.00 .600.00 .600.00 .600.00 .600.00 .600.00 .600.00 .600.00 .600.00 .600.00 .600.00 .600.00 .600.00 .600.00 .600.00 .600.00 .600.00 .600.00 .600.00 .600.00 .600.00 .600.00 .600.00 .600.00 .600.00 .600.00 .600.00 .600.00 .600.00 .600.00 .600.00 .600.00 .600.00 .600.00 .600.00 .600.00 .600.00 .600.00 .600.00 .600.00 .600.00 .600.00 .600.00 .600.00 .600.00 .600.00 .600.00 .600.00 .600.00 .600.00 .600.00 .600.00 .600.00 .600.00 .600.00 .600.00 .600.00 .600.00 .600.00 .600.00 .600.00 .600.00 .600.00	4620	Diesel Expense		946.97	627.27	912.80	1,230.53	1,000.00	338.41	1,000.00	1,000.00
Mobile Equipment 3,459.98 .00 3,067.93 1,056.66 1,575.00 2,344.11 1,575.00 1,575.00	4630	Oil & Lubricants		1,620.08	.00	473.88	828.60	1,500.00	587.22	1,500.00	1,500.00
Primary Equipment 24,150.16 9,859.14 1,108.33 4,222.22 12,000.00 2,100.27 12,000.00 12,000.00	4820	Office Supplies		.00	689.58	.00	111.25	600.00	143.11	600.00	600.00
Budget Transactions Number of Units Cost Per Unit Total Amount Total Amount 1,000.00 12,000.00 12,000.00 12,000.00 12,000.00 12,000.00 12,000.00 12,000.00 12,000.00 12,000.00 12,000.00 12,000.00 12,000.00 12,000.00 12,000.00 12,000.00 12,000.00 12,000.00 12,000.00 12,000.00 12,000.00 12,000.00 12,000.00 12,000.00 12,000.00 12,000.00 12,000.00 12,000.00 12,000.00 12,000.00 12,000.00 12,000.00 12,000.00 12,000.00 12,000.00 12,000.00 12,000.00 12,000.00 12,000.00 12,000.00 12,000.00 12,000.00 12,000.00 12,000.00 12,000.00 12,000.00 12,000.00 12,000.00 12,000.00 12,000.00 12,000.00 12,000.00 12,000.00 12,000.00 12,000.00 12,000.00 12,000.00 12,000.00 12,000.00 12,000.00 12,000.00 12,000.00 12,000.00 12,000.00 12,000.00 12,000.00 12,000.00 12,000.00 12,000.00 12,000.00 12,000.00 12,000.00 12,000.00 12,000.00 12,000.00 12,000.00 12,000.00 12,000.00 12,000.00 12,000.00 12,000.00 12,000.00 12,000.00 12,000.00 12,000.00 12,000.00 12,000.00 12,000.00 12,000.00 12,000.00 12,000.00 12,000.00 12,000.00 12,000.00 12,000.00 12,000.00 12,000.00 12,000.00 12,000.00 12,000.00 12,000.00 12,000.00 12,000.00 12,000.00 12,000.00 12,000.00 12,000.00 12,000.00 12,000.00 12,000.00 12,000.00 12,000.00 12,000.00 12,000.00 12,000.00 12,000.00 12,000.00 12,000.00 12,000.00 12,000.00 12,000.00 12,000.00 12,000.00 12,000.00 12,000.00 12,000.00 12,000.00 12,000.00 12,000.00 12,000.00 12,000.00 12,000.00 12,000.00 12,000.00 12,000.00 12,000.00 12,000.00 12,000.00 12,000.00 12,000.00 12,000.00 12,000.00 12,000.00 12,000.00 12,000.00 12,000.00 12,000.00 12,000.00 12,000.00 12,000.00 12,000.00 12,000.00 12,000.00 12,000.00 12,000.00 12,000.00 12,000.00 12,000.00 12,000.00 12,000.00 12,000.00 12,000.00 12,000.00 1	6012	Mobile Equipment		3,459.98	.00	3,067.93	1,056.66	1,575.00	2,344.11	1,575.00	1,575.00
Level Transaction Number of Units Cost Per Unit Total Amount 1,000.00 12,000.00 12,000.00 12,000.00 12,000.00 12,000.00 12,000.00 12,000.00 12,000.00 12,000.00 12,000.00 12,000.00 12,000.00 12,000.00 12,000.00 12,000.00 12,000.00 12,000.00 12,000.00 12,000.00 12,000.00 12,000.00 12,000.00 12,000.00 12,000.00 12,000.00 12,000.00 12,000.00 12,000.00 12,000.00 12,000.00 12,000.00 12,000.00 12,000.00 12,000.00 12,000.00 12,000.00 12,000.00 12,000.00 12,000.00 12,000.00 12,000.00 12,000.00 12,000.00 12,000.00 12,000.00 12,000.00 12,000.00 12,000.00 12,000.00 12,000.00 12,000.00 12,000.00 12,000.00 12,000.00 12,000.00 12,000.00 12,000.00 12,000.00 12,000.00 12,000.00 12,000.00 12,000.00 12,000.00 12,000.00 12,000.00 12,000.00 12,000.00 12,000.00 12,000.00 12,000.00 12,000.00 12,000.00 12,000.00 12,000.00 12,000.00 12,000.00 12,000.00 12,000.00 12,000.00 12,000.00 12,000.00 12,000.00 12,000.00 12,000.00 12,000.00 12,000.00 12,000.00 12,000.00 12,000.00 12,000.00 12,000.00 12,000.00 12,000.00 12,000.00 12,000.00 12,000.00 12,000.00 12,000.00 12,000.00 12,000.00 12,000.00 12,000.00 12,000.00 12,000.00 12,000.00 12,000.00 12,000.00 12,000.00 12,000.00 12,000.00 12,000.00 12,000.00 12,000.00 12,000.00 12,000.00 12,000.00 12,000.00 12,000.00 12,000.00 12,000.00 12,000.00 12,000.00 12,000.00 12,000.00 12,000.00 12,000.00 12,000.00 12,000.00 12,000.00 12,000.00 12,000.00 12,000.00 12,000.00 12,000.00 12,000.00 12,000.00 12,000.00 12,000.00 12,000.00 12,000.00 12,000.00 12,000.00 12,000.00 12,000.00 12,000.00 12,000.00 12,000.00 12,000.00 12,000.00 12,000.00 12,000.00 12,000.00 12,000.00 12,000.00 12,000.00 12,000.00 12,000.00 12,000.00 12,000.00 12,000.00 12,000.00 12,000.00 12,000.00 12,000	6021	Primary Equipment		24,150.16	9,859.14	1,108.33	4,222.22	12,000.00	2,100.27	12,000.00	12,000.00
Proposed Base 1.0000 12,000.00 12,000.00 12,000.00 12,000.00 12,000.00 12,000.00 12,000.00 12,000.00 12,000.00 12,000.00 12,000.00 12,000.00 12,000.00 12,000.00 12,000.00 12,000.00 12,000.00 12,000.00 12,000.00 12,000.00 12,000.00 12,000.00 12,000.00 12,000.00 12,000.00 12,000.00 12,000.00 12,000.00 12,000.00 12,000.00 12,000.00 12,000.00 12,000.00 12,000.00 12,000.00 12,000.00 12,000.00 12,000.00 12,000.00 12,000.00 12,000.00 12,000.00 12,000.00 12,000.00 12,000.00 12,000.00 12,000.00 12,000.00 12,000.00 12,000.00 12,000.00 12,000.00 12,000.00 12,000.00 12,000.00 12,000.00 12,000.00 12,000.00 12,000.00 12,000.00 12,000.00 12,000.00 12,000.00 12,000.00 12,000.00 12,000.00 12,000.00 12,000.00 12,000.00 12,000.00 12,000.00 12,000.00 12,000.00 12,000.00 12,000.00 12,000.00 12,000.00 12,000.00 12,000.00 12,000.00 12,000.00 12,000.00 12,000.00 12,000.00 12,000.00 12,000.00 12,000.00 12,000.00 12,000.00 12,000.00 12,000.00 12,000.00 12,000.00 12,000.00 12,000.00 12,000.00 12,000.00 12,000.00 12,000.00 12,000.00 12,000.00 12,000.00 12,000.00 12,000.00 12,000.00 12,000.00 12,000.00 12,000.00 12,000.00 12,000.00 12,000.00 12,000.00 12,000.00 12,000.00 12,000.00 12,000.00 12,000.00 12,000.00 12,000.00 12,000.00 12,000.00 12,000.00 12,000.00 12,000.00 12,000.00 12,000.00 12,000.00 12,000.00 12,000.00 12,000.00 12,000.00 12,000.00 12,000.00 12,000.00 12,000.00 12,000.00 12,000.00 12,000.00 12,000.00 12,000.00 12,000.00 12,000.00 12,000.00 12,000.00 12,000.00 12,000.00 12,000.00 12,000.00 12,000.00 12,000.00 12,000.00 12,000.00 12,000.00 12,000.00 12,000.00 12,000.00 12,000.00 12,000.00 12,000.00 12,000.00 12,000.00 12,000.00 12,000.00 12,000.00 12,000.00 12,000.00 12,000.00 12,000.00 1		Budget Transactions									
Proposed Totals \$12,000.00 \$12,000.00 \$12,000.00 \$15,000.00 \$15,000.00 \$15,000.00 \$15,000.00 \$15,000.00 \$15,000.00 \$15,000.00 \$15,000.00 \$15,000.00 \$15,000.00 \$15,000.00 \$15,000.00 \$15,000.00 \$15,000.00 \$15,000.00 \$15,000.00 \$15,000.00 \$15,000.00 \$15,000.00 \$15,000.00 \$15,000.00 \$15,000.00 \$15,000.00 \$15,000.00 \$15,000.00 \$15,000.00 \$15,000.00 \$15,000.00 \$15,000.00 \$15,000.00 \$15,000.00 \$15,000.00 \$15,000.00 \$15,000.00 \$15,000.00 \$15,000.00 \$15,000.00 \$15,000.00 \$15,000.00 \$15,000.00 \$15,000.00 \$15,000.00 \$15,000.00 \$15,000.00 \$15,000.00 \$15,000.00 \$15,000.00 \$15,000.00 \$15,000.00 \$15,000.00 \$15,000.00 \$15,000.00 \$15,000.00 \$15,000.00 \$15,000.00 \$15,000.00 \$15,000.00 \$15,000.00 \$15,000.00 \$15,000.00 \$15,000.00 \$15,000.00 \$15,000.00 \$15,000.00 \$15,000.00 \$15,000.00 \$15,000.00 \$15,000.00 \$15,000.00 \$15,000.00 \$15,000.00 \$15,000.00 \$15,000.00 \$15,000.00 \$15,000.00 \$15,000.00 \$15,000.00 \$15,000.00 \$15,000.00 \$15,000.00 \$15,000.00 \$15,000.00 \$15,000.00 \$15,000.00 \$15,000.00 \$15,000.00 \$15,000.00 \$15,000.00 \$15,000.00 \$15,000.00 \$15,000.00 \$15,000.00 \$15,000.00 \$15,000.00 \$15,000.00 \$15,000.00 \$15,000.00 \$15,000.00 \$15,000.00 \$15,000.00 \$15,000.00 \$15,000.00 \$15,000.00 \$15,000.00 \$15,000.00 \$15,000.00 \$15,000.00 \$15,000.00 \$15,000.00 \$15,000.00 \$15,000.00 \$15,000.00 \$15,000.00 \$15,000.00 \$15,000.00 \$15,000.00 \$15,000.00 \$15,000.00 \$15,000.00 \$15,000.00 \$15,000.00 \$15,000.00 \$15,000.00 \$15,000.00 \$15,000.00 \$15,000.00 \$15,000.00 \$15,000.00 \$15,000.00 \$15,000.00 \$15,000.00 \$15,000.00 \$15,000.00 \$15,000.00 \$15,000.00 \$15,000.00 \$15,000.00 \$15,000.00 \$15,000.00 \$15,000.00 \$15,000.00 \$15,000.00 \$15,000.00 \$15,000.00 \$15,000.00 \$15,000.00 \$15,000.00 \$15,000.00 \$15,000.00 \$15,000.00 \$15,000.00 \$15,000.00 \$15,000.00		Level	Transaction					Number of Units	Cost Per Unit	Total Amount	
Secondary Equipment 22,772.32 11,281.82 20,186.68 9,019.51 15,000.00 53,948.15 40,000.00 15,000.00 Budget Transactions Number of Units Cost Per Unit Total Amount		Proposed	Base					1.0000	12,000.00	12,000.00	
Budget Transactions Level Transaction Number of Units Cost Per Unit Total Amount Proposed Base 1.0000 15,000.00 Proposed Totals \$15,000.00									Proposed Totals	\$12,000.00	
LevelTransactionNumber of UnitsCost Per UnitTotal AmountProposedBase1.000015,000.0015,000.00Proposed Totals\$15,000.00	6022	Secondary Equipment		22,772.32	11,281.82	20,186.68	9,019.51	15,000.00	53,948.15	40,000.00	15,000.00
Proposed Base 1.0000 15,000.00 15,000.00 Proposed Totals \$15,000.00 \$15,000.00		Budget Transactions									
Proposed Totals \$15,000.00		Level	Transaction					Number of Units	Cost Per Unit	Total Amount	
		Proposed	Base					1.0000	15,000.00	15,000.00	
									Proposed Totals	\$15,000.00	
	6023	Filter Equipment - Building	J	3,429.60	1,926.39	4,030.92	4,201.78	6,000.00	4,372.67	6,000.00	6,000.00



Account	Account Description		2020 Actual Amount	2021 Actual Amount	2022 Actual Amount	2023 Actual Amount	2024 Adopted Budget	2024 Actual Amount	2024 Estimated Amount	2025 Adopted
Fund 10	- Sewer Fund									
Depar 6030	tment 16 - Heavy Maintenand Service Contracts	ce	6,000.00	9,091.00	7,150.00	7,000.00	6,700.00	7,000.00	6,700.00	6,700.00
	Budget Transactions Level Proposed Proposed	Transaction Centrifuge Maintenance (p Landscaping Contract (place					Number of Units 1.0000 1.0000	Cost Per Unit 25.00 25.00 Proposed Totals	Total Amount 25.00 25.00 \$50.00	
6041	Buildings		18,929.06	9,648.37	40,115.55	47,844.71	16,300.00	38,448.44	20,000.00	17,000.00
	Budget Transactions <i>Level</i> Proposed	Transaction Base					Number of Units 1.0000	Cost Per Unit 16,300.00 Proposed Totals	Total Amount 16,300.00 \$16,300.00	
6042	Grounds & Maintenance		8,042.54	5,421.85	13,033.84	19,035.80	15,000.00	24,615.39	20,000.00	11,100.00
	Comments Level Chief Financial Officer	Comment Removed Tahoe Outdoor I	Living							
	Budget Transactions <i>Level</i> Proposed	Transaction Base					Number of Units 1.0000	Cost Per Unit 11,100.00 Proposed Totals	7otal Amount 11,100.00 \$11,100.00	
6047 6051 6056 6071	Force Mains Pump Stations Radio Repairs - Replacement Shop Supplies		1,285.09 395.14 .00 17,402.88	809.86 .00 .00 15,391.89	(1,438.62) 12.20 .00 23,423.57	7,876.47 331.36 .00 32,207.22	7,500.00 500.00 500.00 21,000.00	5,259.56 810.94 .00 27,318.76	15,000.00 600.00 500.00 21,000.00	7,500.00 500.00 500.00 18,000.00
	Comments Level Base	Comment Removed 1x Plant Air Com	npressor \$3,000							
	Budget Transactions Level Proposed	Transaction Base					Number of Units 1.0000	Cost Per Unit 18,000.00 Proposed Totals	Total Amount 18,000.00 \$18,000.00	
6073 6075	Small Tools Safety Equipment - Physicals		1,258.37 1,742.89	7,362.59 1,904.36	6,910.32 409.80	7,159.48 1,921.35	3,500.00 4,000.00	18,959.87 1,295.12	3,500.00 4,000.00	7,000.00 4,000.00



Account	Account Description		2020 Actual Amount	2021 Actual Amount	2022 Actual Amount	2023 Actual Amount	2024 Adopted Budget	2024 Actual Amount	2024 Estimated Amount	2025 Adopted
Fund 10	- Sewer Fund									
Depar 6200	tment 16 - Heavy Maintenanc Travel - Meetings - Education	e	694.59	54.00	1,457.74	11,332.27	2,800.00	177.72	2,800.00	13,575.00
	Budget Transactions Level Proposed Proposed Proposed Proposed	Transaction Certified Crane Operator Certified Welder Certificatio CWEA Safety Day Misc	n				Number of Units 2.0000 2.0000 8.0000 1.0000	Cost Per Unit 1,800.00 4,500.00 100.00 175.00 Proposed Totals	7otal Amount 3,600.00 9,000.00 800.00 175.00 \$13,575.00	
6250	Dues - Memberships - Certificat	ion	1,943.50	3,050.90	1,684.54	2,247.00	2,700.00	2,736.66	2,700.00	2,700.00
	Budget Transactions Level Proposed Proposed	Transaction CWEA DMV Commercial Driver Lice	ense (Placeholder)				Number of Units 8.0000 1.0000	Cost Per Unit 150.00 25.00 Proposed Totals	Total Amount 1,200.00 25.00 \$1,225.00	
6520	Supplies		.00	.00	361.96	198.92	150.00	30.54	150.00	150.00
6653	Biosolids Equipment - Building		4,333.39	6,765.85	21,058.52	19,848.89	7,500.00	33,565.41	25,000.00	15,000.00
	Comments Level Accounting Manager	Comment Price Increases								
7561	Bypass Hose		.00	.00	.00	.00	.00	6,774.93	6,775.00	.00
7563	Blower Building Air Compressor		.00	.00	.00	.00	.00	7,548.50	7,550.00	.00
8196	Rebuild Biosolids Sludge Pump		.00	.00	.00	8,401.47	12,000.00	.00	12,000.00	.00
8197	Replace Roll Up Door		.00	.00	.00	.00	.00	.00	12,000.00	.00
8271	Replace 10" Filter Valve		.00	.00	.00	.00	8,000.00	.00	.00	.00
8273	Replace Scum Pump		.00	.00	.00	7,912.56	15,000.00	.00	.00	.00
8336	ERB Repairs		.00	.00	.00	.00	15,000.00	.00	30,000.00	.00
8337	Pond 2 SUMP Pump		.00	.00	.00	7,685.86	.00	.00	12,314.00	.00
8338	Final/Secondary Pump Rebuilds	i	.00	.00	.00	.00	20,000.00	.00	40,000.00	.00
8340	Replace Rollup Door		.00	.00	.00	.00	12,000.00	.00	.00	.00
8343	Rebuild Liners for Sludge Auger	rs .	.00	.00	.00	.00	.00	.00	20,000.00	.00
8398	New Filter Valves		.00	.00	.00	.00	16,000.00	.00	21,700.00	.00
8429	Replace A-Line Air Compressor		.00	.00	.00	.00	15,000.00	8,597.46	.00	.00
8430	Bio Scrubber Media Replacemen	nt	.00	.00	.00	.00	20,000.00	.00	20,000.00	.00
8431	Mist. Eliminator Media		.00	.00	.00	.00	20,000.00	.00	20,000.00	.00
8432	South Road Gate		.00	.00	.00	.00	40,000.00	.00	40,000.00	.00
8433	Engine Drive Welder		.00	.00	.00	.00	30,000.00	16,726.70	30,000.00	.00
8434	E.P. Station Roof		.00	.00	.00	.00	60,000.00	.00	60,000.00	.00



Account	Account Description	2020 Actual Amount	2021 Actual Amount	2022 Actual Amount	2023 Actual Amount	2024 Adopted Budget	2024 Actual Amount	2024 Estimated Amount	2025 Adopted
	- Sewer Fund	Amount	Amount	Amount	Amount	Duaget	Amount	Amount	2023 Adopted
	tment 16 - Heavy Maintenance								
8435	Bio Scrubber Chem. Pumps	.00	.00	.00	.00	25,000.00	.00	25,000.00	.00
8436	10" Valve - Final Valve Deck	.00	.00	.00	.00	8,000.00	10,436.52	10,500.00	.00
8437	16" Backwash Supply	.00	.00	.00	.00	16,000.00	.00	16,000.00	.00
8438	ERB Repair Welder	.00	.00	.00	.00	10,000.00	.00	10,000.00	.00
8471	Centrifuge Rebuild	.00	.00	.00	.00	50,000.00	.00	50,000.00	.00
8472	New Scum Pump	.00	.00	.00	.00	30,000.00	.00	30,000.00	.00
8487	Replace #3 Water Pump	.00	.00	.00	.00	20,000.00	.00	.00	.00
8488	Mobile Office Space - Trailer	.00	.00	.00	.00	100,000.00	.00	25,000.00	.00
	Department 16 - Heavy Maintenance Totals	\$866,298.83	\$986,116.22	\$1,140,676.18	\$1,212,777.59	\$1,782,899.00	\$1,134,376.84	\$1,802,356.00	\$1,312,841.00



Account	Account Description	2020 Actual Amount	2021 Actual Amount	2022 Actual Amount	2023 Actual Amount	2024 Adopted Budget	2024 Actual Amount	2024 Estimated Amount	2025 Adopted
	- Sewer Fund	Amount	Amount	Amount	Amount	Duaget	Amount	Amount	2023 Adopted
	tment 18 - District Operations								
4101	Regular Salaries - Wages	.00	.00	.00	.00	.00	10,996.44	.00	101,597.00
4301	FICA Taxes	.00	.00	.00	.00	.00	869.12	.00	6,670.00
4302	Dental Self Insured	.00	.00	.00	.00	.00	78.87	.00	925.00
4304	Vision	.00	.00	.00	.00	.00	12.10	.00	142.00
4305	Retirement Health Savings Account	.00	.00	.00	.00	.00	164.16	.00	1,926.00
4306	Workers Compensation	.00	.00	.00	.00	.00	92.11	.00	782.00
4310	ACWA Medical Insurance	.00	.00	.00	.00	.00	737.78	.00	14,336.00
4311	Life Insurance	.00	.00	.00	.00	.00	25,44	.00	258.00
4312	Long Term Disability - Management	.00	.00	.00	.00	.00	113.32	.00	586.00
4315	CalPERS Classic ER Contribution	.00	.00	.00	.00	.00	.00	.00	28,023.00
4325	CalPERS PEPRA ER Contribution	.00	.00	.00	.00	.00	806.29	.00	.00
4330	Health Savings Account Admin fee - ER Por	.00	.00	.00	.00	.00	1.51	.00	.00
4405	Contractual Services	.00	.00	.00	.00	.00	.00	.00	500.00
4610	Gasoline Expense	.00	.00	.00	.00	.00	42.48	.00	500.00
4820	Office Supplies	.00	.00	.00	.00	.00	2,267.04	.00	500.00
6030	Service Contracts	.00	.00	.00	.00	.00	.00	.00	500.00
6042	Grounds & Maintenance	.00	.00	.00	.00	.00	.00	.00	500.00
6075	Safety Equipment - Physicals	.00	.00	.00	.00	.00	.00	.00	500.00
6200	Travel - Meetings - Education	.00	.00	.00	.00	.00	32.23	.00	100.00
6250	Dues - Memberships - Certification	.00	.00	.00	.00	.00	.00	.00	100.00
6650	Regulatory Operating Permits	.00	.00	.00	.00	.00	.00	.00	1,000.00
	Department 18 - District Operations Totals	\$0.00	\$0.00	\$0.00	\$0.00	\$0.00	\$16,238.89	\$0.00	\$159,445.00



Account	Account Description		2020 Actual Amount	2021 Actual Amount	2022 Actual Amount	2023 Actual Amount	2024 Adopted Budget	2024 Actual Amount	2024 Estimated Amount	2025 Adopted
	- Sewer Fund		7 in localite	Autoure	7 tilloune	7 illiodite	Daaget	741104116	Amount	2023 / dopted
Depar	tment 20 - Field Operations									
4101	Regular Salaries - Wages		75,305.53	83,835.63	103,239.59	81,852.10	95,197.00	86,109.77	95,197.00	96,745.00
4301	FICA Taxes		6,384.56	5,650.57	7,095.73	5,308.66	6,347.00	6,391.01	6,347.00	6,756.00
4302	Dental Self Insured		694.85	708.34	1,026.39	901.79	853.00	751.92	853.00	925.00
4304	Vision		140.30	143.88	151.94	148.70	142.00	121.06	142.00	142.00
4305	Retirement Health Savings Acc	count	1,237.16	1,392.47	1,551.09	1,555.79	1,486.00	1,407.83	1,486.00	1,787.00
4306	Workers Compensation		443.98	446.08	491.19	1,097.04	742.00	390.88	742.00	745.00
4310	ACWA Medical Insurance		11,292.27	11,461.88	11,800.86	10,665.47	9,660.00	8,631.88	9,660.00	10,819.00
4311	Life Insurance		207.61	232.72	256.79	260.97	240.00	226.65	240.00	258.00
4312	Long Term Disability - Manage	ement	471.78	622.70	552.45	575.25	564.00	1,006.60	564.00	586.00
4315	CalPERS Classic ER Contribution	n	15,257.86	18,252.61	22,686.50	26,744.70	26,450.00	11,575.76	26,450.00	25,994.00
4480	Legal-Regular		.00	.00	.00	.00	250.00	.00	250.00	250.00
4610	Gasoline Expense		.00	266.02	1,027.27	1,168.51	500.00	594.78	500.00	500.00
4820	Office Supplies		198.67	544.91	1,093.53	484.48	500.00	154.11	500.00	500.00
6075	Safety Equipment - Physicals		.00	83.19	.00	.00	100.00	224.39	100.00	100.00
6200	Travel - Meetings - Education		167.16	37.28	235.31	505.91	50.00	177.39	50.00	50.00
6250	Dues - Memberships - Certifica	ation	291.00	307.13	353.00	412.00	175.00	329.00	300.00	371.00
	Budget Transactions									
	Level	Transaction					Number of Units	Cost Per Unit	Total Amount	
	Proposed	C3 Ticket					1.0000	150.00	150.00	
	Proposed	CWEA Annual					1.0000	221.00	221.00	
								Proposed Totals	\$371.00	
6520	Supplies		34.05	16.13	10.68	26.57	100.00	.18	100.00	100.00
6650	Regulatory Operating Permits		24,184.41	98,807.88	93,075.91	98,755.74	98,600.00	98,013.75	98,600.00	102,300.00
	Budget Transactions									
	Level	Transaction					Number of Units	Cost Per Unit	Total Amount	
	Proposed	El Dorado County Air Quality					1.0000	34,800.00	34,800.00	
	Proposed	Misc/Escalator					1.0000	2,500.00	2,500.00	
	Proposed	USFS SUP (actual 2023 billing	g)				1.0000	65,000.00	65,000.00	
								Proposed Totals	\$102,300.00	
	Department 20 - Fie	eld Operations Totals	\$136,311.19	\$222,809.42	\$244,648.23	\$230,463.68	\$241,956.00	\$216,106.96	\$242,081.00	\$248,928.00



Account	Account Description		2020 Actual Amount	2021 Actual Amount	2022 Actual Amount	2023 Actual Amount	2024 Adopted Budget	2024 Actual Amount	2024 Estimated Amount	2025 Adopted
	- Sewer Fund									
Depart	ment 22 - Underground Rep	air - Sewer								
4101	Regular Salaries - Wages		823,936.87	818,053.51	712,333.31	713,683.99	850,491.00	638,883.42	850,491.00	875,450.00
4102	Wages Overtime		22,147.19	13,266.80	20,676.88	16,176.08	25,000.00	9,011.06	25,000.00	25,000.00
4103	Wages Double Time		2,369.14	2,449.54	4,256.41	4,022.74	2,000.00	2,579.66	2,100.00	2,000.00
4201	Wages - Part Time		28,501.32	4,337.28	22,254.77	45,943.94	54,000.00	15,166.06	54,000.00	54,000.00
4202	Wages - Part Time Overtime		67.51	.00	452.70	700.82	300.00	241.28	600.00	300.00
4301	FICA Taxes		66,801.21	66,996.67	65,229.63	47,596.01	71,282.00	51,990.25	71,282.00	73,191.00
4302	Dental Self Insured		14,582.77	14,107.84	18,315.02	15,003.48	17,059.00	13,628.40	17,059.00	18,506.00
4304	Vision		2,971.45	2,864.53	2,755.37	2,483.98	2,839.00	2,195.97	2,839.00	2,839.00
4305	Retirement Health Savings Acc	count	14,953.61	14,438.87	13,888.78	12,520.59	14,311.00	11,583.95	14,311.00	16,028.00
4306	Workers Compensation		18,893.72	16,336.53	14,909.02	33,082.12	25,450.00	11,816.11	25,450.00	25,856.00
4308	Uniforms		4,076.47	3,244.56	2,944.27	2,622.42	3,700.00	2,133.36	3,700.00	3,700.00
4309	Health Savings Account - ER P	ortion	1,300.00	2,600.00	5,411.18	2,400.00	2,400.00	2,600.00	1,300.00	1,300.00
4310	ACWA Medical Insurance		244,776.16	216,335.23	223,897.70	226,835.66	250,710.00	170,153.95	250,710.00	240,649.00
4311	Life Insurance		2,059.32	1,981.17	1,925.11	1,757.46	2,009.00	1,535.88	2,009.00	1,985.00
4314	Long Term Disability - Union		2,031.98	2,028.20	2,124.04	1,934.60	2,154.00	1,663.43	2,154.00	2,138.00
4315	CalPERS Classic ER Contributio	n	119,578.48	110,084.81	83,471.96	76,314.38	80,404.00	26,565.20	80,404.00	59,893.00
4325	CalPERS PEPRA ER Contributio	n	15,113.22	23,209.42	30,721.47	31,648.14	41,114.00	32,553.20	41,114.00	45,751.00
4330	Health Savings Account Admin	fee - ER Por	11.80	55.40	67.31	22.71	35.00	26.55	35.00	35.00
4405	Contractual Services		.00	4,042.38	1,747.24	.00	5,025.00	.00	5,025.00	5,025.00
	Budget Transactions									
	Level	Transaction		0 1:			Number of Units	Cost Per Unit	Total Amount	
	Proposed	Pipe Assessment Certific	ation Program (PACP)	Coding			1.0000	25.00	25.00	
	Proposed	Sewer AI	I + F)/2.4)				1.0000	5,000.00	5,000.00	
	Proposed	TV Truck Cert (every 3y	rs, Last FY24)				1.0000	25.00 Proposed Totals	25.00 \$5,050.00	
4520	Miscellaneous Liability Claims		5,822.00	.00	.00	11,542.52	2,500.00	.00	2,500.00	2,500.00
4610	Gasoline Expense		13,295.07	10,757.35	16,721.37	18,953.86	13,000.00	6,024.24	13,000.00	13,000.00
4620	Diesel Expense		27,358.82	24,697.26	37,940.50	50,506.21	25,000.00	27,574.96	32,000.00	25,000.00
4820	Office Supplies		955.10	391.07	706.78	639.26	1,500.00	762.97	1,500.00	1,500.00
6012	Mobile Equipment		.00	.00	127.56	.00	300.00	.00	300.00	300.00
6030	Service Contracts		.00	800.00	.00	.00	800.00	.00	800.00	800.00
	Budget Transactions									
	Level	Transaction					Number of Units	Cost Per Unit	Total Amount	
	Proposed	Infosense SL Rat					1.0000	800.00	800.00	
	,							Proposed Totals	\$800.00	
6043	Caltrans - City - County - Impr	ovements	.00	.00	.00	.00	15,000.00	.00	15,000.00	15,000.00







Account	Account Description		2020 Actual Amount	2021 Actual Amount	2022 Actual Amount	2023 Actual Amount	2024 Adopted Budget	2024 Actual Amount	2024 Estimated Amount	2025 Adopted
Fund 10	- Sewer Fund									
Depar 6047	tment 22 - Underground Rep Force Mains	air - Sewer	10,550.79	.00	.00	.00	20,000.00	.00	20,000.00	20,000.00
	Budget Transactions Level Proposed	Transaction Inspection Ports					Number of Units 1.0000	Cost Per Unit 20,000.00 Proposed Totals	Total Amount 20,000.00 \$20,000.00	
6052	Pipe - Covers & Manholes		65,844.24	49,269.70	42,007.76	76,396.24	100,000.00	45,205.89	100,000.00	100,000.00
	Comments Level Base Accounting Manager	Comment Removed 1x Sewer Easem Added 1x Easement Access								
	Budget Transactions Level Proposed Proposed Proposed	Transaction 1x Easement Access Base dana-net CC Charges					Number of Units 1.0000 1.0000 12.0000	Cost Per Unit 25,000.00 74,880.00 10.00 Proposed Totals	Total Amount 25,000.00 74,880.00 120.00 \$100,000.00	
6055	Infiltration & Inflow		130,235.73	26,739.23	129,962.64	107,429.88	181,000.00	54,529.70	181,000.00	181,000.00
	Budget Transactions Level Proposed Proposed Proposed Proposed Proposed Proposed	Transaction Base I&I budget Hadronex-Smart cover mai Sewer Root Control Sewer Spot Repairs TV Truck Repairs	intenance & monitori	ng			Number of Units 1.0000 1.0000 1.0000 1.0000 1.0000	Cost Per Unit 15,000.00 20,000.00 25,000.00 116,000.00 5,000.00 Proposed Totals	Total Amount 15,000.00 20,000.00 25,000.00 116,000.00 5,000.00 \$181,000.00	
6056 6071 6073 6075 6083 6200	Radio Repairs - Replacement Shop Supplies Small Tools Safety Equipment - Physicals Standby Accommodations Travel - Meetings - Education		.00 6,369.32 2,226.83 3,306.67 .00 5,466.45	.00 5,738.23 11.84 3,280.14 4,050.00 2,538.30	.00 5,562.97 1,284.19 2,049.88 6,370.00 6,229.03	.00 6,164.11 199.95 24,140.62 3,280.00 9,490.43	500.00 7,000.00 4,000.00 7,000.00 3,000.00 11,640.00	.00 5,090.28 147.19 3,164.88 .00 5,814.52	500.00 7,000.00 4,000.00 7,000.00 3,000.00 11,640.00	500.00 7,000.00 4,000.00 7,000.00 3,000.00 1,765.00
	Budget Transactions Level Proposed Proposed	Transaction CEU's Commercial Driving Trainin	ng				Number of Units 1.0000 2.0000	Cost Per Unit 140.00 800.00	Total Amount 140.00 1,600.00	



Account	Account Description		2020 Actual Amount	2021 Actual Amount	2022 Actual Amount	2023 Actual Amount	2024 Adopted Budget	2024 Actual Amount	2024 Estimated Amount	2025 Adopted
	- Sewer Fund		Amount	Amount	Amount	Amount	Duaget	Amount	Amount	2023 Adopted
Depar	tment 22 - Underground Re	pair - Sewer								
	Proposed	Trenches/Confined Space	s (every 3yrs, last F	Y24)			1.0000	25.00	25.00	
								Proposed Totals	\$1,765.00	
6250	Dues - Memberships - Certific	cation	3,366.00	4,932.66	10,556.00	2,925.00	14,000.00	4,108.37	14,000.00	14,000.00
	Budget Transactions									
	Level	Transaction					Number of Units	Cost Per Unit	Total Amount	
	Proposed	CA DMV Renewals					1.0000	100.00	100.00	
	Proposed	CWEA					1.0000	3,900.00	3,900.00	
	Proposed	NASSCO (Last FY22, nex	t FY25)				1.0000	10,000.00	10,000.00	
								Proposed Totals	\$14,000.00	
6310	Telephone		4,277.95	3,486.99	3,139.11	2,201.27	4,000.00	1,685.97	4,000.00	4,000.00
6360	Propane		17.41	14.34	37.15	14.65	150.00	117.40	150.00	150.00
6520	Supplies		18.26	1,422.00	125.39	.00	400.00	.00	400.00	400.00
	Budget Transactions									
	Level	Transaction					Number of Units	Cost Per Unit	Total Amount	
	Proposed	Retirement Gifts & Parties	5				1.0000	400.00	400.00	
	·							Proposed Totals	\$400.00	
6648	Construction & Excavation Pe	ermit	.00	.00	.00	.00	5,000.00	.00	5,000.00	5,000.00
7071	IBAK Portable Camera System	n	113,060.10	.00	.00	.00	.00	5,922.27	.00	.00
8261	Smart Cover		.00	.00	.00	31,980.60	18,000.00	.00	18,000.00	18,000.00
	Comments									
	Level	Comment								
	Chief Financial Officer	3/yr @ \$6k a piece								
8394	Replace Hydraulic Jackhamm	er	.00	.00	.00	.00	.00	.00	5,000.00	.00
8395	Confined Space Equipment		.00	.00	.00	.00	10,000.00	.00	17,500.00	.00
8396	Replace Stand Alone Lateral (Camera	.00	.00	.00	.00	.00	28,665.52	29,000.00	.00
8397	Replace TV Cable		.00	.00	.00	.00	.00	.00	12,000.00	.00
8440	Line Locator		.00	.00	.00	.00	6,500.00	.00	6,500.00	.00
8517	Hydro Nozzles		.00	.00	.00	.00	.00	.00	.00	12,000.00
8518	Upgrade TV Truck		.00	.00	.00	.00	.00	1,391.93	.00	200,000.00
De	partment 22 - Underground	Repair - Sewer Totals	\$1,776,342.96	\$1,454,561.85	\$1,490,202.50	\$1,580,613.72	\$1,900,573.00	\$1,184,533.82	\$1,960,373.00	\$2,089,561.00



Account	Account Description	2020 Actual Amoun		2022 Actual Amount	2023 Actual Amount	2024 Adopted Budget	2024 Actual Amount	2024 Estimated Amount	2025 Adopted
	- Sewer Fund								
Depart	ment 26 - Pumps								
4101	Regular Salaries - Wages	511,885.36	477,538.39	524,705.27	475,468.87	567,872.00	384,557.03	510,000.00	514,848.00
4102	Wages Overtime	26,054.72	24,589.03	34,734.37	35,556.54	32,500.00	20,249.55	25,000.00	25,000.00
4103	Wages Double Time	5,414.39	4,989.32	6,735.74	7,834.02	5,500.00	4,710.42	5,500.00	5,500.00
4201	Wages - Part Time	11,455.68	.00	.00	3,063.84	19,500.00	16,008.56	20,000.00	20,000.00
4202	Wages - Part Time Overtime	.00.	.00	.00	.00	1,000.00	8.21	.00	.00
4301	FICA Taxes	41,136.83	36,683.45	46,540.54	44,342.61	47,917.00	33,054.85	47,917.00	43,249.00
4302	Dental Self Insured	8,333.74	7,953.73	10,978.93	9,835.39	10,236.00	7,797.29	10,236.00	10,179.00
4303	Unemployment Insurance	2,970.50	1,084.25	1,966.12	.00	.00	.00	.00	.00
4304	Vision	1,680.72	2 1,607.64	1,617.48	1,621.04	1,704.00	1,254.00	1,704.00	1,562.00
4305	Retirement Health Savings Acco	ount 8,461.10	8,103.50	8,153.29	8,170.86	8,587.00	6,632.57	8,587.00	8,816.00
4306	Workers Compensation	12,648.42	10,853.06	10,540.13	25,606.86	19,863.00	8,743.54	19,863.00	17,546.00
4308	Uniforms	3,061.22	4,095.57	2,998.37	2,999.33	3,350.00	2,901.67	3,350.00	3,350.00
4309	Health Savings Account - ER Po	rtion 3,700.08	6,399.29	6,386.20	10,259.94	6,300.00	5,076.87	5,000.00	5,000.00
4310	ACWA Medical Insurance	150,393.85	146,379.69	139,621.09	126,605.92	130,751.00	97,285.41	130,751.00	136,904.00
4311	Life Insurance	1,161.50	1,136.47	1,138.54	1,140.39	1,199.00	881.26	1,199.00	1,099.00
4313	AFLAC Administrative fee - ER F	Portion .00	.00	.00	.00	.00	6.06	.00	.00
4314	Long Term Disability - Union	1,115.51	1,372.92	1,185.17	1,244.51	1,313.00	1,929.90	1,313.00	1,213.00
4315	CalPERS Classic ER Contribution	60,574.81	L 55,584.57	52,691.66	56,020.51	58,861.00	25,935.12	58,861.00	57,767.00
4325	CalPERS PEPRA ER Contribution	13,873.11	20,455.30	20,496.12	22,655.67	26,511.00	16,097.97	26,511.00	21,083.00
4330	Health Savings Account Admin f	fee - ER Por 57.96	78.53	94.70	102.58	106.00	62.76	106.00	71.00
4610	Gasoline Expense	10,488.85	8,333.59	14,524.29	16,635.70	9,500.00	8,454.09	9,500.00	9,500.00
4620	Diesel Expense	7,723.05	945.21	10,318.00	5,849.82	4,500.00	419.24	4,500.00	4,500.00
4630	Oil & Lubricants	243.41	.00	126.36	.00	550.00	75.00	550.00	550.00
4740	Carbon	4,725.22	2 10,794.71	.00	.00	12,000.00	11,970.70	12,000.00	12,000.00
4820	Office Supplies	912.13	184.15	639.60	3,825.86	700.00	723.73	700.00	700.00
6012	Mobile Equipment	1,410.79	537.24	248.37	431.45	500.00	473.20	500.00	500.00
6041	Buildings	9,733.35	2,017.28	9,659.11	5,704.47	1,000.00	12,147.70	5,000.00	6,000.00
6042	Grounds & Maintenance	271.52	81,964.98	25,455.36	5,027.29	25,000.00	1,063.20	25,000.00	25,000.00
	Budget Transactions								
	Level	Transaction				Number of Units	Cost Per Unit	Total Amount	
	Proposed	Permanent Increase - Station Work				1.0000	25,000.00	25,000.00	
	,						Proposed Totals	\$25,000.00	
6047	Force Mains	.00.	.00	.00	.00	25.00	.00	25.00	25.00
	Budget Transactions								
	Level	Transaction				Number of Units	Cost Per Unit	Total Amount	
	Proposed	Additional Access Points (placeholder)				1.0000	25.00	25.00	
							Proposed Totals	\$25.00	



Account	Account Description		Actual Amount	2021 Actual Amount	2022 Actual Amount	2023 Actual Amount	2024 Adopted Budget	2024 Actual Amount	2024 Estimated Amount	2025 Adopted
	- Sewer Fund									
Depart 6048 6051	ment 26 - Pumps Luther Pass Pump Station Pump Stations	,	931.24 099.25	11,178.41 18,689.39	126,264.58 35,208.55	243,293.23 41,717.34	15,000.00 34,000.00	8,323.87 21,790.36	15,000.00 34,000.00	15,000.00 34,000.00
	Budget Transactions <i>Level</i> Proposed Proposed	Transaction Annual Crane Insp, Maint & Cert Base Budget					Number of Units 1.0000 1.0000	Cost Per Unit 3,425.00 30,575.00 Proposed Totals	Total Amount 3,425.00 30,575.00 \$34,000.00	
6056	Radio Repairs - Replacement		.00	.00	.00	.00	275.00	.00	275.00	275.00
6071	Shop Supplies	17,	421.04	14,912.75	18,031.59	15,613.02	15,000.00	11,990.56	15,000.00	15,000.00
6073	Small Tools	3,	729.26	7,411.00	4,600.93	4,992.71	4,050.00	6,296.46	5,000.00	4,050.00
6075	Safety Equipment - Physicals	8,	574.40	3,560.62	7,431.01	5,815.51	5,000.00	3,539.91	5,000.00	5,000.00
6083	Standby Accommodations	7,	427.50	7,335.00	10,181.35	11,258.00	15,000.00	6,892.50	15,000.00	15,000.00
6200	Travel - Meetings - Education	6,	180.78	1,354.37	2,868.89	7,388.66	4,450.00	2,138.23	4,450.00	6,900.00
	Budget Transactions Level Proposed Proposed Proposed Proposed Proposed Proposed Proposed Proposed Proposed	Transaction Base California Crane School (placeholde CDL Driving School CEU's (placeholder) Confined Space Rescue Training (pPRV Training Pump Rebuild Training (placeholder)	olaceholder)				1.0000 1.0000 1.0000 2.0000 1.0000 1.0000 5.0000	Cost Per Unit 625.00 25.00 1,000.00 500.00 1,000.00 2,000.00 250.00 Proposed Totals	Total Amount 625.00 25.00 1,000.00 1,000.00 1,000.00 2,000.00 1,250.00 \$6,900.00	
6250	Dues - Memberships - Certifica	tion	751.88	576.00	713.24	402.00	525.00	580.00	525.00	525.00
	Budget Transactions Level Proposed Proposed	Transaction CDL Renewals (placeholder) CWEA					Number of Units 1.0000 1.0000	Cost Per Unit 25.00 500.00 Proposed Totals	Total Amount 25.00 500.00 \$525.00	
6310	Telephone	3.	488.61	3,465.51	4,625.41	3,194.90	5,000.00	3,095.69	5,000.00	5,000.00
6520	Supplies	·	294.89	398.85	79.80	.00	325.00	.00	325.00	325.00
7567	Ponderosa PS #1 Pump Rebuil		.00	.00	.00	.00	.00	10,250.09	9,370.00	.00.
7572	Surgebuster Check Valve-John		.00	.00	.00	.00	.00	14,430.20	.00	.00
7576	Trout Creek #1 Pump Rebuild	Kit	.00	.00	.00	.00	.00	11,273.99	.00	.00
8212	Security Measures		.00	.00	.00	14,201.01	26,500.00	5,985.16	25,000.00	.00
8213	Misc Sewer Pump Rebuilds (TB	BD)	.00	.00	.00	.00	50,000.00	.00	.00	50,000.00
8214	Replace Bijou SPS Pump #1		.00	.00	.00	.00	.00	.00	25,000.00	.00



Account	Account Description	2020 Actual Amount	2021 Actual Amount	2022 Actual Amount	2023 Actual Amount	2024 Adopted Budget	2024 Actual Amount	2024 Estimated Amount	2025 Adopted
Fund 10	- Sewer Fund								
Depar	tment 26 - Pumps								
8216	Replace Bellevue SPS Pump #1	.00	.00	.00	.00	.00	14,084.39	21,000.00	.00
8218	Confined Space Rescue Trailer/Equipment	.00	.00	.00	.00	.00	2,288.67	8,683.00	.00
8315	Rebuild LPPS Pumps #1 and #2	.00	.00	.00	59,220.20	.00	.00	152,038.00	.00
8316	Al Tahoe PS Spare Pump	.00	.00	.00	.00	.00	94,226.69	90,000.00	.00
8444	Bellevue #2 Pump/Motor	.00	.00	.00	29,405.51	25,000.00	17,159.24	18,000.00	.00
8445	Replace Tallac #1 Pump/Motor	.00	.00	.00	.00	25,000.00	.00	25,000.00	.00
8903	LPPS Pump #1 New	.00	320,857.46	13,824.47	.00	.00	15,454.77	.00	.00
	Department 26 - Pumps Totals	\$1,007,386.67	\$1,303,421.23	\$1,155,384.63	\$1,306,505.56	\$1,221,970.00	\$918,320.68	\$1,407,339.00	\$1,083,037.00



Account	Assount Description		2020 Actual	2021 Actual	2022 Actual	2023 Actual	2024 Adopted	2024 Actual	2024 Estimated	2025 Adopted
Account 10	- Sewer Fund		Amount	Amount	Amount	Amount	Budget	Amount	Amount	2025 Adopted
	ment 28 - Equipment Repa	.:								
4101	Regular Salaries - Wages	311	136,175.77	145,562.51	167,669.48	152,732.02	155,561.00	134,822.93	155,561.00	169,533.00
4102	Wages Overtime		6,871.23	6,063.66	10,404.78	6,241.09	10,000.00	2,438.85	10,000.00	4,500.00
4103	Wages Double Time		823.50	828.00	1,299.08	1,397.30	150.00	702.00	250.00	250.00
4201	Wages - Part Time		.00	.00	.00	.00	9,000.00	.00	.00	9,000.00
4301	FICA Taxes		11,648.41	11,685.63	13,154.43	13,547.20	13,365.00	10,966.12	13,365.00	14,021.00
4302	Dental Self Insured		2,353.42	2,259.63	3,030.84	2,674.54	2,559.00	2,240.09	2,559.00	2,776.00
4304	Vision		464.32	453.79	447.49	440.79	426.00	360.56	426.00	426.00
4305	Retirement Health Savings A	ccount	2,336.96	2,287.34	2,255.28	2,221.86	2,147.00	1,904.80	2,147.00	2,404.00
4306	Workers Compensation		3,633.26	3,501.77	3,465.99	7,866.09	5,534.00	2,790.03	5,534.00	5,791.00
4308	Uniforms		509.41	828.21	501.97	503.83	650.00	637.62	650.00	650.00
4309	Health Savings Account - ER	Portion	1,309.51	1,316.50	1,315.68	1,450.26	1,300.00	1,319.07	1,300.00	1,300.00
4310	ACWA Medical Insurance		38,741.83	37,689.16	36,167.27	32,891.25	30,943.00	26,792.81	30,943.00	34,656.00
4311	Life Insurance		322.04	314.70	310.30	305.75	295.00	250.14	295.00	295.00
4314	Long Term Disability - Union		327.81	386.40	331.20	331.20	331.00	552.00	331.00	331.00
4315	CalPERS Classic ER Contribut	tion	22,706.89	25,432.26	28,520.30	33,137.48	32,044.00	14,142.92	32,044.00	31,490.00
4325	CalPERS PEPRA ER Contribut	tion	2,356.68	2,841.75	2,932.40	3,271.70	3,353.00	2,839.19	3,353.00	3,587.00
4330	Health Savings Account Adm	in fee - ER Por	19.35	18.72	18.80	18.55	18.00	15.00	18.00	18.00
4405	Contractual Services		.00	.00	.00	.00	.00	50.00	50.00	.00
4610	Gasoline Expense		1,522.36	1,085.29	2,112.82	2,155.29	1,000.00	643.08	1,000.00	1,000.00
4620	Diesel Expense		645.70	750.84	5,727.19	7,839.30	1,000.00	811.77	1,000.00	1,000.00
4630	Oil & Lubricants		3,027.88	2,351.26	5,832.70	2,428.61	4,500.00	4,596.28	5,000.00	4,500.00
4820	Office Supplies		294.97	32.11	34.78	314.98	2,500.00	46.37	2,500.00	1,000.00
	Comments									
	Level	Comment								
	Base	Removed 1x New De	sks with Rebuild \$3,000							
	Budget Transactions									
	Level	Transaction					Number of Units	Cost Per Unit	Total Amount	
	Proposed	50% Water					1.0000	(1,000.00)	(1,000.00)	
	Proposed	Base					1.0000	2,000.00	2,000.00	
								Proposed Totals	\$1,000.00	
6011	Automotive		48,468.37	36,077.84	61,765.31	94,894.10	40,625.00	81,599.38	65,000.00	50,000.00
6012	Mobile Equipment		3,526.18	431.20	.00	.00	200.00	53.30	200.00	200.00
6013	Generators		4,672.59	3,104.75	19,336.21	4,441.25	8,000.00	5,299.56	8,000.00	8,000.00
	Budget Transactions		,					,	, ,	,
	Level	Transaction					Number of Units	Cost Per Unit	Total Amount	
	Proposed	50% Water					1.0000	(8,000.00)	(8,000.00)	
	. 100000	2370 1146					2.0000	(5,555.50)	(0,000.00)	



Account	Account Description		2020 Actual Amount	2021 Actual Amount	2022 Actual Amount	2023 Actual Amount	2024 Adopted Budget	2024 Actual Amount	2024 Estimated Amount	2025 Adopted
Fund 10 -	Sewer Fund									
Departr	ment 28 - Equipment Repair Proposed	Cashman Rental					1.0000	16,000.00 Proposed Totals	16,000.00 \$8,000.00	
6030	Service Contracts		8,443.96	8,732.70	14,710.38	16,675.41	10,600.00	11,615.19	15,000.00	12,700.00
	Comments									
	Level	Comment								
	Accounting Manager	New Reporting Requirem	ents Contracted Out							
	Budget Transactions									
	Level	Transaction					Number of Units	Cost Per Unit	Total Amount	
	Proposed	Bosch					1.0000	800.00	800.00	
	Proposed	ChemSearch					1.0000	2,275.00	2,275.00	
	Proposed	FLEETCREW-DPF SERVIO	`F				1.0000	2,000.00	2,000.00	
	Proposed	LA Perks Tank Inspection					1.0000	1,400.00	1,400.00	
	Proposed	MISC Reporting Requirer					1.0000	6,225.00	6,225.00	
	Troposed	1 1200 Reporting Requirer	neno				1.0000	Proposed Totals	\$12,700.00	
6071	Chan Cumpling		7.051.03	2.252.40	C 41C 0C	F 772 00	4 000 00	•		4 000 00
6071 6073	Shop Supplies Small Tools		7,951.92 805.05	3,352.40 529.38	6,416.96 2,317.07	5,772.08 2,710.45	4,000.00 1,500.00	5,883.95 1,903.71	4,000.00 1,800.00	4,000.00 1,500.00
6075	Safety Equipment - Physicals		375.58	228.47	435.76	314.72	600.00	94.00	600.00	600.00
6200	Travel - Meetings - Education		137.79	372.85	132.70	86.34	1,050.00	80.54	1,050.00	1,050.00
0200	<u> </u>		137.79	372.03	132.70	00.54	1,030.00	00.54	1,030.00	1,050.00
	Budget Transactions	-						0 10 11 "	T	
	Level	Transaction					Number of Units	Cost Per Unit	Total Amount	
	Proposed	50% Water					1.0000	(1,050.00)	(1,050.00)	
	Proposed	Electrical Trainings					3.0000	700.00	2,100.00	
								Proposed Totals	\$1,050.00	
6250	Dues - Memberships - Certificat	tion	.00	.00	.00	.00	200.00	.00	200.00	200.00
6520	Supplies		.00	399.63	478.06	.00	200.00	.00	200.00	200.00
7010	Al Tahoe/Upper Truckee PS Ger		.00	.00	.00	213,842.57	.00	33,930.00	.00	.00
8062	Carbon Monoxide Removal Syst		.00	.00	.00	.00	.00	.00	10,000.00	.00
8063	Replace Generator Fallen Leaf L	_ake Main Station	.00	.00	.00	.00	.00	.00	60,000.00	.00
8198	Replace Generator (TBD)		.00	.00	.00	.00	15,000.00	.00	.00	60,000.00
8231	New 8" Godwin Pump, Pumps		.00	.00	.00	.00	.00	.00	80,000.00	.00
8232	Replace Engine/Transmission T	BD	.00	.00	.00	.00	10,000.00	6,904.58	10,000.00	.00
8379	Replace Truck 59		.00	.00	.00	.00	.00	.00	40,000.00	.00
8380	Replace Truck 2		.00	.00	.00	.00	17,000.00	.00	57,000.00	.00
8381	Replace Truck 19		.00	.00	.00	.00	17,000.00	.00	57,000.00	.00
8382	Replace Truck 14		.00	.00	.00	.00	.00	.00	140,000.00	.00



Account	Account Description	2020 Actual Amount	2021 Actual Amount	2022 Actual Amount	2023 Actual Amount	2024 Adopted Budget	2024 Actual Amount	2024 Estimated Amount	2025 Adopted
	- Sewer Fund	Amount	Amount	Amount	Amount	Duaget	Amount	Amount	2023 Adopted
	tment 28 - Equipment Repair								
8383	Replace Water Reuse Utility Vehicle	.00	.00	.00	.00	.00	.00	27,000.00	.00
8384	Replace Water Reuse Backhoe #29	.00	.00	.00	.00	.00	172,392.18	120,000.00	.00
8385	Replace Vehicle 76	.00	.00	.00	36,185.46	.00	.00	.00	40,000.00
	Comments								
	Level Comment								
	Chief Financial Officer FY25 for different vehicle								
8386	New Engineering Vehicle (Hybrid)	.00	.00	.00	.00	.00	45,395.57	45,000.00	.00
8456	Replace #81 Skid Steer	.00	.00	.00	.00	150,000.00	.00	150,000.00	.00
8457	Electrical - Boom Lift Truck	.00	.00	.00	.00	150,000.00	.00	150,000.00	.00
8519	Tire Machine	.00	.00	.00	.00	.00	.00	.00	15,000.00
8520	Wheel Balancer	.00	.00	.00	.00	.00	.00	.00	20,000.00
8521	Replace Truck #28 - Electric	.00	.00	.00	.00	.00	.00	.00	40,000.00
8522	Replace Truck #74 - OPS	.00	.00	.00	.00	.00	.00	.00	35,000.00
8523	Replace Truck #49 - Lab	.00	.00	.00	.00	.00	.00	.00	30,000.00
8524	Replace Truck #50 - Water Reuse	.00	.00	.00	.00	.00	.00	.00	45,000.00
8561	Replace Truck #18	.00	.00	.00	.00	.00	.00	.00	40,000.00
8813	Replace Snowcat	.00	.00	.00	.00	200,000.00	.00	200,000.00	.00
	Department 28 - Equipment Repair Totals	\$310,472.74	\$298,918.75	\$391,125.23	\$646,691.47	\$902,651.00	\$574,073.59	\$1,510,376.00	\$691,978.00





Account	Account Description	2020 Actual Amount	2021 Actual Amount	2022 Actual Amount	2023 Actual Amount	2024 Adopted Budget	2024 Actual Amount	2024 Estimated Amount	2025 Adopted
) - Sewer Fund	Amount	Amount	Amount	Amount	Dauget	Amount	Amount	2025 Adopted
	rtment 30 - Engineering								
4101	Regular Salaries - Wages	806,790.95	940,150.67	980,952.24	964,882.92	1,117,378.00	922,993.93	1,117,378.00	1,093,101.00
4102	Wages Overtime	47,094.29	41,953.24	51,438.14	67,670.09	37,500.00	57,407.84	70,000.00	70,000.00
4103	Wages Double Time	259.29	229.74	108.37	.00	500.00	.00	500.00	500.00
4110	Moving Expense Reimbursement	1,141.20	.00	.00	1,417.19	.00	.00	.00	.00
4201	Wages - Part Time	.00	.00	10,016.01	1,342.72	12,500.00	6,001.16	12,500.00	35,000.00
4202	Wages - Part Time Overtime	.00	.00	.00	.00	.00	541.51	600.00	500.00
4301	FICA Taxes	56,427.97	64,998.15	67,974.48	65,010.32	86,068.00	70,781.70	86,068.00	88,725.00
4302	Dental Self Insured	8,168.38	9,231.74	12,780.74	12,007.61	13,647.00	11,630.35	13,647.00	13,880.00
4304	Vision	1,654.35	1,875.10	1,902.30	1,972.23	2,271.00	1,871.71	2,271.00	2,129.00
4305	Retirement Health Savings Account	12,353.55	19,863.88	14,331.44	23,109.97	16,374.00	15,117.12	16,374.00	18,136.00
4306	Workers Compensation	5,772.24	5,997.46	6,302.16	14,623.48	10,199.00	6,284.51	10,199.00	10,507.00
4308	Uniforms	439.48	554.14	350.14	441.01	300.00	520.18	300.00	400.00
4309	Health Savings Account - ER Portion	9,657.49	8,713.06	8,484.23	9,008.73	6,850.00	9,918.13	6,850.00	8,700.00
4310	ACWA Medical Insurance	132,163.30	147,184.05	148,144.06	145,185.62	157,436.00	128,056.92	157,436.00	152,929.00
4311	Life Insurance	1,918.91	2,211.76	2,217.71	2,411.78	2,598.00	2,273.91	2,598.00	2,517.00
4312	Long Term Disability - Management	3,179.64	3,897.29	3,232.90	3,511.27	3,979.00	6,597.42	3,979.00	3,940.00
4313	AFLAC Administrative fee - ER Portion	36.59	46.77	25.64	37.74	25.00	35.64	25.00	25.00
4314	Long Term Disability - Union	779.65	920.00	763.60	713.55	994.00	1,545.60	994.00	883.00
4315	CalPERS Classic ER Contribution	81,458.09	91,688.59	101,564.24	123,948.23	113,606.00	51,512.53	90,000.00	89,513.00
4325	CalPERS PEPRA ER Contribution	24,086.93	34,321.47	36,861.60	37,587.75	51,897.00	41,637.62	55,000.00	54,851.00
4330	Health Savings Account Admin fee - ER Por	122.75	139.49	124.88	118.02	106.00	107.02	106.00	106.00
4405	Contractual Services	688,188.19	501,461.94	770,851.64	666,193.53	1,178,025.00	456,427.85	1,000,000.00	718,000.00
	Comments								

Comments				
Level	Comment			
Base Accounting Manager	Removed 1x Cathodic Protection Assessment \$155,000 Removed 1x CMMS Tech Review \$35,000 Removed 1x Sewer Crossings Assessment 2/2 \$338,000 Removed 1x WWTP Solar Support \$25,000 Added 1x Cathodic Protection Assessment \$100k Added 1x Sewer Crossings Assessment \$50k Added 1x Sewer Force Main AM \$50k Added 1x WWTP Solar Support \$15k Removed Blue Ribbon \$35k Added Ongoing CAD Services \$40k			
Budget Transactions				
Level	Transaction	Number of Units	Cost Per Unit	Total Amount
Proposed	1x Cathodic Protection Assessment	1.0000	100,000.00	100,000.00
Proposed	1x Sewer Crossings Assessment	1.0000	50,000.00	50,000.00
Proposed	1x Sewer Force Main AM	1.0000	50,000.00	50,000.00
Proposed	1x WWTP Solar Support	1.0000	15,000.00	15,000.00





Account	Account Description	2	020 Actual Amount	2021 Actual Amount	2022 Actual Amount	2023 Actual Amount	2024 Adopted Budget	2024 Actual Amount	2024 Estimated Amount	2025 Adopted
Fund 10) - Sewer Fund									
Depa	rtment 30 - Engineering									
	Proposed	CAD Services					1.0000	40,000.00	40,000.00	
	Proposed	CivicSparks Fellow					1.0000	15,000.00	15,000.00	
	Proposed	Contracts Admin Support					1.0000	13,000.00	13,000.00	
	Proposed	GIS/AM support Arete					1.0000	30,000.00	30,000.00	
	Proposed	Recycled Water Strategic Plan	- Year 3 of 3				1.0000	140,000.00	140,000.00	
	Proposed	Scanning					1.0000	20,000.00	20,000.00	
	Proposed	Sewer Modeling Planning Servi	ices (Carollo)				1.0000	15,000.00	15,000.00	
	Proposed	Shop Facilities Master Plan - ye	ear 1 of 2				1.0000	130,000.00	130,000.00	
	Proposed	WWTP Master Plan - final year	•				1.0000	100,000.00	100,000.00	
								Proposed Totals	\$718,000.00	
4410	DVR Irrigation Reporting		.00	.00	.00	22,773.00	60,000.00	7,977.10	60,000.00	65,000.00
	Budget Transactions									
	Level	Transaction					Number of Units	Cost Per Unit	Total Amount	
	Proposed	DVRIRR Reporting					1.0000	65,000.00	65,000.00	
								Proposed Totals	\$65,000.00	
4420	Mapping		.00	.00	.00	.00	2,500.00	240.00	2,500.00	2,500.00
4475	Legal-Special Projects		19,833.64	111,912.83	125,098.60	265,452.89	32,500.00	21,118.50	32,500.00	32,500.00
	Budget Transactions									
	Level	Transaction					Number of Units	Cost Per Unit	Total Amount	
	Proposed	BBK					1.0000	1.00	1.00	
	Proposed	BHFS					1.0000	1.00	1.00	
								Proposed Totals	\$2.00	
4480	Legal-Regular		7,297.67	4,963.70	3,910.30	8,005.91	2,500.00	7,355.50	2,500.00	2,500.00
4610	Gasoline Expense		5,274.17	3,247.69	5,310.93	6,416.16	5,300.00	4,584.85	5,300.00	5,300.00
4810	Postage Expenses		.00	130.98	8.16	.00	175.00	.00	175.00	175.00
4820	Office Supplies		5,485.73	3,801.02	2,967.14	4,208.24	6,050.00	5,096.26	6,050.00	6,050.00
4830	Subscription Expense		.00	.00	54.00	54.00	100.00	50.00	100.00	100.00
4930	Ads-Legal Notices		334.21	.00	.00	189.31	125.00	.00	1,250.00	125.00
6027	Office Equipment Repair		240.27	.00	.00	.00	1,000.00	.00	1,000.00	1,000.00
6030	Service Contracts		2,216.88	3,951.45	4,633.22	4,470.88	2,000.00	4,484.46	2,000.00	4,940.00
	Budget Transactions									
	Level	Transaction					Number of Units	Cost Per Unit	Total Amount	
	Proposed	High Sierra Copier					1.0000	1,725.00	1,725.00	
	Proposed	NIGP 5 digit commodity code					1.0000	275.00	275.00	
	Proposed	Planet Bids					1.0000	2,940.00	2,940.00	
								Proposed Totals	\$4,940.00	





Account	Account Description	21	020 Actual Amount	2021 Actual Amount	2022 Actual Amount	2023 Actual Amount	2024 Adopted Budget	2024 Actual Amount	2024 Estimated Amount	2025 Adopted
	Sewer Fund									
Depart 6042 6052	ment 30 - Engineering Grounds & Maintenance Pipe - Covers & Manholes		185,622.88 .00	36,560.00 .00	.00 .00	112,566.16 93,860.00	.00 25,000.00	81,554.63 19,700.00	40,000.00 25,000.00	.00 25,000.00
	Budget Transactions <i>Level</i> Proposed	Transaction AI Tool (Baseform)					Number of Units 1.0000	Cost Per Unit 25,000.00 Proposed Totals	Total Amount 25,000.00 \$25,000.00	
6065	Sewer Flow Meters		.00	32,403.12	4,985.18	17,629.81	70,000.00	13,228.35	58,400.00	70,000.00
	Budget Transactions Level Proposed Proposed Proposed	Transaction Parts - ADS Sewer Flow Monitoring - ADS Sewer Flow Monitoring - Caroll	0				Number of Units 1.0000 1.0000 1.0000	Cost Per Unit 2,000.00 35,000.00 33,000.00 Proposed Totals	Total Amount 2,000.00 35,000.00 33,000.00 \$70,000.00	
6066	SCADA		.00	.00	.00	.00	11,000.00	.00	11,000.00	11,000.00
	Budget Transactions <i>Level</i> Proposed	Transaction SCADA					Number of Units 1.0000	Cost Per Unit 11,000.00 Proposed Totals	Total Amount 11,000.00 \$11,000.00	
6071	Shop Supplies		1,306.96	3,077.00	1,844.41	2,742.27	2,500.00	1,467.59	2,500.00	2,500.00
	Budget Transactions <i>Level</i> Proposed Proposed	Transaction Misc expenses Nuke gauge expenses					Number of Units 1.0000 1.0000	Cost Per Unit 500.00 2,000.00 Proposed Totals	Total Amount 500.00 2,000.00 \$2,500.00	
6075	Safety Equipment - Physicals		252.00	853.75	332.61	2,605.49	1,500.00	738.71	1,500.00	1,500.00
6200	Travel - Meetings - Education		14,416.52	1,173.02	1,691.44	6,530.07	17,000.00	8,291.81	17,000.00	17,000.00
	Budget Transactions Level Proposed	Transaction ACI Training ACWA Asset Maintenance Trainings Autocad Training (4 EE's) AWWA CAPPO CPII Training CWEA					Number of Units 1.0000 1.0000 1.0000 1.0000 1.0000 1.0000 1.0000	1.00 1.00 1.00 1.00 1.00 1.00 1.00 1.00	Total Amount 1.00 1.00 1.00 1.00 1.00 1.00 1.00 1.0	



Fund 10 - Sew= Fund	8,000.00
Proposed JPIA Leadership 1.0000 1.00 1.00 1.00 1.00 1.00 1.00 1.00 1.00 1.00 1.00 1.00 1.00 1.00 1.00 1.00 1.00 1.00 1.00 1.00 1.00 1.00 1.00 1.00 1.00 1.00 1.00 1.00 1.00 1.00 1.00 1.00 1.00 1.00 1.00 1.00 1.00 1.00 1.00 1.00 1.00 1.00 1.00 1.00 1.00 1.00 1.00 1.00 1.00 1.00 1.00 1.00 1.00 1.00 1.00 1.00 1.00 1.00 1.00 1.00 1.00 1.00 1.00 1.00 1.00 1.00 1.00 1.00 1.00 1.00 1.00 1.00 1.00 1.00 1.00 1.00 1.00 1.00 1.00 1.00 1.00 1.00 1.00 1.00 1.00 1.00 1.00 1.00 1.00 1.00 1.00 1.00 1.00 1.00 1.00 1.00 1.00 1.00 1.00 1.00 1.00 1.00 1.00 1.00 1.00 1.00 1.00 1.00 1.00 1.00 1.00 1.00 1.00 1.00 1.00 1.00 1.00 1.00 1.00 1.00 1.00 1.00 1.00 1.00 1.00 1.00 1.00 1.00 1.00 1.00 1.00 1.00 1.00 1.00 1.00 1.00 1.00 1.00 1.00 1.00 1.00 1.00 1.00 1.00 1.00 1.00 1.00 1.00 1.00 1.00 1.00 1.00 1.00 1.00 1.00 1.00 1.00 1.00 1.00 1.00 1.00 1.00 1.00 1.00 1.00 1.00 1.00 1.00 1.00 1.00 1.00 1.00 1.00 1.00 1.00 1.00 1.00 1.00 1.00 1.00 1.00 1.00 1.00 1.00 1.00 1.00 1.00 1.00 1.00 1.00 1.00 1.00 1.00 1.00 1.00 1.00 1.00 1.00 1.00 1.00 1.00 1.00 1.00 1.00 1.00 1.00 1.00 1.00 1.00 1.00 1.00 1.00 1.00 1.00 1.00 1.00 1.00 1.00 1.00 1.00 1.00 1.00 1.00 1.00 1.00 1.00 1.00 1.00 1.00 1.00 1.00 1.00 1.00 1.00 1.00 1.00 1.00 1.00 1.00 1.00 1.00 1.00 1.00 1.00 1.00 1.00 1.00 1.00 1.00 1.00 1.00 1.00 1.00 1.00 1.00 1.00 1.00 1.00 1.00 1.00 1.00 1.00 1.00 1.00 1.00 1.00 1.00 1.00 1.00 1.00 1.00 1.00 1.00 1.00 1.00 1.00 1.00 1.00 1.00 1.00 1.00 1.00 1.00 1.00 1.00 1.00 1.00 1.00	
Proposed JPIA Leadership 1.0000 1.00 1.00 1.00 1.00 1.00 1.00 1.00 1.00 1.00 1.00 1.00 1.00 1.00 1.00 1.00 1.00 1.00 1.00 1.00 1.00 1.00 1.00 1.00 1.00 1.00 1.00 1.00 1.00 1.00 1.00 1.00 1.00 1.00 1.00 1.00 1.00 1.00 1.00 1.00 1.00 1.00 1.00 1.00 1.00 1.00 1.00 1.00 1.00 1.00 1.00 1.00 1.00 1.00 1.00 1.00 1.00 1.00 1.00 1.00 1.00 1.00 1.00 1.00 1.00 1.00 1.00 1.00 1.00 1.00 1.00 1.00 1.00 1.00 1.00 1.00 1.00 1.00 1.00 1.00 1.00 1.00 1.00 1.00 1.00 1.00 1.00 1.00 1.00 1.00 1.00 1.00 1.00 1.00 1.00 1.00 1.00 1.00 1.00 1.00 1.00 1.00 1.00 1.00 1.00 1.00 1.00 1.00 1.00 1.00 1.00 1.00 1.00 1.00 1.00 1.00 1.00 1.00 1.00 1.00 1.00 1.00 1.00 1.00 1.00 1.00 1.00 1.00 1.00 1.00 1.00 1.00 1.00 1.00 1.00 1.00 1.00 1.00 1.00 1.00 1.00 1.00 1.00 1.00 1.00 1.00 1.00 1.00 1.00 1.00 1.00 1.00 1.00 1.00 1.00 1.00 1.00 1.00 1.00 1.00 1.00 1.00 1.00 1.00 1.00 1.00 1.00 1.00 1.00 1.00 1.00 1.00 1.00 1.00 1.00 1.00 1.00 1.00 1.00 1.00 1.00 1.00 1.00 1.00 1.00 1.00 1.00 1.00 1.00 1.00 1.00 1.00 1.00 1.00 1.00 1.00 1.00 1.00 1.00 1.00 1.00 1.00 1.00 1.00 1.00 1.00 1.00 1.00 1.00 1.00 1.00 1.00 1.00 1.00 1.00 1.00 1.00 1.00 1.00 1.00 1.00 1.00 1.00 1.00 1.00 1.00 1.00 1.00 1.00 1.00 1.00 1.00 1.00 1.00 1.00 1.00 1.00 1.00 1.00 1.00 1.00 1.00 1.00 1.00 1.00 1.00 1.00 1.00 1.00 1.00 1.00 1.00 1.00 1.00 1.00 1.00 1.00 1.00 1.00 1.00 1.00 1.00 1.00 1.00 1.00 1.00 1.00 1.00 1.00 1.00 1.00 1.00 1.00 1.00 1.00 1.00 1.00 1.00 1.00 1.00 1.00 1.00 1.00 1.00 1.00 1.00 1.00 1.00	
Proposed Nuke Gauge Training 1.0000 1.000 1.000 1.000 1.000 1.000 1.000 1.000 1.000 1.000 1.000 1.000 1.000 1.000 1.000 1.000 1.000 1.000 1.000 1.000 1.000 1.000 1.000 1.000 1.000 1.000 1.000 1.000 1.000 1.000 1.000 1.000 1.000 1.000 1.000 1.000 1.000 1.000 1.000 1.000 1.000 1.000 1.000 1.000 1.000 1.000 1.000 1.000 1.000 1.000 1.000 1.000 1.000 1.000 1.000 1.000 1.000 1.000 1.000 1.000 1.000 1.000 1.000 1.000 1.000 1.000 1.000 1.000 1.000 1.000 1.000 1.000 1.000 1.000 1.000 1.000 1.000 1.000 1.000 1.000 1.000 1.000 1.000 1.000 1.000 1.000 1.000 1.000 1.000 1.000 1.000 1.000 1.000 1.000 1.000 1.000 1.000 1.000 1.000 1.000 1.000 1.000 1.000 1.000 1.000 1.000 1.000 1.000 1.000 1.000 1.000 1.000 1.000 1.000 1.000 1.000 1.000 1.000 1.000 1.000 1.000 1.000 1.000 1.000 1.000 1.000 1.000 1.000 1.000 1.000 1.000 1.000 1.000 1.000 1.000 1.000 1.000 1.000 1.000 1.000 1.000 1.000 1.000 1.000 1.000 1.000 1.000 1.000 1.000 1.000 1.000 1.000 1.000 1.000 1.000 1.000 1.000 1.000 1.000 1.000 1.000 1.000 1.000 1.000 1.000 1.000 1.000 1.000 1.000 1.000 1.000 1.000 1.000 1.000 1.000 1.000 1.000 1.000 1.000 1.000 1.000 1.000 1.000 1.000 1.000 1.000 1.000 1.000 1.000 1.000 1.000 1.000 1.000 1.000 1.000 1.000 1.000 1.000 1.000 1.000 1.000 1.000 1.000 1.000 1.000 1.000 1.000 1.000 1.000 1.000 1.000 1.000 1.000 1.000 1.000 1.000 1.000 1.000 1.000 1.000 1.000 1.000 1.000 1.000 1.000 1.000 1.000 1.000 1.000 1.000 1.000 1.000 1.000 1.000 1.000 1.000 1.000 1.000 1.000 1.000 1.000 1.000 1.000 1.000 1.000 1.000 1.000 1.000 1.000 1.000 1.000 1.	
Proposed WEF Leadership 1.000	
Proposed Totals \$12.00	
Dues - Memberships - Certification 7,572.63 6,880.00 7,545.00 9,603.86 8,000.00 8,936.50 8,000.00 8, Budget Transactions	
Budget Transactions Level Transaction Number of Units Cost Per Unit Total Amount Proposed 50% Water 1.0000 (6,000.00) (6,000.00) Proposed Autocad Licenses 1.0000 1.00 1.00 Proposed Base 1.0000 2,000.00 2,000.00 Proposed ISLE Membership 1.0000 12,000.00 12,000.00	
Level Transaction Number of Units Cost Per Unit Total Amount Proposed 50% Water 1.0000 (6,000.00) (6,000.00) Proposed Autocad Licenses 1.0000 1.00 1.00 Proposed Base 1.0000 2,000.00 2,000.00 Proposed ISLE Membership 1.0000 12,000.00 12,000.00	
Proposed 50% Water 1.0000 (6,000.00) (6,000.00) Proposed Autocad Licenses 1.0000 1.00 1.00 Proposed Base 1.0000 2,000.00 2,000.00 Proposed ISLE Membership 1.0000 12,000.00 12,000.00	
Proposed Autocad Licenses 1.0000 1.00 1.00 Proposed Base 1.0000 2,000.00 2,000.00 Proposed ISLE Membership 1.0000 12,000.00 12,000.00	
Proposed Base 1.0000 2,000.00 2,000.00 Proposed ISLE Membership 1.0000 12,000.00 12,000.00	
Proposed ISLE Membership 1.0000 12,000.00 12,000.00	
Proposed Totals \$8,001.00	
6310 Telephone 1,416.65 1,181.76 290.46 51.66 2,500.00 41.81 2,500.00 2,	2,500.00
6520 Supplies 300.59 56.41 26.34 115.91 625.00 .00 625.00	625.00
6650 Regulatory Operating Permits 3,719.50 5,577.87 3,719.50 3,719.50 3,375.00 2,176.50 3,375.00 3,	3,375.00
Budget Transactions	
Level Transaction Number of Units Cost Per Unit Total Amount	
Proposed CA DEPT OF PUBLIC HEALTH RADIOACTIVE MATLS LIC FEE 1.0000 1,563.50 1,564.00	
Proposed TRPA MOU ANNUAL FEE 1.0000 1,811.50 1,812.00	
Proposed Totals \$3,376.00	
7003 Secondary Clarifier #3 Rehab .00 810,196.99 1,384,857.60 64,645.76 .00 .00 15,000.00	.00
7014 Tallac Creek Sewer Crossing .00 7,481.88 58,566.13 514,323.13 .00 37,317.00 .00	.00
7026 Breakpoint Chamber Modification 5,294.57 .00 46,865.52 328.42 .00 .00 .00	.00
7046 Emergency Pump Station Rehab 340,748.34 16,070.00 28,207.92 77,410.94 .00 .00 .00 .00 155,	55,000.00
7047 Fuel System Replacment 45,450.00 35,100.00 24,754.10 .00 .00 .00 .00	.00
7055 Tahoe Keys Sewer PS Rehab 283,610.59 4,900.31 949,187.75 3,119,538.45 .00 1,102,098.69 1,945,873.00 100,	00,000.00
7056 Upper Truckee Sewer PS Rehab 94,188.23 131,058.00 8.50 295,719.52 2,297,000.00 594,853.08 3,387,280.00 849,	49,000.00
7057 Luther Pass PS Tanks Rehab 196,211.50 857,583.64 428,443.98 99,340.79 740,000.00 728,160.31 1,653,631.00	.00
7058 LPPS Valve and Pipe Improvements 80,650.56 709,889.22 23,697.74 8,138.53 .00 .00 .00	.00
7064 Geronimo Sewer Project 208,507.23 .00 .00 .00 .00 .00 .00 .00	.00
7079 Aeration Basin #2 Coating Rehab .00 31,052.00 .00 .00 .00 .00 .00	.00
7081 WWTP Backwash Tank Coating .00 .00 .00 105,790.80 .00 .00 .00	.00
7082 WWTP Solids Tank Coating .00 .00 .00 35,535.99 .00 .00 .00	.00
7087 Backflow Combo's .00 .00 .00 .00 .00 568.22 7,500.00	.00
7091 Meyers SEZ Erosion Control .00 .00 .00 .00 .00 .00 .00 .00 .00	.00
7535 Engineering Offices Remodel .00 .00 8,637.95 .00 .00 .00 .00	.00



Account	Account Description	2020 Actual Amount	2021 Actual Amount	2022 Actual Amount	2023 Actual Amount	2024 Adopted Budget	2024 Actual Amount	2024 Estimated Amount	2025 Adopted
Fund 10	- Sewer Fund								
Depart	tment 30 - Engineering								
7546	FLL Sewer PS 6 Upgrade	245,808.58	121,008.53	14,566.25	.00	.00	.00	.00	.00
7551	Angora Creek Sewer Lateral Relocation	.00	.00	.00	26,159.37	.00	.00	.00	.00
7564	Sewer Flow Meter Kit	.00	.00	.00	.00	.00	11,397.75	11,600.00	.00
7565	Storm Drain Relocates	.00	.00	.00	.00	.00	.00	10,000.00	.00
7570	Indian Creek Reservoir Valve & Leak Cleanup	.00	.00	.00	.00	.00	162.43	.00	.00
7800	LPPS Pump Efficiency Monitoring	.00	.00	66,666.81	.00	.00	.00	13,333.00	.00
7801	Sewer Pump Station Monitoring Program	.00	.00	.00	.00	.00	.00	172,000.00	194,000.00
8058	Bijou PS Rehab	.00	.00	42,835.54	353,843.87	515,000.00	59,409.79	515,000.00	1,732,000.00
8082	Forcemain Bypass Upper Truckee PS	5,378.57	235,055.48	.00	.00	.00	.00	.00	.00
8086	Water Reuse Inverted Siphon	823.87	238,766.66	18,000.00	.00	.00	.00	.00	.00
8088	Secondary Clarifier #1 Rehab	135,972.09	24,347.52	179,280.00	382,673.13	742,000.00	182,042.40	359,327.00	1,431,000.00
8089	Apache Ave Sewer Replacement	596,170.93	976,822.16	.00	.00	.00	.00	.00	.00
8090	Forcemain Bypass Tahoe Keys PS	6,188.34	221,260.71	.00	.00	.00	.00	37,550.00	.00
8096	Secondary Clarifier #2 Rehab	170,782.60	74,347.51	149,280.00	761,630.71	937,000.00	1,624,718.88	1,349,089.00	.00
8156	Blower System Upgrades	.00	23,494.52	234,888.46	45,631.75	1,052,000.00	4,876.50	1,205,985.00	1,083,000.00
8159	Water Reuse Road Improvements	.00	.00	.00	.00	54,000.00	.00	54,000.00	56,000.00
8161	DVR Irrigation Improvements	18,126.69	.00	.00	.00	.00	1,293.23	1,873.00	.00
8162	Hay Barn, Water Reuse	5,097.93	2,319.63	.00	.00	.00	.00	358,680.00	.00
8163	Sewer Field Communication Upgrades Phase 2	.00	2,411.00	2,456.35	163,047.24	.00	30,776.25	92,015.00	.00
8164	Generator, Emergency Blower	.00	312,351.30	1,274,541.63	80,648.02	.00	648.00	.00	.00
8265	Bio Building HVAC Upgrades	.00	.00	.00	.00	.00	.00	6,000.00	224,000.00
8267	Server Room HVAC Upgrades	.00	.00	.00	.00	.00	.00	103,000.00	.00
8275	Misc Sewer Projects (TBD)	.00	.00	.00	.00	500,000.00	.00	490,000.00	500,000.00
8276	Sewer System Access Imp Phase I	.00	.00	.00	.00	.00	.00	43,194.00	160,000.00
8277	Sewer Field Communication Upgrades Phase 3	.00	.00	.00	.00	160,000.00	27,811.38	310,000.00	.00
8278	LPPS Fuel Tank	.00	.00	.00	641.71	.00	.00	105,358.00	.00
8330	LPPS Power/Control Upgrade	45,921.95	24,067.05	.00	.00	.00	.00	26,900.00	.00
8345	Water Reuse Dressler Ditch Erosion Control	.00	.00	.00	.00	.00	.00	397,000.00	.00
8346	FM Inspection Ports - Bijou	.00	.00	.00	.00	.00	.00	103,000.00	.00
8347	FM ARV Replacement	.00	.00	.00	.00	94,000.00	.00	146,000.00	290,000.00
8348	Bal Bijou GM - MH Install	.00	.00	.00	2,621.12	.00	29,528.88	23,379.00	.00
8349	HWY 50 - Ski Run to PT GM Replacement	.00	.00	.00	.00	155,000.00	.00	258,000.00	.00
8350	Fremont/HWY 50 GM Improvement	.00	.00	.00	.00	.00	.00	16,000.00	.00
8352	Pope Beach #1 Rehab	.00	.00	.00	.00	.00	24,054.52	54,000.00	.00
8353	Pope Beach PS #2 Rehab	.00	.00	.00	.00	.00	24,054.64	54,000.00	.00
8354	WWTP UG Piping Access Improvement	.00	.00	.00	.00	.00	.00	159,000.00	.00
8355	Mixed Liquor Splitter Box Rehab	.00	.00	.00	.00	.00	3,605.08	73,000.00	.00
8356	Emergency PS Wetwell Rehab	.00	.00	.00	.00	.00	.00	52,000.00	.00
8357	AB Splitter Box Rehab	.00	.00	.00	.00	.00	3,605.08	52,000.00	.00



A	Associate Description	2020 Actual	2021 Actual	2022 Actual	2023 Actual	2024 Adopted	2024 Actual	2024 Estimated	2025 Adamsad
Account 10	Account Description - Sewer Fund	Amount	Amount	Amount	Amount	Budget	Amount	Amount	2025 Adopted
8358	ment 30 - Engineering Primary Effluent Junction Box Rehab	.00	.00	.00	.00	.00	3,605.09	52,000.00	.00
8359	WWTP Fire Alarm Standardization	.00	.00	.00	.00	.00	.00	.00	88,000.00
8360	SCADA Historian Upgrades	.00	.00	.00	104,304.99	155,000.00	85,199.75	205,695.00	103,000.00
8361	SRT Controller for Secondary	.00	.00	.00	.00	.00	.00	73,000.00	.00
8362	Engineering Office Upgrades	.00	.00	.00	13,538.20	206,000.00	16,316.99	234,824.00	.00
8364	Engineering Copier	.00	.00	.00	12,685.81	.00	.00	.00	.00
8399	GS Replacement Program	.00	.00	.00	.00	.00	.00	50,000.00	.00
8460	DVR Data Collection Improvements	.00	.00	.00	.00	52,000.00	.00	52,000.00	54,000.00
8461	Keys CIPP Project	.00	.00	.00	.00	706,000.00	11,383.56	706,000.00	1,453,000.00
8462	Herbert Walkup Replacement	.00	.00	.00	.00	620,000.00	68,915.87	620,000.00	1,277,000.00
8463	Baldwin Beach Gravity Rehab/Replacement	.00	.00	.00	.00	52,000.00	66,155.99	52,000.00	504,000.00
8464	Filters 3, 4 Rehab	.00	.00	.00	.00	883,000.00	4,358.89	883,000.00	.00
8465	WWTP Electrical Submetering	.00	.00	.00	.00	38,000.00	.00	380,000.00	78,000.00
8474	Upper Truckee River Gravity Main CIPP	.00	.00	.00	.00	52,000.00	.00	52,000.00	.00
8475	Montgomery Estates Easements CIPP	.00	.00	.00	.00	52,000.00	.00	52,000.00	307,000.00
8476	Baldwin Beach Pump Station	.00	.00	.00	.00	57,000.00	68,393.04	57,000.00	306,000.00
8477	FLL ES 1-3 & Stanford Camp Rehab	.00	.00	.00	.00	54,000.00	22,032.75	54,000.00	750,000.00
8478	WWTP Ballast Ponds	.00	.00	.00	.00	124,000.00	5,958.66	124,000.00	164,000.00
8479	RAS Building Rehab	.00	.00	.00	.00	164,000.00	150,717.58	164,000.00	470,000.00
8480	Plant Electrical Upgrades	.00	.00	.00	.00	110,000.00	.00	110,000.00	316,000.00
8486	FLL FM Shoreline Restoration	.00	.00	.00	.00	155,000.00	.00	155,000.00	.00
8536	Water Reuse Diamond Ditch Rehab	.00	.00	.00	.00	.00	.00	.00	103,000.00
8537	Baldwin Beach Force Main Sliplining	.00	.00	.00	.00	.00	.00	.00	337,000.00
8538	Bellevue Force Main Relocation	.00	.00	.00	.00	.00	.00	.00	52,000.00
8539	Bellevue Gravity Main Relocation	.00	.00	.00	.00	.00	.00	.00	103,000.00
8540	Wet Well Improvements/Coatings/Repairs	.00	.00	.00	.00	.00	.00	.00	103,000.00
8541	Bellevue Pump Station Improvements	.00	.00	.00	.00	.00	.00	.00	239,000.00
8543	Maintenance Bay Expansion	.00	.00	.00	.00	.00	.00	.00	189,000.00
8544	Replace Nuke Gauge	.00	.00	.00	.00	.00	.00	.00	10,000.00
8545	CMMS Implementation	.00	.00	.00	.00	.00	.00	.00	258,000.00
8629	Replace Treatment Plant Generator	1,410,101.22	103,054.36	149,781.14	2,495.15	.00	.00	.00	.00
	Department 30 - Engineering Totals	\$6,032,017.33	\$7,053,847.61	\$7,466,367.18	\$8,972,882.28	\$13,792,003.00	\$7,183,012.50	\$20,668,186.00	\$16,664,032.00





Account	Account Description		2020 Actual Amount	2021 Actual Amount	2022 Actual Amount	2023 Actual Amount	2024 Adopted Budget	2024 Actual Amount	2024 Estimated Amount	2025 Adopted
Fund 10	- Sewer Fund									
	tment 32 - Laboratory									
4101	Regular Salaries - Wages		236,372.50	252,108.34	268,905.42	269,801.54	255,746.00	220,309.52	240,482.00	278,558.00
4102	Wages Overtime		3,274.71	3,243.75	7,856.49	10,980.11	9,500.00	5,936.27	9,500.00	10,000.00
4103	Wages Double Time		2,564.40	2,841.19	2,710.29	2,541.92	2,750.00	1,808.00	2,750.00	2,750.00
4201	Wages - Part Time		6,723.62	5,721.40	6,395.51	6,927.54	31,700.00	31,320.30	31,700.00	64,250.00
	Budget Transactions									
	Level	Transaction					Number of Units	Cost Per Unit	Total Amount	
	Proposed	50% Water					1.0000	(64,250.00)	(64,250.00)	
	Proposed	Lab Intern					1.0000	16,500.00	16,500.00	
	Proposed	Lab Permanent Part Tir	me				1.0000	36,000.00	36,000.00	
	Proposed	Limed Term Lab QCO					1.0000	76,000.00	76,000.00	
								Proposed Totals	\$64,250.00	
4202	Wages - Part Time Overtim	ne	137.41	391.50	150.08	160.09	200.00	4,610.44	2,000.00	350.00
4203	Wages - Part Time Double	Time	274.74	63.25	115.21	117.02	100.00	474.74	500.00	100.00
4301	FICA Taxes		18,199.14	18,809.59	20,986.59	15,802.22	22,950.00	19,152.26	22,950.00	27,024.00
4302	Dental Self Insured		3,531.60	3,358.92	5,052.79	4,322.05	4,265.00	3,866.71	4,265.00	4,627.00
4304	Vision		711.00	715.14	721.70	708.09	710.00	623.18	710.00	710.00
4305	Retirement Health Savings	Account	3,882.39	4,007.95	4,131.74	4,127.55	4,119.00	3,843.45	4,119.00	4,645.00
4306	Workers Compensation		4,560.18	4,092.51	3,878.84	8,949.84	4,919.00	4,062.98	4,919.00	6,625.00
4308	Uniforms		651.82	933.33	637.77	631.04	600.00	675.90	600.00	600.00
4309	Health Savings Account - E	R Portion	3,059.47	6,442.18	3,855.21	5,069.52	3,800.00	3,852.90	3,800.00	3,150.00
4310	ACWA Medical Insurance		38,746.12	40,774.86	43,864.17	35,696.36	35,497.00	28,956.90	35,497.00	36,153.00
4311	Life Insurance		552.59	578.90	588.92	589.54	601.00	536.24	601.00	601.00
4312	Long Term Disability - Man	agement	375.75	497.86	449.82	483.18	496.00	834.34	496.00	496.00
4313	AFLAC Administrative fee -	ER Portion	.00	.00	8.61	25.62	.00	13.75	13.00	.00
4314	Long Term Disability - Unio	on	441.60	501.06	435.54	432.40	442.00	736.00	442.00	442.00
4315	CalPERS Classic ER Contrib	oution	33,542.78	39,050.71	33,771.39	36,803.27	36,152.00	21,063.76	36,152.00	48,107.00
4325	CalPERS PEPRA ER Contrib	ution	4,710.23	5,314.14	8,369.58	9,093.70	10,898.00	6,384.22	10,898.00	9,763.00
4330	Health Savings Account Ad	min fee - ER Por	71.04	77.38	71.99	73.23	71.00	65.74	71.00	71.00
4405	Contractual Services		.00	.00	.00	.00	2,750.00	.00	.00	.00
	Comments									
	Level	Comment								
	Chief Financial Officer	Budget transferred to 4	1201, Lab Intern							
4610	Gasoline Expense	<u> </u>	1,167.22	981.01	1,689.29	1,835.96	1,700.00	1,100.53	1,900.00	2,000.00
4760	Laboratory Supplies		27,927.55	30,162.84	31,359.95	35,748.13	32,000.00	30,685.75	32,000.00	32,000.00
7700	,		21,321.33	30,102.04	31,333.33	33,770.13	32,000.00	30,003.73	32,000.00	32,000.00
	Budget Transactions	- ··						0 10 11 "	T / / /	
	Level	Transaction					Number of Units	Cost Per Unit	Total Amount	
	Proposed	Base					1.0000	31,000.00	31,000.00	



Account	Account Description		2020 Actual Amount	2021 Actual Amount	2022 Actual Amount	2023 Actual Amount	2024 Adopted Budget	2024 Actual Amount	2024 Estimated Amount	2025 Adopted
Fund 10	- Sewer Fund									
Depar	tment 32 - Laboratory Proposed	PE Tests Sewer					1.0000	1,000.00	1,000.00	
								Proposed Totals	\$32,000.00	
4790	Other Supplies		1,411.41	835.29	1,169.92	1,582.69	1,000.00	1,090.16	1,000.00	1,000.00
4810	Postage Expenses		1,203.59	2,188.90	1,525.89	1,590.33	1,250.00	1,666.69	1,250.00	1,250.00
	Budget Transactions									
	Level	Transaction					Number of Units	Cost Per Unit	Total Amount	
	Proposed	Base					1.0000	1,250.00	1,250.00	
								Proposed Totals	\$1,250.00	
4820	Office Supplies		1,149.90	1,098.92	1,469.10	2,089.99	2,000.00	1,969.98	2,000.00	2,000.00
6025	Laboratory Equipment		4,267.49	7,075.55	4,393.76	3,037.35	6,000.00	4,486.69	6,000.00	6,000.00
	Budget Transactions									
	Level	Transaction					Number of Units	Cost Per Unit	Total Amount	
	Proposed	Base					1.0000	6,000.00 Proposed Totals	6,000.00 \$6,000.00	
6030	Service Contracts		3,434.78	3,421.99	2,951.29	3,855.24	3,200.00	6,199.49	3,200.00	3,200.00
0030			3,434.76	3,421.99	2,951.29	3,033.24	3,200.00	6,199.49	3,200.00	3,200.00
	Budget Transactions	-						6 . 5 . 11 "	T	
	Level	Transaction Clean Harbors					Number of Units 1.0000	Cost Per Unit	Total Amount 1,000.00	
	Proposed Proposed	Evoqua					1.0000	1,000.00 1,500.00	1,500.00	
	Proposed	Misc					1.0000	700.00	700.00	
							1.0000	Proposed Totals	\$3,200.00	
6041	Buildings		.00	.00	.00	.00	500.00	.00	500.00	500.00
6042	Grounds & Maintenance		.00	.00	.00	.00	100.00	.00	100.00	100.00
6056	Radio Repairs - Replacement		.00	.00	.00	.00	150.00	.00	150.00	150.00
6075	Safety Equipment - Physicals		463.61	492.76	343.43	473.04	800.00	497.12	800.00	800.00
6110	Monitoring		27,990.00	46,828.86	27,911.33	53,156.17	30,000.00	28,775.64	30,000.00	30,000.00
	Budget Transactions									
	Level	Transaction					Number of Units	Cost Per Unit	Total Amount	
	Proposed	Base					1.0000	30,000.00 Proposed Totals	30,000.00 \$30,000.00	
6200	Travel - Meetings - Education		3,509.75	309.52	485.65	2,620.01	4,625.00	1,658.95	4,625.00	4,625.00
0200	Budget Transactions		5,505.75	303.32	-to3.03	2,020.01	4,025.00	1,050.95	7,023.00	7,025.00
	Level	Transaction					Number of Units	Cost Per Unit	Total Amount	
	Proposed	50% Water					1.0000	(4,625.00)	(4,625.00)	
		, , , , , , , , , , , , , , , , , , , ,					2.000	(,,020.00)	(1,320.00)	



Account	Account Description		2020 Actual Amount	2021 Actual Amount	2022 Actual Amount	2023 Actual Amount	2024 Adopted Budget	2024 Actual Amount	2024 Estimated Amount	2025 Adopted
	- Sewer Fund		Amount	Amount	Amount	Amount	Daaget	Amount	Amount	2023 Adopted
	ment 32 - Laboratory									
	Proposed	Base					1.0000	250.00	250.00	
	Proposed	Misc. Training Courses					3.0000	1,000.00	3,000.00	
	Proposed	NELAC Conference					2.0000	3,000.00	6,000.00	
								Proposed Totals	\$4,625.00	
6250	Dues - Memberships - Certifica	tion	1,483.70	7,403.93	1,698.44	10,011.00	3,385.00	1,877.36	3,385.00	3,385.00
	Budget Transactions									
	Level	Transaction					Number of Units	Cost Per Unit	Total Amount	
	Proposed	50% Water					1.0000	(3,390.00)	(3,390.00)	
	Proposed	Dept of Toxic Substances	Control EPA Annual F	Fee			1.0000	225.00	225.00	
	Proposed	ELAP fees					1.0000	6,550.00	6,550.00	
								Proposed Totals	\$3,385.00	
6520	Supplies		.00	27.59	135.27	.00	100.00	.00	100.00	100.00
6650	Regulatory Operating Permits		622.24	258.79	.00	7.50	3,600.00	4,257.50	3,600.00	2,590.00
	Budget Transactions									
	Level	Transaction					Number of Units	Cost Per Unit	Total Amount	
	Proposed	Base					1.0000	2,590.00	2,590.00	
								Proposed Totals	\$2,590.00	
8042	Replace Discreet Analyzer		.00	.00	.00	.00	.00	.00	75,000.00	.00
8311	Replace Hydrolab Data Sonde		.00	.00	.00	.00	.00	.00	10,000.00	.00
8419	Replace Raw Sampler		.00	.00	.00	.00	10,000.00	.00	10,000.00	.00
8420	Bacteria Incubator		.00	.00	.00	.00	10,000.00	.00	10,000.00	.00
	Department 32	2 - Laboratory Totals	\$437,014.33	\$490,609.91	\$488,090.98	\$529,343.24	\$538,676.00	\$443,393.46	\$608,075.00	\$588,722.00



Account	Account Description		2020 Actual Amount	2021 Actual Amount	2022 Actual Amount	2023 Actual Amount	2024 Adopted Budget	2024 Actual Amount	2024 Estimated Amount	2025 Adopted
Fund 10	- Sewer Fund									
Depar	tment 34 - Water Reuse									
4101	Regular Salaries - Wages		360,880.77	320,485.43	338,439.29	223,349.54	240,217.00	208,095.40	240,217.00	266,261.00
4102	Wages Overtime		14,010.26	10,666.67	15,747.80	20,545.10	16,000.00	13,534.62	16,000.00	15,000.00
4103	Wages Double Time		652.36	1,400.88	1,016.70	462.57	1,000.00	217.38	1,000.00	1,000.00
4201	Wages - Part Time		.00	.00	1,142.41	.00	18,000.00	.00	18,000.00	18,000.00
4202	Wages - Part Time Overtime		.00	.00	261.39	.00	.00	.00	.00	.00
4301	FICA Taxes		24,334.86	23,092.08	26,020.53	18,694.03	21,054.00	16,881.21	21,054.00	22,970.00
4302	Dental Self Insured		5,639.20	4,072.17	6,657.55	5,281.97	5,118.00	4,393.00	5,118.00	5,552.00
4304	Vision		1,135.68	888.39	997.12	870.54	852.00	707.05	852.00	852.00
4305	Retirement Health Savings Ac	ccount	6,755.98	5,662.47	5,674.80	4,388.06	4,293.00	3,735.66	4,293.00	4,809.00
4306	Workers Compensation		7,949.75	6,360.30	5,593.26	11,282.43	6,935.00	3,894.05	6,935.00	7,553.00
4308	Uniforms		1,082.61	984.89	1,195.85	1,220.03	1,000.00	5,010.19	1,000.00	1,000.00
4309	Health Savings Account - ER	Portion	3,700.00	1,300.00	.00	2,600.00	2,400.00	2,600.00	2,400.00	2,600.00
4310	ACWA Medical Insurance		74,196.90	56,316.73	68,436.62	57,263.14	51,984.00	44,142.00	51,947.00	58,222.00
4311	Life Insurance		997.26	847.76	813.53	603.93	591.00	490.35	591.00	591.00
4312	Long Term Disability - Manag	ement	954.72	1,005.72	515.94	.00	.00	.00	.00	.00
4314	Long Term Disability - Union		635.04	437.36	614.64	637.38	629.00	543.48	629.00	645.00
4315	CalPERS Classic ER Contributi	ion	79.01	101.02	79.03	783.58	.00	.00	.00	.00
4325	CalPERS PEPRA ER Contributi	on	23,063.86	22,273.14	20,243.98	17,648.48	18,226.00	15,803.17	18,226.00	20,053.00
4330	Health Savings Account Admi	n fee - ER Por	70.80	34.06	17.70	18.27	35.00	29.16	35.00	35.00
4405	Contractual Services		4,516.63	4,137.90	2,220.62	250.00	15,025.00	.00	.00	15,025.00
	Budget Transactions									
	Level	Transaction					Number of Units	Cost Per Unit	Total Amount	
	Proposed	CalFire (placeholder)					1.0000	25.00	25.00	
	Proposed	Conservation Camp					1.0000	5,000.00	5,000.00	
	Proposed	Dam Settlement Monitoring	(placeholder every	/ 5 yrs, last FY24)			1.0000	25.00	25.00	
	Proposed	Nevada Division of Forestry					1.0000	5,000.00	5,000.00	
	Proposed	Stanislaus Farm Supply					1.0000	5,000.00	5,000.00	
								Proposed Totals	\$15,050.00	
4475	Legal-Special Projects		22,508.00	1,483.50	4,762.50	562.50	500.00	782.00	1,000.00	500.00
4476	Legal Litigation Confidential		.00	76,110.00	257,098.50	299,611.10	.00	643,902.40	200,000.00	.00
4480	Legal-Regular		13,187.00	1,725.00	10,278.00	28,635.00	1,000.00	299.00	500.00	1,000.00
4610	Gasoline Expense		11,855.04	10,645.09	11,652.62	8,227.38	10,000.00	7,092.24	10,000.00	10,000.00
4620	Diesel Expense		7,406.94	4,352.09	15,316.34	18,704.67	15,000.00	9,152.81	15,000.00	15,000.00
4630	Oil & Lubricants		111.26	411.25	778.98	160.27	1,200.00	880.72	1,400.00	1,200.00





Account	Account Description	2020 Actual Amount	2021 Actual Amount	2022 Actual Amount	2023 Actual Amount	2024 Adopted Budget	2024 Actual Amount	2024 Estimated Amount	2025 Adopted
	- Sewer Fund								
Depar 4790	tment 34 - Water Reuse Other Supplies	.00	8,231.14	727.35	180.37	7,000.00	101.95	2,000.00	7,000.00
	Budget Transactions <i>Level</i> Proposed	Transaction Stanislaus Farm Supplies Herbicide				Number of Units 1.0000	Cost Per Unit 7,000.00 Proposed Totals	7,000.00 \$7,000.00	
4820	Office Supplies	547.66	1,129.28	125.93	1,073.21	800.00	887.33	800.00	800.00
5020 6042	Equipment Rental- Lease Grounds & Maintenance	10,382.39 38,211.46	865.90 57,105.21	2,680.18 174,349.28	22,568.28 65,925.47	20,000.00 60,001.00	16,524.62 15,601.09	20,000.00 50,000.00	20,000.00 53,501.00
	Comments <i>Level</i> Base	Comment Removed 1x Harvey Place Aeration Systems \$1				·			
	Budget Transactions <i>Level</i> Proposed	Transaction Base Budget				Number of Units 1.0000	Cost Per Unit 44,975.00	Total Amount 44,975.00	
	Proposed	Disc in field/Plant Cover Crop (every 7 yrs)				1.0000	25.00	25.00	
	Proposed Proposed	Hay Cutting Equipment and Repair Tamarack Fire Hazard Tree Removal (placeholo	dor)			1.0000 1.0000	8,500.00 1.00	8,500.00 1.00	
	rroposcu	ramarack fire flazara free Kemovai (placehole	ici)			1.0000	Proposed Totals	\$53,501.00	
6047	Force Mains	4,305.77	.00	.00	.00	8,000.00	.00	.00	4,000.00
	Budget Transactions <i>Level</i> Proposed	Transaction C-Line (placeholder)				Number of Units 1.0000	Cost Per Unit 4,000.00 Proposed Totals	Total Amount 4,000.00 \$4,000.00	
6051 6071 6073 6075 6200	Pump Stations Shop Supplies Small Tools Safety Equipment - Physicals Travel - Meetings - Education	5,665.26 462.77 2,751.60 1,484.06 4,024.76	6,542.84 1,423.74 3,851.43 1,647.38 171.00	8,153.14 5,049.05 2,972.80 2,106.85 8,177.44	5,248.37 1,489.31 2,472.67 3,873.19 1,470.51	4,000.00 500.00 2,000.00 2,650.00 1,900.00	13,760.33 283.97 827.37 4,445.80 2,608.42	.00 500.00 2,000.00 2,650.00 2,000.00	8,000.00 500.00 2,000.00 2,650.00 1,925.00
	Budget Transactions Level Proposed Proposed Proposed Proposed Proposed Proposed	Transaction American Public Works Association Annual Supervisor Trainings JPIA Base CA Alfalfa & Forage Symposium (placeholer) QAC Herbicide License (Placeholder every 2yrs))			Number of Units 1.0000 1.0000 1.0000 1.0000 3.0000	Cost Per Unit 25.00 1,000.00 300.00 25.00 25.00	Total Amount 25.00 1,000.00 300.00 25.00 75.00	



Account	Account Description		2020 Actual Amount	2021 Actual Amount	2022 Actual Amount	2023 Actual Amount	2024 Adopted Budget	2024 Actual Amount	2024 Estimated Amount	2025 Adopted
	- Sewer Fund									
Depar	tment 34 - Water Reuse Proposed	Virtual Training					1.0000	500.00 Proposed Totals	\$1,925.00	
6250	Dues - Memberships - Certifica	tion	2,558.00	2,143.99	1,765.74	1,614.49	2,452.00	1,672.00	2,452.00	2,452.00
	Budget Transactions Level Proposed	Transaction AAMSI Glaze CWEA Irrigation Association Misc Northern Tool & Equipment Pesticide App Prof Assoc (Pesticide Qualified Applicat SWRCB - D2 Goligoski SWRCB - T2 Goligoski Water Reuse Assoc	Annual Membership)				Number of Units 1.0000 1.0000 1.0000 1.0000 1.0000 1.0000 1.0000 1.0000 1.0000 1.0000	Cost Per Unit 150.00 192.00 425.00 175.00 40.00 50.00 60.00 80.00 80.00 1,100.00	Total Amount 150.00 192.00 425.00 175.00 40.00 150.00 60.00 80.00 80.00 1,100.00	
	Froposed	water Neuse Assoc					1.0000	Proposed Totals	\$2,452.00	
6310 6360 6520	Telephone Propane Supplies		7,825.52 6,558.59 194.89	8,162.85 5,641.18 347.04	10,111.66 7,290.24 620.10	6,905.01 8,892.31 273.03	7,600.00 6,500.00 500.00	6,909.38 7,081.58 180.36	7,600.00 6,500.00 500.00	7,600.00 6,500.00 500.00
	Budget Transactions Level Proposed	Transaction Retirements					Number of Units 1.0000	Cost Per Unit 500.00 Proposed Totals	Total Amount 500.00 \$500.00	
6650	Regulatory Operating Permits Comments Level Accounting Manager	Comment 8% Increase in Dam Fees	63,178.20	41,423.07	56,705.37	61,479.47	54,000.00	63,985.70	54,000.00	57,000.00
	Budget Transactions Level Proposed Proposed Proposed Proposed Proposed Proposed	Transaction BLM CA Dept of Water Resource CA Dept of Water Resource Escalator Great Basin Unified Air Pol	es (ICR Dam)				Number of Units 1.0000 1.0000 1.0000 1.0000 1.0000	Cost Per Unit 4,700.00 20,520.00 19,980.00 6,825.00 75.00	Total Amount 4,700.00 20,520.00 19,980.00 6,825.00 75.00	



Account	Account Description	2020 Actual Amount	2021 Actual Amount	2022 Actual Amount	2023 Actual Amount	2024 Adopted Budget	2024 Actual Amount	2024 Estimated Amount	2025 Adopted
Fund 10	- Sewer Fund								
Depar									
	Proposed US District Court Wat	ter Master				1.0000	4,900.00	4,900.00	
							Proposed Totals	\$57,000.00	
6651	Land Taxes	82,685.52	85,738.41	90,745.62	95,051.90	95,000.00	98,924.02	95,000.00	95,000.00
7566	ICR Compressor Motor	.00	.00	.00	.00	.00	12,112.07	12,113.00	.00
7571	Harvey Reservoir Compressor Replacement	.00	.00	.00	.00	.00	27,027.26	25,000.00	.00
8302	Snowshoe Thompson II Ditch Piping	.00	.00	.00	15,771.25	15,000.00	.00	15,000.00	.00
8532	Shop Roof Repair	.00	.00	.00	.00	.00	.00	.00	25,000.00
8533	Diamond Ditch Road Improvements	.00	.00	.00	.00	.00	.00	.00	30,000.00
8534	HPR Outlet Works, ICR Actuator	.00	.00	.00	.00	.00	.00	.00	5,000.00
	Department 34 - Water Reuse Totals	\$816,560.38	\$779,218.36	\$1,167,156.45	\$1,016,088.81	\$718,962.00	\$1,255,119.14	\$914,312.00	\$797,296.00



SOUTH TAHOE Solver · 1950 · Walei OF THE LIC UTILITY DISTRICT
CUTILITY DISTI

Account	Account Description		2020 Actual Amount	2021 Actual Amount	2022 Actual Amount	2023 Actual Amount	2024 Adopted Budget	2024 Actual Amount	2024 Estimated Amount	2025 Adopted
	- Sewer Fund		Amount	Amount	Amount	Amount	Daaget	Amount	Amount	2023 Adopted
Depar	ment 40 - Administration									
4101	Regular Salaries - Wages		220,462.59	238,447.71	269,216.97	242,855.39	253,819.00	234,549.31	253,819.00	258,530.00
4102	Wages Overtime		14.23	57.36	122.66	219.57	50.00	46.65	50.00	.00
4301	FICA Taxes		13,308.54	14,140.10	11,110.03	14,721.48	15,798.00	13,414.18	15,798.00	16,273.00
4302	Dental Self Insured		2,124.00	2,130.87	3,025.83	2,448.50	2,559.00	2,088.81	2,559.00	2,776.00
4304	Vision		427.41	432.54	446.60	405.87	426.00	335.29	426.00	426.00
4305	Retirement Health Savings Acc	count	3,580.60	3,887.17	4,307.99	4,247.27	4,186.00	3,416.67	4,186.00	4,757.00
4306	Workers Compensation		1,421.94	1,408.14	1,437.49	3,109.81	2,215.00	1,138.37	2,215.00	2,229.00
4309	Health Savings Account - ER Pe	ortion	3,276.07	1,994.51	1,991.21	1,836.40	1,850.00	1,206.92	1,850.00	1,200.00
4310	ACWA Medical Insurance		33,251.88	31,139.80	28,861.49	22,537.69	24,358.00	24,502.33	24,358.00	33,935.00
4311	Life Insurance		560.69	611.38	638.80	611.22	616.00	482.65	616.00	625.00
4312	Long Term Disability - Manage	ment	1,027.53	1,376.55	1,200.78	1,201.71	1,261.00	1,777.54	1,261.00	1,192.00
4313	AFLAC Administrative fee - ER	Portion	.00	.00	.00	.00	50.00	.00	50.00	50.00
4314	Long Term Disability - Union		110.40	128.80	110.40	64.40	110.00	110.40	110.00	110.00
4315	CalPERS Classic ER Contributio	n	30,463.03	36,651.90	45,125.79	39,952.97	39,863.00	14,334.91	39,863.00	38,726.00
4325	CalPERS PEPRA ER Contributio	n	4,304.96	5,093.15	5,287.05	6,881.91	8,752.00	7,311.57	8,752.00	8,934.00
4330	Health Savings Account Admin	fee - ER Por	35.84	36.18	37.30	32.28	35.00	14.45	35.00	18.00
4405	Contractual Services		420.00	32,600.00	43,262.00	20,603.37	54,300.00	.00	.00	.00
	Comments Level Chief Financial Officer	Comment Budget transferred to De	pt. 46, 4405							
4475	Legal-Special Projects		2,335.00	845.25	393.75	4,120.25	2,000.00	69.00	2,000.00	2,000.00
4476	Legal Litigation Confidential		.00	1,790.75	3,337.50	93.75	.00	.00	.00	.00
4480	Legal-Regular		4,111.75	400.50	656.25	3,000.50	500.00	911.75	600.00	500.00
4610	Gasoline Expense		537.53	519.13	1,182.13	543.50	1,100.00	398.18	1,100.00	1,100.00
4820	Office Supplies		1,123.19	619.22	2,697.33	844.42	1,800.00	2,441.59	2,500.00	1,500.00
4920	Printing		.00	2.80	.00	.00	100.00	.00	100.00	100.00
6030	Service Contracts		934.38	1,470.18	1,998.63	1,535.59	1,000.00	1,996.17	1,500.00	1,500.00
6075	Safety Equipment - Physicals		305.62	.00	.00	66.94	100.00	.00	100.00	100.00
6200	Travel - Meetings - Education		2,716.23	1,312.37	1,552.68	5,987.13	1,505.00	2,332.19	2,004.00	2,004.00
	Budget Transactions Level	Transaction					Number of Units	Cost Per Unit	Total Amount	
	Proposed	CASA (Placeholder) 100%	6 Sewer				1.0000	1.00	1.00	
	Proposed	CSDA (Placeholder) Split					1.0000	1.00	1.00	
	Proposed	Int'l Inst Muni Clerks Spli	•				1.0000	500.00	500.00	
	Proposed	Laserfiche	,				1.0000	1,200.00	1,200.00	
	Proposed	Misc Virtual Training					1.0000	300.00	300.00	
	Proposed	Notary (placeholder, last	FY 21/22 next FY25/2	26)			1.0000	1.00	1.00	
		, (,						



Account	Account Description	2020 Actual Amount	2021 Actual Amount	2022 Actual Amount	2023 Actual Amount	2024 Adopted Budget	2024 Actual Amount	2024 Estimated Amount	2025 Adopted
Fund 10	- Sewer Fund								
Depar	rtment 40 - Administration								
	Proposed WEF (Placeholder) 100%	√ Sewer				1.0000	1.00	1.00	
							Proposed Totals	\$2,004.00	
6250	Dues - Memberships - Certification	175.50	.00	189.50	25.50	750.00	4,637.50	500.00	500.00
6520	Supplies	618.07	416.35	487.42	312.79	1,250.00	.36	750.00	750.00
6621	Incentive & Recognition Program	4,744.41	1,568.22	4,983.79	4,484.43	4,650.00	7,266.77	4,650.00	4,650.00
	Department 40 - Administration Totals	\$332,391.39	\$379,080.93	\$433,661.37	\$382,744.64	\$425,003.00	\$324,783.56	\$371,752.00	\$384,485.00



Account	Account Description		2020 Actual Amount	2021 Actual Amount	2022 Actual Amount	2023 Actual Amount	2024 Adopted Budget	2024 Actual Amount	2024 Estimated Amount	2025 Adopted
	- Sewer Fund									
Depart	tment 42 - Board of Directors	S								
4101	Regular Salaries - Wages		11,837.83	12,079.68	12,046.45	12,083.38	12,000.00	9,831.01	12,000.00	12,000.00
4301	FICA Taxes		908.03	927.62	924.74	927.60	918.00	754.44	918.00	918.00
4302	Dental Self Insured		4,268.88	4,276.20	4,135.20	4,199.99	4,265.00	3,674.60	4,265.00	4,627.00
4304	Vision		697.97	709.80	709.80	709.80	710.00	591.50	710.00	710.00
4306	Workers Compensation		80.05	72.69	64.72	147.88	94.00	49.41	94.00	92.00
4310	ACWA Medical Insurance		58,210.79	69,412.02	69,399.96	64,239.61	62,380.00	53,150.10	62,380.00	69,866.00
4311	Life Insurance		114.47	131.40	131.40	131.39	131.00	109.50	131.00	131.00
4475	Legal-Special Projects		.00	.00	.00	.00	250.00	.00	250.00	250.00
4480	Legal-Regular		26,572.25	32,069.75	29,946.25	29,550.00	25,000.00	25,245.00	25,000.00	25,000.00
4820	Office Supplies		1,647.08	66.95	.00	26.75	950.00	.00	500.00	500.00
6200	Travel - Meetings - Education		3,946.50	21.04	.00	1,501.88	250.00	420.00	250.00	250.00
	Budget Transactions									
	Level	Transaction					Number of Units	Cost Per Unit	Total Amount	
	Proposed	CASA (Placeholder) 100% S	ewer				1.0000	1.00	1.00	
	Proposed	CSDA (Placeholder) Split 50					1.0000	1.00	1.00	
	Proposed	Misc Training					1.0000	248.00	248.00	
	·	J						Proposed Totals	\$250.00	
6250	Dues - Memberships - Certifica	ition	25,101.38	21,002.50	21,197.50	23,642.50	26,350.00	18,540.00	26,350.00	26,350.00
	Budget Transactions									
	Level	Transaction					Number of Units	Cost Per Unit	Total Amount	
	Proposed	24/25 estimated increase					1.0000	800.00	800.00	
	Proposed	CASA					1.0000	18,000.00	18,000.00	
	Proposed	CSDA					1.0000	7,550.00	7,550.00	
								Proposed Totals	\$26,350.00	
6520	Supplies		.00	279.94	.00	.00	250.00	.00	250.00	250.00
6610	Election Expense		114.00	12,800.36	.00	8,348.50	.00	228.38	.00	8,500.00
	Budget Transactions									
	Level	Transaction					Number of Units	Cost Per Unit	Total Amount	
	Proposed	Elections every 2 years (last	: FY25, next FY27)				1.0000	8,500.00	8,500.00	
	.,	, , , , , , , , , , , , , , , , , , , ,	,					Proposed Totals	\$8,500.00	
8289	Board Room Security Improver	ments	.00	.00	1,450.90	.00	.00	.00	3,549.00	.00
8418	Replace Boardroom Componen		.00	.00	.00	.00	5,000.00	.00	5,000.00	.00
	Department 42 - Boar		\$133,499.23	\$153,849.95	\$140,006.92	\$145,509.28	\$138,548.00	\$112,593.94	\$141,647.00	\$149,444.00
	- opo									



First 10 - Sewer Fund Department 44 - Human Resources	Account	Account Description		2020 Actual Amount	2021 Actual Amount	2022 Actual Amount	2023 Actual Amount	2024 Adopted Budget	2024 Actual Amount	2024 Estimated Amount	2025 Adopted
1401 Regular Salaries - Wages 105.116.50 90,800.87 131,674.89 130,178.51 139,525.00 108.504.22 139,325.00 145.2724 140.20 140.20 140.20 140.20 140.20 140.20 140.20 140.20 140.20 140.20 140.20 140.20 140.20 140.20 140.20 140.20 140.20 140.20 140.20 140.20 140.20 140.20 140.20 140.20 140.20 140.20 140.20 140.20 140.20 140.20 140.20 140.20 140.20 140.20 140.20 140.20 140.20 140.20 140.20 140.20 140.20 140.20 140.20 140.20 140.20 140.20 140.20 140.20 140.20 140.20 140.20 140.20 140.20 140.20 140.20 140.20 140.20 140.20 140.20 140.20 140.20 140.20 140.20 140.20 140.20 140.20 140.20 140.20 140.20 140.20 140.20 140.20 140.20 140.20 140.20 140.20 140.20 140.20 140.20 140.20 140.20 140.20 140.20 140.20 140.20 140.20 140.20 140.20 140.20 140.20 140.20 140.20 140.20 140.20 140.20 140.20 140.20 140.20 140.20 140.20 140.20 140.20 140.20 140.20 140.20 140.20 140.20 140.20 140.20 140.20 140.20 140.20 140.20 140.20 140.20 140.20 140.20 140.20 140.20 140.20 140.20 140.20 140.20 140.20 140.20 140.20 140.20 140.20 140.20 140.20 140.20 140.20 140.20 140.20 140.20 140.20 140.20 140.20 140.20 140.20 140.20 140.20 140.20 140.20 140.20 140.20 140.20 140.20 140.20 140.20 140.20 140.20 140.20 140.20 140.20 140.20 140.20 140.20 140.20 140.20 140.20 140.20 140.20 140.20 140.20 140.20 140.20 140.20 140.20 140.20 140.20 140.20 140.20 140.20 140.20 140.20 140.20 140.20 140.20 140.20 140.20 140.20 140.20 140.20 140.20 140.20 140.20 140.20 140.20 140.20 140.20 140.20 140.20 140.20 140.20 140.20 140.20 140.20 140.20 140.20 140.20 140.20 140.20 140.20 140.20 140.20 140.20 140.20 140.20 140.20 140.20 140.20 1		· · · · · · · · · · · · · · · · · · ·		7 1110 01110	7 1110 01110	711104110	7.11104116	Dadgot	7 1110 4110	7 1110 0110	2020 / (40)
4102 Wages Overtime	Depart	tment 44 - Human Resource	es								
FICA Tarkes	4101	Regular Salaries - Wages		106,116.50	90,800.87	131,674.89	130,178.51	139,525.00	108,504.22	139,525.00	145,272.00
Part	4102	Wages Overtime		1,971.22	26.68	578.39	445.53	250.00	378.79	250.00	450.00
4305 Retirement Health Savings Account 2,094.78 1,552.34 2,118.23 2,164.19 2,116.00 1,980.32 2,116.00 2,485.64 2,185.66 1,086.00 1,980.32 2,116.00 2,485.64 2,185.66 1,086.00 1,980.32 2,116.00 2,485.64 2,185.66 1,086.00 1,980.32 2,116.00 2,485.64 2,185.66 1,086.00 1,086.00 1,086.00 1,216.44 2,400.00 2,443.44 2,400.00 2,443.44 2,400.00 2,443.44 2,400.00 2,443.44 2,400.00 2,443.44 2,400.00 2,443.44 2,400.00 2,443.44 2,400.00 2,443.44 2,400.00 2,443.44 2,400.00 2,443.44 2,400.00 2,443.44 2,400.00 2,443.44 2,400.00 2,443.44 2,400.00 2,443.44 2,400.00 2,443.44 2,400.00 2,443.44 2,400.00 2,443.44 2,400.00 2,443.44 2,400.00 2,443.44 2,400.00 2,443.44 2,400.00 2,443.44 2,400.00 2,443.44 2,400.00 2,443.44 2,400.00 2,443.44 2,400.00 2,400.44 2,400.00 2,400.44 2,400.00 2,400.44 2,400.00 2,400.44 2,400.00 2,400.44 2,400.00 2,400.44 2,400.00 2,400.44 2,400.00 2,400.44 2,400.00 2,400.44 2,400.00 2,400.44 2,400.00 2,400.44 2,400.00 2,400.44 2,400.00 2,400.44 2,400.00 2,400.44 2,400.00 2,400.44 2,400.00 2,400.44 2,400.00 2,400.44 2,400.00 2,400.44 2,400.00 2,400.44 2,400.00 2,400.44 2,400.44 2,400.44 2,400.44 2,400.44 2,400.44 2,400.44 2,400.44 2,400.44 2,400.44 2,400.44 2,400.44 2,400.44 2,400.44 2,400.44 2,400.44 2,400.44 2,400.44 2,400.44 2,400.44 2,400.44 2,400.44 2,400.44 2,400.44 2,400.44 2,400.44 2,400.44 2,400.44 2,400.44 2,400.44 2,400.44 2,400.44 2,400.44 2,400.44 2,400.44 2,400.44 2,400.44 2,400.44 2,400.44 2,400.44 2,400.44 2,400.44 2,400.44 2,400.44 2,400.44 2,400.44 2,400.44 2,400.44 2,400.44 2,400.44 2,400.44 2,400.44 2,400.44 2,400.44 2,400.44 2,400.44 2,400.44 2,400.44 2,400.44 2,400.44 2,400.44 2,400.44 2,400.44 2,400.44 2,400.44 2,400.44 2,400.44	4301	FICA Taxes		8,055.46	5,478.32	8,612.84	6,801.75	10,220.00	8,472.08	10,220.00	10,565.00
## Retimement Health Savings Account	4302	Dental Self Insured		1,536.02	1,611.97	2,748.52	1,751.46	2,003.00	1,490.58	2,003.00	2,147.00
49.0 Workers Compensation	4304	Vision		304.23	321.51	435.56	276.73	429.00	239.93	429.00	429.00
Health Savings Account - ER Portion 1,280,73 1,209,62 2,435,84 2,435,70 2,400,00 2,494,34 2,400,00 2,400,4310 ACWA Medical Insurance 26,326,32 25,012.06 30,750,53 21,523,46 23,057.00 11,137.99 23,057.00 25,597.00 25,597.00 23,057.00 23,057.00 25,007.00 25,007.00 23,057.00 23,057.00 25,007.00 25,007.00 25,007.00 25,007.00 25,007.00 25,007.00 25,007.00 25,007.00 25,007.00 25,007.00 25,007.00 25,007.00 25,007.00 25,007.00 25,007.00 25,007.00 25,007.00 25,007.00 25,007.00 25,007.00 25,007.00 25,007.00 25,007.00 25,007.00 25,007.00 25,007.00 25,007.00 25,007.00 25,007.00 25,007.00 25,007.00 25,007.00 25,007.00 25,007.00 25,007.00 25,007.00 25,007.00 25,007.00 25,007.00 25,007.00 25,007.00 25,007.00 25,007.00 25,007.00 25,007.00 25,007.00 25,007.00 25,007.00 25,007.00 25,007.00 25,007.00 25,007.00 25,007.00 25,007.00 25,007.00 25,007.00 25,007.00 25,007.00 25,007.00 25,007.00 25,007.00 25,007.00 25,007.00 25,007.00 25,007.00 25,007.00 25,007.00 25,007.00 25,007.00 25,007.00 25,007.00 25,007.00 25,007.00 25,007.00 25,007.00 25,007.00 25,007.00 25,007.00 25,007.00 25,007.00 25,007.00 25,007.00 25,007.00 25,007.00 25,007.00 25,007.00 25,007.00 25,007.00 25,007.00 25,007.00 25,007.00 25,007.00 25,007.00 25,007.00 25,007.00 25,007.00 25,007.00 25,007.00 25,007.00 25,007.00 25,007.00 25,007.00 25,007.00 25,007.00 25,007.00 25,007.00 25,007.00 25,007.00 25,007.00 25,007.00 25,007.00 25,007.00 25,007.00 25,007.00 25,007.00 25,007.00 25,007.00 25,007.00 25,007.00 25,007.00 25,007.00 25,007.00 25,007.00 25,007.00 25,007.00 25,007.00 25,007.00 25,007.00 25,007.00 25,007.00 25,007.00 25,007.00 25,007.00 25,007.00 25,007.00 25,007.00 25,007.00 25,007.00 25,007.00 25,007.00 25,007.00 25,007.00 25,007.	4305	Retirement Health Savings A	ccount	2,094.78	1,552.34	2,118.23	2,164.19	2,116.00	1,980.32	2,116.00	2,485.00
ACMA Medical Insurance 26,326.32 25,012.06 30,750.53 21,523.46 23,057.00 18,137.99 23,057.00 25,597.40	4306	Workers Compensation		705.29	492.90	674.44	1,550.69	1,089.00	598.28	1,089.00	1,121.00
4311 Life Insurance 334,83 419,75 364,19 327,66 562,00 298,71 562,00 552,4	4309	Health Savings Account - ER	Portion	1,280.73	1,209.62	2,435.84	2,435.70	2,400.00	2,434.34	2,400.00	2,400.00
4312 Long Term Disability - Management 499.26 511.91 467.22 523.98 552.00 948.58 552.00 552.00 4313 AFLAC Administrative fee - FR Portion 20.83 18.34 15.38 24.75 25.00 13.75 25.00 25.14 4314 Long Term Disability - Union 110.40 55.20 331.20 110.40 110.00 110.00 110.00 4315 CalPERS Classic ER Contribution 24,055.20 17,725.76 20,680.18 24,445.83 25,236.00 11,025.06 25,236.00 25,719.00 4325 CalPERS PEPRA FR Contribution 0.00 767.49 3,384.76 3,594.65 3,840.00 3,129.71 3,840.00 3,789.00 4405 Contractual Services 11,800.48 5,936.80 26.82 35.95 35.00 29.90 35.00 35.00 4405 Comments Level Comment Level Comment Level Transaction Removed 1x Reorganization Consulting \$5,000 Removed 1x Reorganization Consulting \$5,000 Removed 1x Reorganization Rem	4310	ACWA Medical Insurance		26,326.32	25,012.06	30,750.53	21,523.46	23,057.00	18,137.99	23,057.00	25,597.00
AFIAC Administrative fee - ER Portion 20.83 18.34 15.38 24.75 25.00 13.75 25.00 25.00	4311	Life Insurance		334.83	419.75	364.19	327.66	562.00	298.71	562.00	562.00
11.40 Long Term Disability - Union	4312	Long Term Disability - Manag	gement	499.26	511.91	467.22	523.98	552.00	948.58	552.00	552.00
CalPERS Classic ER Contribution 24,055.20 17,725.76 20,680.18 24,445.83 25,236.00 11,025.06 25,236.00 25,719.00 24,225 CalPERS PEPRA ER Contribution 0.00 767.49 3,384.76 3,594.65 3,840.00 3,129.71 3,940.00 3,789.00 24,445.83 25,236.00 25,000.00 3,129.71 3,940.00 3,789.00 24,445.83 25,236.00 25,000.00 25,000.00 3,129.71 3,940.00 3,789.00 25,000.00 25,000.00 25,000.00 25,000.00 25,000.00 25,000.00 25,000.00 25,000.00 25,000.00 25,000.00 25,000.00 25,000.00 25,000.00 25,000.00 25,000.00 25,000.00 25,000.00 25,000.00 25,000.00 25,000.00 25,000.00 25,000.00 25,000.00 25,000.00 25,000.00 25,000.00 25,000.00 25,000.00 25,000.00 25,000.00 25,000.00 25,000.00 25,000.00 25,000.00 25,000.00 25,000.00 25,000.00 25,000.00 25,000.00 25,000.00 25,000.00 25,000.00 25,000.00 25,000.00 25,000.00 25,000.00 25,000.00 25,000.00 25,000.00 25,000.00 25,000.00 25,000.00 25,000.00 25,000.00 25,000.00 25,000.00 25,000.00 25,000.00 25,000.00 25,000.00 25,000.00 25,000.00 25,000.00 25,000.00 25,000.00 25,000.00 25,000.00 25,000.00 25,000.00 25,000.00 25,000.00 25,000.00 25,000.00 25,000.00 25,000.00 25,000.00 25,000.00 25,000.00 25,000.00 25,000.00 25,000.00 25,000.00 25,000.00 25,000.00 25,000.00 25,000.00 25,000.00 25,000.00 25,000.00 25,000.00 25,000.00 25,000.00 25,000.00 25,000.00 25,000.00 25,000.00 25,000.00 25,000.00 25,000.00 25,000.00 25,000.00 25,000.00 25,000.00 25,000.00 25,000.00 25,000.00 25,000.00 25,000.00 25,000.00 25,000.00 25,000.00 25,000.00 25,000.00 25,000.00 25,000.00 25,000.00 25,000.00 25,000.00 25,000.00 25,000.00 25,000.00 25,000.00 25,000.00 25,000.00 25,000.00 25,000.00 25,000.00 25,000.00 25,000.00 25,000.00 25,000.00 25,000.00 25,000.00 25,000.00 25,000.00 25,000.00 25,000.00	4313	AFLAC Administrative fee - El	R Portion	20.83	18.34	15.38	24.75	25.00	13.75	25.00	25.00
CalPERS PEPRA ER Contribution 0.0 767.49 3,384.76 3,594.65 3,840.00 3,129.71 3,840.00 3,789.01 4330 Health Savings Account Admin fee - ER Por 17.42 8.80 26.82 35.95 35.00 29.90 35.00 35.00 4405 Contractual Services 11,800.48 5,936.80 3,006.60 16,231.60 25,000.00 34,178.10 30,000.00 20,875.00	4314	Long Term Disability - Union		110.40	55.20	331.20	110.40	110.00	184.00	110.00	110.00
Health Savings Account Admin fee - ER Por 17.42 8.80 26.82 35.95 35.00 29.90 35.00 35.00 35.00 35.00 35.00 35.00 35.00 35.00 35.00 35.00 35.00 35.00 35.00 35.00 35.00 35.00 35.00 35.00 35.00 35.00 35.00 35.00 35.00 35.00 35.00 35.00 35.00 35.00 35.00 35.00 35.00 35.00 35.00 35.00 35.00 35.00 35.00 35.00 35.00 35.00 35.00 35.00 35.00 35.00 35.00 35.00 35.00 35.00 35.00 35.00 35.00 35.00 35.00 35.00 35.00 35.00 35.00 35.00 35.00 35.00 35.00 35.00 35.00 35.00 35.00 35.00 35.00 35.00 35.00 35.00 35.00 35.00 35.00 35.00 35.00 35.00 35.00 35.00 35.00 35.00 35.00 35.00 35.00 35.00 35.00 35.00 35.00 35.00 35.00 35.00 35.00 35.00 35.00 35.00 35.00 35.00 35.00 35.00 35.00 35.00 35.00 35.00 35.00 35.00 35.00 35.00 35.00 35.00 35.00 35.00 35.00 35.00 35.00 35.00 35.00 35.00 35.00 35.00 35.00 35.00 35.00 35.00 35.00 35.00 35.00 35.00 35.00 35.00 35.00 35.00 35.00 35.00 35.00 35.00 35.00 35.00 35.00 35.00 35.00 35.00 35.00 35.00 35.00 35.00 35.00 35.00 35.00 35.00 35.00 35.00 35.00 35.00 35.00 35.00 35.00 35.00 35.00 35.00 35.00 35.00 35.00 35.00 35.00 35.00 35.00 35.00 35.00 35.00 35.00 35.00 35.00 35.00 35.00 35.00 35.00 35.00 35.00 35.00 35.00 35.00 35.00 35.00 35.00 35.00 35.00 35.00 35.00 35.00 35.00 35.00 35.00 35.00 35.00 35.00 35.00 35.00 35.00 35.00 35.00 35.00 35.00 35.00 35.00 35.00 35.00 35.00 35.00 35.00 35.00 35.00 35.00 35.00 35.00 35.00 35.00 35.00 35.00 35.00 35.00 35.00 35.00 35.00 35.00 35.00 35.00 35.00 35.00 35.00 35.00 35.00 35.00 35.00 35.00 35.00 35.00 35.00 35.00 35.00 35.00 35.00 35.00 35.00 35.00 35.00 3	4315	CalPERS Classic ER Contribut	ion	24,055.20	17,725.76	20,680.18	24,445.83	25,236.00	11,025.06	25,236.00	25,719.00
Contractual Services 11,800.48 5,936.80 3,006.60 16,231.60 25,000.00 34,178.10 30,000.00 20,875.00	4325	CalPERS PEPRA ER Contribut	ion	.00	767.49	3,384.76	3,594.65	3,840.00	3,129.71	3,840.00	3,789.00
Comments Level Comment	4330	Health Savings Account Admi	in fee - ER Por	17.42	8.80	26.82	35.95	35.00	29.90	35.00	35.00
Level Comment Removed 1x 860 Evaluation Facilitator \$5,000 Removed 1x Reorganization Consulting \$5,000	4405	Contractual Services		11,800.48	5,936.80	3,006.60	16,231.60	25,000.00	34,178.10	30,000.00	20,875.00
Base Removed 1x 360 Evaluation Facilitator \$5,000 Removed 1x Reorganization Consulting \$5,000		Comments									
Removed 1x Reorganization Consulting \$5,000		Level	Comment								
Level Transaction Number of Units Cost Per Unit Total Amount		Base		' '							
Level Transaction Number of Units Cost Per Unit Total Amount		Budget Transactions									
Proposed 50% Water 1.000 (20,875.00) (20,875.00) (20,875.00) (20,875.00) (20,875.00) (20,875.00) (20,875.00) (20,875.00) (20,875.00) (20,875.00) (20,875.00) (20,875.00) (20,875.00) (20,875.00) (20,875.00) (20,875.00) (20,875.00) (20,875.00) (20,875.00) (20,875.00) (20,875.00) (20,875.00) (20,875.00) (20,875.00) (20,875.00) (20,875.00) (20,875.00) (20,875.00) (20,875.00) (20,875.00) (20,875.00) (20,875.00) (20,875.00) (20,875.00) (20,875.00) (20,875.00) (20,875.00) (20,875.00) (20,875.00) (20,875.00) (20,875.00) (20,875.00) (20,875.00) (20,875.00) (20,875.00) (20,875.00) (20,875.00) (20,875.00) (20,875.00) (20,875.00) (20,875.00) (20,875.00) (20,875.00) (20,875.00) (20,875.00) (20,875.00) (20,875.00) (20,875.00) (20,875.00) (20,875.00) (20,875.00) (20,875.00) (20,875.00) (20,875.00) (20,875.00) (20,875.00) (20,875.00) (20,875.00) (20,875.00) (20,875.00) (20,875.00) (20,875.00) (20,875.00) (20,875.00) (20,875.00) (20,875.00) (20,875.00) (20,875.00) (20,875.00) (20,875.00) (20,875.00) (20,875.00) (20,875.00) (20,875.00) (20,875.00) (20,875.00) (20,875.00) (20,875.00) (20,875.00) (20,875.00) (20,875.00) (20,875.00) (20,875.00) (20,875.00) (20,875.00) (20,875.00) (20,875.00) (20,875.00) (20,875.00) (20,875.00) (20,875.00) (20,875.00) (20,875.00) (20,875.00) (20,875.00) (20,875.00) (20,875.00) (20,875.00) (20,875.00) (20,875.00) (20,875.00) (20,875.00) (20,875.00) (20,875.00) (20,875.00) (20,875.00) (20,875.00) (20,875.00) (20,875.00) (20,875.00) (20,875.00) (20,875.00) (20,875.00) (20,875.00) (20,875.00) (20,875.00) (20,875.00) (20,875.00) (20,875.00) (20,875.00) (20,875.00) (20,875.00) (20,875.00) (20,875.00) (20,875.00) (20,875.00) (20,875.00) (20,875.00) (20,875.00) (20,875.00) (20,875.00) (20,875.00) (20,875.00) (20,875.00)			Transaction					Number of Units	Cost Per Unit	Total Amount	
Proposed Proposed Proposed Proposed MHN 1.0000 3,00.00 3,00.00 3,750.00 3,750.00 3,750.00 3,750.00 3,750.00 3,750.00 25,000.00 25,000.00 25,000.00 10,000.00 10,000.00 10,000.00 10,000.00 10,000.00 10,000.00 10,000.00 10,000.00 10,000.00 10,000.00 10,000.00 10,000.00 10,000.00 10,000.00 10,000.00 10,000.00 10,000.00 10,000.00 10,000.00 10,000.00 10,000.00 10,000.00 10,000.00 10,000.00 10,000.00 10,000.00 10,000.00 10,000.00 10,000.00 10,000.00 10,000.00 10,000.00 10,000.00 10,000.00 10,000.00 10,000.00 10,000.00 10,000.00 10,000.00 10,000.00 10,000.00 10,000.00 10,000.00 10,000.00 10,000.00 10,000.00 10,000.00 10,000.00 10,000.00 10,000.00 10,000.00 10,000.00 10,000.00 10,000.00 10,000.00 10,000.00 10,000.00 10,000.00 10,000.00 10,000.00 10,000.00 10,000.00 10,000.00 10,000.00 10,000.00 10,000.00 10,000.00 10,000.00 10,000.00 10,000.00 10,000.00 10,000.00 10,000.00 10,000.00 10,000.00 10,000.00 10,000.00 10,000.00 10,000.00 10,000.00 10,000.00 10,000.00 10,000.00 10,000.00 10,000.00 10,000.00 10,000.00 10,000.00 10,000.00 10,000.00 10,000.00 10,000.00 10,000.00 10,000.00 10,000.00 10,000.00 10,000.00 10,000.00 10,000.00 10,000.00 10,000.00 10,000.00 10,000.00 10,000.00 10,000.00 10,000.00 10,000.00 10,000.00 10,000.00 10,000.00 10,000.00 10,000.00 10,000.00 10,000.00 10,000.00 10,000.00 10,000.00 10,000.00 10,000.00 10,000.00 10,000.00 10,000.00 10,000.00 10,000.00 10,000.00 10,000.00 10,000.00 10,000.00 10,000.00 10,000.00 10,000.00 10,000.00 10,000.00 10,000.00 10,000.00 10,000.00 10,000.00 10,000.00 10,000.00 10,000.00 10,000.00 10,000.00 10,000.00 10,000.00 10,000.00 10,000.00 10,000.00 10,000.00 10,000.00 10,000.00 10,000.00 10,000.00 10,000.00 10,000.00 10,000.00 10,000.00 10,000.00 10,000.00 10,000.00 10,000.00 10,000.00 10,000.00 10,000.00 10,000.00 10,000.00 10,000.00 10,000.00 10,000.00 10,000.00 10,000.00 10,000.00 10,000.00 10,000.00 10,000.00 10,000.00 10,000.00 10,000.00 10,000.00 10,000.00 10,000.00 10,000.00 10,000.00 10,000.00 10,000.00 10,000.00 10,000.0											
Proposed Proposed Proposed Temp EE - Admin Support 1.0000 3,750.00 25,000.00 25,000.00 25,000.00 25,000.00 10,000.00 10,000.00 10,000.00 10,000.00 10,000.00 10,000.00 10,000.00 10,000.00 10,000.00 10,000.00 10,000.00 10,000.00 10,000.00 10,000.00 10,000.00 10,000.00 10,000.00 10,000.00 10,000.00 10,000.00 10,000.00 10,000.00 10,000.00 10,000.00 10,000.00 10,000.00 10,000.00 10,000.00 10,000.00 10,000.00 10,000.00 10,000.00 10,000.00 10,000.00 10,000.00 10,000.00 10,000.00 10,000.00 10,000.00 10,000.00 10,000.00 10,000.00 10,000.00 10,000.00 10,000.00 10,000.00 10,000.00 10,000.00 10,000.00 10,000.00 10,000.00 10,000.00 10,000.00 10,000.00 10,000.00 10,000.00 10,000.00 10,000.00 10,000.00 10,000.00 10,000.00 10,000.00 10,000.00 10,000.00 10,000.00 10,000.00 10,000.00 10,000.00 10,000.00 10,000.00 10,000.00 10,000.00 10,000.00 10,000.00 10,000.00 10,000.00 10,000.00 10,000.00 10,000.00 10,000.00 10,000.00 10,000.00 10,000.00 10,000.00 10,000.00 10,000.00 10,000.00 10,000.00 10,000.00 10,000.00 10,000.00 10,000.00 10,000.00 10,000.00 10,000.00 10,000.00 10,000.00 10,000.00 10,000.00 10,000.00 10,000.00 10,000.00 10,000.00 10,000.00 10,000.00 10,000.00 10,000.00 10,000.00 10,000.00 10,000.00 10,000.00 10,000.00 10,000.00 10,000.00 10,000.00 10,000.00 10,000.00 10,000.00 10,000.00 10,000.00 10,000.00 10,000.00 10,000.00 10,000.00 10,000.00 10,000.00 10,000.00 10,000.00 10,000.00 10,000.00 10,000.00 10,000.00 10,000.00 10,000.00 10,000.00 10,000.00 10,000.00 10,000.00 10,000.00 10,000.00 10,000.00 10,000.00 10,000.00 10,000.00 10,000.00 10,000.00 10,000.00 10,000.00 10,000.00 10,000.00 10,000.00 10,000.00 10,000.00 10,000.00 10,000.00 10,000.00 10,000.00 10,000.00 10,000.00 10,000.00 10,000.00 10,000.00 10,000.00 10,000.00 10,000.00 10,000.00 10,000.00 10,000.00 10,000.00 10,000.00 10,000.00 10,000.00 10,000.00 10,000.00 10,000.00 10,000.00 10,000.00 10,000.00 10,000.00 10,000.00 10,000.00 10,000.00 10,000.00 10,000.00 10,000.00 10,000.00 10,000.00 10,000.00 10,000.00 10,		•									
Proposed Temp EE - Admin Support Unforeseen 1.0000 25,000.00 10,000.00 10,000.00 10,000.00 10,000.00 10,000.00 10,000.00 10,000.00 10,000.00 10,000.00 10,000.00 10,000.00 10,000.00 10,000.00 10,000.00 10,000.00 10,000.00 10,000.00 10,000.00 10,000.00 10,000.00 10,000.00 10,000.00 10,000.00 10,000.00 10,000.00 10,000.00 10,000.00 10,000.00 10,000.00 10,000.00 10,000.00 10,000.00 10,000.00 10,000.00 10,000.00 10,000.00 10,000.00 10,000.00 10,000.00 10,000.00 10,000.00 10,000.00 10,000.00 10,000.00 10,000.00 10,000.00 10,000.00 10,000.00 10,000.00 10,000.00 10,000.00 10,000.00 10,000.00 10,000.00 10,000.00 10,000.00 10,000.00 10,000.00 10,000.00 10,000.00 10,000.00 10,000.00 10,000.00 10,000.00 10,000.00 10,000.00 10,000.00 10,000.00 10,000.00 10,000.00 10,000.00 10,000.00 10,000.00 10,000.00 10,000.00 10,000.00 10,000.00 10,000.00 10,000.00 10,000.00 10,000.00 10,000.00 10,000.00 10,000.00 10,000.00 10,000.00 10,000.00 10,000.00 10,000.00 10,000.00 10,000.00 10,000.00 10,000.00 10,000.00 10,000.00 10,000.00 10,000.00 10,000.00 10,000.00 10,000.00 10,000.00 10,000.00 10,000.00 10,000.00 10,000.00 10,000.00 10,000.00 10,000.00 10,000.00 10,000.00 10,000.00 10,000.00 10,000.00 10,000.00 10,000.00 10,000.00 10,000.00 10,000.00 10,000.00 10,000.00 10,000.00 10,000.00 10,000.00 10,000.00 10,000.00 10,000.00 10,000.00 10,000.00 10,000.00 10,000.00 10,000.00 10,000.00 10,000.00 10,000.00 10,000.00 10,000.00 10,000.00 10,000.00 10,000.00 10,000.00 10,000.00 10,000.00 10,000.00 10,000.00 10,000.00 10,000.00 10,000.00 10,000.00 10,000.00 10,000.00 10,000.00 10,000.00 10,000.00 10,000.00 10,000.00 10,000.00 10,000.00 10,000.00 10,000.00 10,000.00 10,000.00 10,000.00 10,000.00 10,000.00 10,000.00 10,000.00 10,000.00 10,000.00 10,000.00 10,000.00 10,000.00 10,000.00 10,000.00 10,000.00 10,000.00 10,000.00 10,000.00 10,000.00 10,000.00 10,000.00 10,000.00 10,000.00 10,000.00 10,000.00 10,000.00 10,000.00 10,000.00 10,000.00 10,000.00 10,000.00 10,000.00 10,000.00 10,000.00 10,000.00 10,000.00 10,000.00 10,000.00 10,000.00 10,00		•							•	· ·	
Proposed Unforeseen		•							•		
Proposed Totals \$20,875.00		•							•	· ·	
Budget Transactions Level Transaction Proposed Personnel Legal 1.0000 10,000.00 10,000.00 Proposed Totals \$10,000.00		Порозец	Omoreseen					1.0000	·	·	
Proposed Personnel Legal Proposed Totals Proposed Totals Proposed Totals	4445	Personnel Legal		7,064.78	34,012.15	7,901.80	11,277.25	10,000.00	1,616.85	10,000.00	10,000.00
Proposed Personnel Legal 1.0000 10,000.00 10,000.00 Proposed Totals \$10,000.00 \$10,000.00		Budget Transactions									
Proposed Totals \$10,000.00		Level	Transaction					Number of Units	Cost Per Unit	Total Amount	
		Proposed	Personnel Legal					1.0000	10,000.00	10,000.00	
4810 Postage Expenses .00 .00 15.75 .00 75.00 .00 75.00 75.00 75.00									Proposed Totals	\$10,000.00	
	4810	Postage Expenses		.00	.00	15.75	.00	75.00	.00	75.00	75.00





Account	Account Description	2	020 Actual Amount	2021 Actual Amount	2022 Actual Amount	2023 Actual Amount	2024 Adopted Budget	2024 Actual Amount	2024 Estimated Amount	2025 Adopted
Fund 10	- Sewer Fund									
Depar 4820	tment 44 - Human Resources Office Supplies	5	893.30	528.83	632.70	682.08	1,100.00	1,323.21	1,100.00	1,100.00
	Budget Transactions Level Proposed Proposed Proposed Proposed	Transaction 50% Water HR Office Supplies Office Supply Allocation (Accou	unting JE)				Number of Units 1.0000 1.0000 1.0000 1.0000	Cost Per Unit (1,100.00) 1,000.00 1,000.00 200.00 Proposed Totals	Total Amount (1,100.00) 1,000.00 1,000.00 200.00 \$1,100.00	
4830	Subscription Expense		91.74	.00	92.58	209.99	125.00	112.16	.00	125.00
4920	Printing		.00	.00	.00	.00	100.00	.00	.00	100.00
4930	Ads-Legal Notices		7,291.23	3,472.00	8,869.00	17,702.97	7,525.00	11,690.86	7,525.00	7,525.00
	Budget Transactions Level Proposed Proposed	Transaction 50% Water Recruiting					Number of Units 1.0000 7.0000	Cost Per Unit (7,525.00) 2,150.00 Proposed Totals	Total Amount (7,525.00) 15,050.00 \$7,525.00	
6030	Service Contracts		9,759.52	11,249.86	9,372.99	11,392.36	10,300.00	8,601.69	10,300.00	11,575.00
	Budget Transactions Level Proposed Proposed Proposed Proposed Proposed	Transaction 50% Water ADP-HR \$11.90 per ee/month Copier Neogov (5% estimated increase	se)				Number of Units 1.0000 1.0000 1.0000 1.0000	Cost Per Unit (11,575.00) 17,150.00 1,000.00 5,000.00 Proposed Totals	Total Amount (11,575.00) 17,150.00 1,000.00 5,000.00 \$11,575.00	
6075	Safety Equipment - Physicals		868.70	4,053.21	1,256.26	1,119.71	2,550.00	1,976.81	1,700.00	2,550.00
	Budget Transactions Level Proposed Proposed Proposed	Transaction 50% Water Hearing tests Portacount calibration					Number of Units 1.0000 1.0000 1.0000	Cost Per Unit (2,550.00) 4,000.00 1,100.00 Proposed Totals	Total Amount (2,550.00) 4,000.00 1,100.00 \$2,550.00	
6079	Safety Programs		20,416.56	6,608.79	16,014.47	7,859.42	30,050.00	20,044.28	28,000.00	30,025.00
	Budget Transactions <i>Level</i> Proposed Proposed	Transaction 50% Water Confined Space training					Number of Units 1.0000 1.0000	Cost Per Unit (30,050.00) 10,000.00	Total Amount (30,050.00) 10,000.00	





Account	Account Description		2020 Actual Amount	2021 Actual Amount	2022 Actual Amount	2023 Actual Amount	2024 Adopted Budget	2024 Actual Amount	2024 Estimated Amount	2025 Adopted
Fund 10 -	Sewer Fund									
Departi	ment 44 - Human Resources									
	Proposed	CPR Training					1.0000	7,000.00	7,000.00	
	Proposed	DATCO					12.0000	375.00	4,500.00	
	Proposed	Food for trainings					1.0000	1,500.00	1,500.00	
	Proposed	Misc (AED & Awards)					1.0000	1,975.00	1,975.00	
	Proposed	Misc safety training					1.0000	5,000.00	5,000.00	
	Proposed	MSDS Online					1.0000	2,500.00	2,500.00	
	Proposed	NIMS training (Placeholder)					1.0000	50.00	50.00	
	Proposed	Safety Consultant					1.0000	15,400.00	15,400.00	
	Proposed	Safety posters					1.0000	1,800.00	1,800.00	
	Proposed	Subscription - Supervisors Sa	fety				1.0000	1,000.00	1,000.00	
	Proposed	Subscription - Top Safety					1.0000	150.00	150.00	
	Proposed	Trench Training					1.0000	8,000.00	8,000.00	
	Proposed	Wellness program					1.0000	1,200.00	1,200.00	
								Proposed Totals	\$30,025.00	
6200	Travel - Meetings - Education		2,751.44	562.99	30.00	400.50	4,100.00	44.40	2,000.00	5,000.00
	Budget Transactions									
	Level	Transaction					Number of Units	Cost Per Unit	Total Amount	
	Proposed	CalGOV					1.0000	1,200.00	1,200.00	
	Proposed	CalPELRA					1.0000	1,700.00	1,700.00	
	Proposed	CalPERS					1.0000	1,200.00	1,200.00	
	Proposed	Misc Training					1.0000	900.00	900.00	
								Proposed Totals	\$5,000.00	
6225	Staff Development		5,854.74	.00	.00	12.50	12,700.00	.00	12,700.00	12,700.00
	Budget Transactions									
	Level	Transaction					Number of Units	Cost Per Unit	Total Amount	
	Proposed	50% Water					1.0000	(12,700.00)	(12,700.00)	
	Proposed	DiSC Management (Placeholo	ler)				1.0000	100.00	100.00	
	Proposed	Food for trainings					1.0000	300.00	300.00	
	Proposed	Supervisor training - Leaders	hip 2022				1.0000	25,000.00	25,000.00	
								Proposed Totals	\$12,700.00	
6250	Dues - Memberships - Certifica	ation	504.50	318.00	299.50	100.00	900.00	190.00	525.00	900.00
	Budget Transactions									
	Level	Transaction					Number of Units	Cost Per Unit	Total Amount	
	Proposed	50% Water					1.0000	(900.00)	(900.00)	
	Proposed	CalPELRA					2.0000	350.00	700.00	
	Proposed	IPMA-HR					1.0000	300.00	300.00	
	Proposed	Misc - other dues					1.0000	400.00	400.00	



A	Assessed Description		2020 Actual	2021 Actual	2022 Actual	2023 Actual	2024 Adopted	2024 Actual	2024 Estimated	2025 Adouted
Account	Account Description		Amount	Amount	Amount	Amount	Budget	Amount	Amount	2025 Adopted
Fund 10	- Sewer Fund									
Depar	tment 44 - Human Resource	ces								
	Proposed	Safety Center (Prima)					1.0000	400.00	400.00	
								Proposed Totals	\$900.00	
6520	Supplies		68.05	32.26	221.35	23.23	50.00	.36	50.00	50.00
6670	Personnel Expense		1,006.74	658.08	1,684.91	6,004.11	1,825.00	4,912.88	3,000.00	1,825.00
	Budget Transactions									
	Level	Transaction					Number of Units	Cost Per Unit	Total Amount	
	Proposed	50% Water					1.0000	(1,825.00)	(1,825.00)	
	Proposed	Background investigations					7.0000	40.00	280.00	
	Proposed	Credit checks					5.0000	40.00	200.00	
	Proposed	Interview lunches					7.0000	150.00	1,050.00	
	Proposed	Miscellaneous					1.0000	520.00	520.00	
	Proposed	Safety meeting snacks					1.0000	1,600.00	1,600.00	
								Proposed Totals	\$1,825.00	
8422	Replace Copier		.00	.00	.00	.00	15,000.00	.00	15,000.00	.00
	Department 44 - Hu	ıman Resources Totals	\$241,800.27	\$213,446.49	\$254,696.90	\$269,206.96	\$332,849.00	\$242,557.84	\$333,424.00	\$325,683.00



Account	Account Description		2020 Actual Amount	2021 Actual Amount	2022 Actual Amount	2023 Actual Amount	2024 Adopted Budget	2024 Actual Amount	2024 Estimated Amount	2025 Adopted
Fund 10	- Sewer Fund									
Depart	ment 46 - Public Affairs/Wa	ater Cons								
4101	Regular Salaries - Wages		58,656.78	57,843.76	75,367.99	75,661.24	117,768.00	64,969.63	117,768.00	81,713.00
4301	FICA Taxes		4,154.40	4,630.88	5,271.57	3,659.13	10,922.00	5,232.76	10,922.00	10,879.00
4302	Dental Self Insured		778.51	710.55	1,066.57	893.49	1,706.00	752.32	1,706.00	1,851.00
4304	Vision		153.80	144.21	158.77	147.29	284.00	121.08	284.00	284.00
4305	Retirement Health Savings Acc	count	981.92	1,040.47	1,235.76	1,273.76	1,936.00	1,238.12	1,936.00	2,350.00
4306	Workers Compensation		274.28	342.84	366.52	868.98	918.00	347.12	918.00	991.00
4309	Health Savings Account - ER F	Portion	1,199.20	1,233.57	1,231.89	1,231.26	1,200.00	1,229.69	1,200.00	1,200.00
4310	ACWA Medical Insurance		12,962.24	12,179.55	13,089.59	11,206.50	23,615.00	9,154.77	23,615.00	17,300.00
4311	Life Insurance		177.63	179.18	204.73	206.41	315.00	192.21	315.00	309.00
4312	Long Term Disability - Manage	ement	62.81	471.41	423.42	459.84	481.00	846.04	481.00	481.00
4314	Long Term Disability - Union		.00	.00	.00	.00	110.00	.00	.00	.00
4315	CalPERS Classic ER Contribution	on	12,104.82	14,032.00	18,471.52	22,288.19	33,883.00	10,079.70	33,883.00	22,535.00
4330	Health Savings Account Admir	n fee - ER Por	19.18	17.98	19.76	18.34	18.00	15.10	18.00	18.00
4405	Contractual Services		21,622.44	6,726.58	1,707.11	20,107.00	1,925.00	35,631.62	1,925.00	53,525.00
	Comments									
	Level	Comment								
	Chief Financial Officer	Added Lobbyist Budgets from	m Admin Dept. 40	moved for FY25 onwa	ırd					
	Budget Transactions									
	Level	Transaction					Number of Units	Cost Per Unit	Total Amount	
	Proposed	DirecTV					1.0000	425.00	425.00	
	Proposed	Doug Houston - Lobbyist					1.0000	9,600.00	9,600.00	
	Proposed	ENS					1.0000	30,000.00	30,000.00	
	Proposed	Platinum - CTA Lobbyist					1.0000	12,000.00	12,000.00	
	Proposed	Website Maintenance					1.0000	1,500.00	1,500.00	
								Proposed Totals	\$53,525.00	
4610	Gasoline Expense		4.65	.00	.00	.00	.00	.00	.00	.00
4810	Postage Expenses		.00	.00	.00	.00	6,000.00	.00	6,000.00	500.00
	Comments									
	Level	Comment								
	Base	Removed 1x Prop 218 Mailir	ng \$10,000							
		•	3. 7							
	Budget Transactions									
	Level	Transaction					Number of Units	Cost Per Unit	Total Amount	
	Proposed	50% to water					1.0000	(500.00)	(500.00)	
	Proposed	Base					1.0000	1,000.00	1,000.00	
								Proposed Totals	\$500.00	
4820	Office Supplies		181.37	148.98	158.30	283.53	750.00	202.17	750.00	750.00





Account	Account Description		2020 Actual Amount	2021 Actual Amount	2022 Actual Amount	2023 Actual Amount	2024 Adopted Budget	2024 Actual Amount	2024 Estimated Amount	2025 Adopted
Fund 10	- Sewer Fund									
Depar 4920	tment 46 - Public Affairs/War Printing	ter Cons	400.29	354.10	474.10	478.50	1,000.00	174.00	500.00	500.00
	Budget Transactions Level Proposed Proposed	Transaction District calendar MIsc					Number of Units 1.0000 1.0000	Cost Per Unit 375.00 625.00 Proposed Totals	Total Amount 375.00 625.00 \$1,000.00	
6075 6200	Safety Equipment - Physicals Travel - Meetings - Education		.00 578.05	.00 226.03	.00 545.08	.00 3,592.80	100.00 2,500.00	.00 3,058.07	100.00 5,000.00	100.00 6,000.00
	Budget Transactions Level Proposed Proposed Proposed	Transaction Capio/ACWA/CASA/DC (Place Misc Virtual Training Misc. Legislative Trips	eholder)				Number of Units 1.0000 1.0000 1.0000	Cost Per Unit 2,000.00 500.00 3,500.00 Proposed Totals	Total Amount 2,000.00 500.00 3,500.00 \$6,000.00	
6250	Dues - Memberships - Certifica	tion	535.00	525.00	2,322.32	560.00	825.00	312.50	.00	575.00
	Budget Transactions Level Proposed Proposed Proposed Proposed Proposed	Transaction 50% Water CAPIO South Tahoe Chamber (CA) Tahoe (NV) Chamber Of Con	nmerce				Number of Units 1.0000 1.0000 1.0000 1.0000	Cost Per Unit (575.00) 275.00 75.00 800.00 Proposed Totals	Total Amount (575.00) 275.00 75.00 800.00 \$575.00	
6520 6620	Supplies Public Relations Expense		34.05 26,430.69	16.13 26,536.97	48.20 24,518.10	17.48 30,460.82	100.00 31,250.00	.18 30,352.07	100.00 31,250.00	100.00 31,250.00
	Budget Transactions Level Proposed	Transaction 50% Water D&H Broadcasting (KRLT) Misc Nevada County Publishing Outside Integrated Media SoundPros South Tahoe Now Tahoe Daily Tribune Tahoe Mountain News	25, 3533		_ ,,533.33	33, 13302	Number of Units 1.0000 1.0000 1.0000 1.0000 1.0000 1.0000 1.0000 1.0000 1.0000	Cost Per Unit (31,250.00) 20,000.00 1,000.00 5,000.00 9,000.00 4,000.00 7,500.00 11,000.00 Proposed Totals	Total Amount (31,250.00) 20,000.00 1,000.00 5,000.00 9,000.00 4,000.00 7,500.00 11,000.00 \$31,250.00	5-7-55.00



Account Account Description	2020 Actual Amount	2021 Actual Amount	2022 Actual Amount	2023 Actual Amount	2024 Adopted Budget	2024 Actual Amount	2024 Estimated Amount	2025 Adopted
Account Description	Amount	Amount	Amount	Amount	Duuget	Amount	Amount	2023 Adopted
Fund 10 - Sewer Fund								
Department 46 - Public Affairs/Water Cons								
8416 Website Redesign	.00	.00	.00	.00	50,000.00	.00	50,000.00	.00
Department 46 - Public Affairs/Water Cons Totals	\$141,312.11	\$127,360.19	\$146,681.30	\$173,414.56	\$287,606.00	\$163,909.15	\$288,671.00	\$233,211.00



Account	Account Description		2020 Actual Amount	2021 Actual Amount	2022 Actual Amount	2023 Actual Amount	2024 Adopted Budget	2024 Actual Amount	2024 Estimated Amount	2025 Adopted
	- Sewer Fund									
Depart	tment 50 - Finance									
4101	Regular Salaries - Wages		188,233.26	236,724.28	245,730.52	223,323.56	250,417.00	168,334.63	240,000.00	252,611.00
4102	Wages Overtime		41,283.10	47,270.52	45,703.16	3,358.34	5,000.00	80.85	5,000.00	2,500.00
4103	Wages Double Time		.00	.00	124.30	.00	.00	.00	.00	.00
4201	Wages - Part Time		10,886.93	845.35	.00	2,562.16	.00	8,421.78	7,800.00	.00
4202	Wages - Part Time Overtime	9	21.31	.00	.00	8.62	.00	103.75	100.00	.00
4301	FICA Taxes		13,185.90	15,096.07	16,539.14	14,697.65	18,053.00	13,523.13	18,053.00	18,415.00
4302	Dental Self Insured		1,828.72	2,330.87	3,279.85	2,729.19	3,412.00	2,259.21	3,412.00	3,701.00
4304	Vision		379.01	492.55	465.84	454.07	568.00	360.84	568.00	568.00
4305	Retirement Health Savings A	Account	2,827.76	3,515.49	3,510.13	3,472.45	4,009.00	2,529.18	4,009.00	4,339.00
4306	Workers Compensation		1,228.82	1,425.33	1,334.62	2,699.28	1,944.00	920.59	1,944.00	1,938.00
4309	Health Savings Account - ER	R Portion	1,451.39	1,489.72	1,154.02	.00	.00	2,251.52	1,300.00	1,300.00
4310	ACWA Medical Insurance		32,443.45	43,461.92	36,135.84	23,928.84	24,754.00	26,521.43	24,754.00	45,745.00
4311	Life Insurance		445.60	544.22	539.68	522.25	593.00	355.52	593.00	595.00
4312	Long Term Disability - Mana	ngement	634.14	793.69	697.32	707.76	735.00	690.78	735.00	683.00
4313	AFLAC Administrative fee - E	ER Portion	17.88	18.02	18.12	25.33	25.00	15.14	25.00	25.00
4314	Long Term Disability - Unior	า	220.80	386.40	256.25	198.35	315.00	460.00	315.00	331.00
4315	CalPERS Classic ER Contribu	ition	35,652.66	44,389.99	49,494.56	34,507.86	29,896.00	8,140.78	16,000.00	16,940.00
4325	CalPERS PEPRA ER Contribu	ition	815.13	1,857.99	1,292.58	6,056.43	11,104.00	7,573.75	12,000.00	14,208.00
4330	Health Savings Account Adn	nin fee - ER Por	12.10	14.36	14.07	.00	.00	11.51	18.00	18.00
4405	Contractual Services		3,904.52	2,500.00	17,909.79	318.75	2,500.00	.00	2,500.00	2,500.00
	Budget Transactions									
	Level	Transaction					Number of Units	Cost Per Unit	Total Amount	
	Proposed	GovInvest					1.0000	2,500.00	2,500.00	
								Proposed Totals	\$2,500.00	
4440	Advisory		11,825.53	17,488.33	20,627.56	17,732.22	51,000.00	29,517.45	51,000.00	21,000.00
	Comments									
	Level	Comment								
	Base	Removed 1x Rate Study \$3	0,000							
	Budget Transactions									
	Level	Transaction					Number of Units	Cost Per Unit	Total Amount	
	Proposed	ACFR Production					1.0000	5,000.00	5,000.00	
	Proposed	Liberty Rate Intervention					1.0000	16,000.00	16,000.00	
								Proposed Totals	\$21,000.00	
4470	Auditing		26,587.50	26,650.00	26,410.00	23,672.50	29,300.00	26,555.00	29,300.00	29,300.00
4475	Legal-Special Projects		.00	3,435.00	6,000.00	.00	250.00	.00	250.00	250.00
4480	Legal-Regular		485.25	9,848.50	5,997.05	7,180.25	500.00	1,641.12	500.00	500.00
4810	Postage Expenses		54.77	5.46	9.76	3.59	50.00	7.79	50.00	50.00



Account	Account Description		2020 Actual Amount	2021 Actual Amount	2022 Actual Amount	2023 Actual Amount	2024 Adopted Budget	2024 Actual Amount	2024 Estimated Amount	2025 Adopted
	- Sewer Fund		741104110	711104110	, and and	7.11104116	Dadget	7 till danc	711104110	2020 / 14000004
Depart	ment 50 - Finance									
4820	Office Supplies		816.93	1,332.58	1,120.23	1,118.14	750.00	3,766.28	800.00	1,500.00
4830	Subscription Expense		190.50	235.50	193.50	324.00	425.00	5.23	425.00	425.00
	Budget Transactions									
	Level	Transaction					Number of Units	Cost Per Unit	Total Amount	
	Proposed	CAFR Demographics					1.0000	175.00	175.00	
	Proposed	Kiplinger, GFOA, GASB,					1.0000	250.00	250.00	
								Proposed Totals	\$425.00	
4920	Printing		561.99	622.88	1,989.20	422.10	700.00	1,123.97	800.00	700.00
4930	Ads-Legal Notices		.00	.00	.00	104.72	300.00	.00	300.00	300.00
6027	Office Equipment Repair		.00	.00	.00	.00	75.00	.00	75.00	75.00
6030	Service Contracts		1,940.08	2,234.09	1,665.52	1,623.20	1,950.00	1,688.99	1,800.00	1,800.00
6075	Safety Equipment - Physicals		82.50	99.50	118.67	26.71	100.00	53.42	100.00	100.00
6200	Travel - Meetings - Education		745.17	1,139.58	1,158.10	1,902.33	2,350.00	1,411.51	1,500.00	2,350.00
	Budget Transactions									
	Level	Transaction					Number of Units	Cost Per Unit	Total Amount	
	Proposed	CSDA (Placeholder)					1.0000	1,100.00	1,100.00	
	Proposed	CSMFO					1.0000	750.00	750.00	
	Proposed	Misc Training					1.0000	500.00	500.00	
								Proposed Totals	\$2,350.00	
6250	Dues - Memberships - Certifica	tion	135.00	135.00	135.00	474.00	135.00	215.00	135.00	135.00
	Budget Transactions									
	Level	Transaction					Number of Units	Cost Per Unit	Total Amount	
	Proposed	CSMFO Membership					1.0000	55.00	55.00	
	Proposed	GFOA Membership (10/27	7/21 \$160.00)				1.0000	80.00	80.00	
								Proposed Totals	\$135.00	
6520	Supplies		102.07	64.51	207.13	111.56	200.00	.55	200.00	200.00
8769	Replace ERP System		202,357.09	78,799.00	11,230.00	1,120.00	.00	.00	.00	.00
	Department	50 - Finance Totals	\$581,356.86	\$545,246.70	\$501,061.51	\$375,386.21	\$441,410.00	\$308,540.70	\$426,361.00	\$425,102.00



Account	Account Description		2020 Actual Amount	2021 Actual Amount	2022 Actual Amount	2023 Actual Amount	2024 Adopted Budget	2024 Actual Amount	2024 Estimated Amount	2025 Adopted
Fund 10	- Sewer Fund									
Depar	tment 52 - Accounting									
4101	Regular Salaries - Wages		197,165.54	220,667.40	228,149.02	258,679.52	204,259.00	132,675.46	204,259.00	206,642.00
4102	Wages Overtime		6,351.61	5,038.44	5,050.28	7,882.31	5,000.00	5,631.26	6,000.00	5,000.00
4201	Wages - Part Time		.00	.00	.00	.00	6,000.00	873.20	.00	10,000.00
4301	FICA Taxes		15,351.11	19,489.94	13,734.95	26,135.31	16,467.00	13,576.79	16,467.00	16,956.00
4302	Dental Self Insured		2,732.95	2,980.44	3,783.61	3,664.16	3,412.00	3,016.26	3,412.00	3,701.00
4304	Vision		553.75	600.91	552.35	600.16	568.00	486.06	568.00	568.00
4305	Retirement Health Savings A	ccount	3,267.44	3,612.10	3,462.82	3,895.28	3,550.00	7,733.22	7,000.00	3,726.00
4306	Workers Compensation		1,201.49	1,240.80	1,064.70	2,553.15	1,658.00	850.43	1,658.00	1,682.00
4309	Health Savings Account - ER	Portion	1,293.54	1,961.18	653.70	1,967.74	650.00	1,231.66	650.00	1,300.00
4310	ACWA Medical Insurance		45,521.01	47,401.65	42,822.37	45,521.40	44,062.00	35,214.41	44,062.00	43,805.00
4311	Life Insurance		495.78	543.07	515.77	601.17	528.00	435.83	525.00	489.00
4312	Long Term Disability - Manag	gement	459.15	589.22	521.49	723.97	533.00	837.14	533.00	434.00
4313	AFLAC Administrative fee - El	R Portion	36.99	41.91	59.13	36.57	50.00	38.62	50.00	50.00
4314	Long Term Disability - Union		331.20	495.63	331.20	303.60	331.00	552.00	331.00	331.00
4315	CalPERS Classic ER Contribut	ion	40,205.03	45,417.02	39,458.08	44,786.87	43,565.00	11,345.39	26,000.00	26,243.00
4325	CalPERS PEPRA ER Contribut	ion	324.30	1,622.08	3,801.82	5,014.62	4,504.00	6,485.01	7,000.00	8,946.00
4330	Health Savings Account Admi	in fee - ER Por	17.64	22.16	17.76	31.70	18.00	15.10	18.00	18.00
4405	Contractual Services		29,935.69	33,242.98	32,128.09	48,648.32	34,795.00	24,887.56	34,795.00	39,765.00
	Comments									
	Level	Comment								
	Accounting Manager	Insight eTools \$627.40/mo								
	Accounting Manager	ADP Billing \$6,000/mo								
	Budget Transactions									
	Level	Transaction					Number of Units	Cost Per Unit	Total Amount	
	Proposed	ADP					1.0000	36,000.00	36,000.00	
	Proposed	eTools					1.0000	3,765.00	3,765.00	
	·							Proposed Totals	\$39,765.00	
4440	Advisory		350.00	350.00	350.00	350.00	350.00	350.00	350.00	350.00
4810	Postage Expenses		3.47	12.18	.00	.00	25.00	.00	25.00	25.00
4820	Office Supplies		1,890.07	1,837.02	1,754.43	2,270.19	1,950.00	1,684.08	.00	1,350.00
	Comments									
	Level	Comment								
	Base	Removed 1x New AM Office	Desk \$750							
	Accounting Manager	Added 1x Acct Sup. Printer	· ·							
		333 3 3 p 1 1 1 1 1 1 1 1 1 1 1 1 1 1 1								
	Budget Transactions									
	Level	Transaction					Number of Units	Cost Per Unit	Total Amount	
	Proposed	1x Acct Sup Printer					1.0000	150.00	150.00	





Account	Account Description		2020 Actual Amount	2021 Actual Amount	2022 Actual Amount	2023 Actual Amount	2024 Adopted Budget	2024 Actual Amount	2024 Estimated Amount	2025 Adopted
	- Sewer Fund									
Depar	tment 52 - Accounting Proposed	Base					1.0000	1,200.00 _ Proposed Totals	1,200.00 \$1,350.00	
4830	Subscription Expense		584.50	419.50	270.00	270.00	275.00	270.00	275.00	275.00
	Budget Transactions <i>Level</i> Proposed	<i>Transaction</i> Veribanc					Number of Units 1.0000	Cost Per Unit 275.00 Proposed Totals	Total Amount 275.00 \$275.00	
4930	Ads-Legal Notices		.00	.00	187.32	.00	.00	.00	.00	.00
6075	Safety Equipment - Physicals		297.00	129.50	259.50	.00	100.00	187.50	100.00	100.00
6200	Travel - Meetings - Education		2,113.88	592.00	4,039.68	3,977.88	3,750.00	2,404.67	3,750.00	5,155.00
6250	Budget Transactions Level Proposed	Transaction 50% Water Accounting mileage Accounting Techs (Virtual CalPERS Conference CSMFO Misc Virtual Training Tyler Annual Conference Tyler User Group	Training) 55.00	55.00	55.00	62.50	Number of Units 1.0000 1.0000 1.0000 1.0000 1.0000 2.0000 1.0000	Cost Per Unit (5,155.00) 200.00 300.00 1,845.00 2,170.00 400.00 2,570.00 250.00 Proposed Totals	Total Amount (5,155.00) 200.00 300.00 1,845.00 2,170.00 400.00 5,140.00 250.00 \$5,150.00	70.00
6250		uon	55.00	55.00	55.00	62.50	75.00	67.50	75.00	70.00
	Budget Transactions Level Proposed	Transaction CSMFO (50/50 split)					Number of Units 1.0000	Cost Per Unit 135.00 Proposed Totals	Total Amount 135.00 \$135.00	
6520	Supplies		242.12	350.18	90.79	163.66	200.00	.92	200.00	200.00
6709	Loan Principal Payments		2,648,106.75	9,592,141.09	2,731,977.36	2,736,281.57	2,806,220.00	2,649,181.70	2,806,220.00	2,365,635.00
	Budget Transactions Level Proposed Proposed Proposed Proposed Proposed Proposed	Transaction 2021 Sewer Refunding CHASE BANK PNC 2012 PNC 2013 SRF AB2RHB					Number of Units 1.0000 1.0000 1.0000 1.0000 1.0000	Cost Per Unit 500,000.00 327,925.00 501,860.00 635,310.00 30,560.00	Total Amount 500,000.00 327,925.00 501,860.00 635,310.00 30,560.00	



Account	Account Description		2020 Actual Amount	2021 Actual Amount	2022 Actual Amount	2023 Actual Amount	2024 Adopted Budget	2024 Actual Amount	2024 Estimated Amount	2025 Adopted
Fund 10	- Sewer Fund									
Depar	tment 52 - Accounting									
	Proposed	SRF DVRIIP					1.0000	223,570.00	223,570.00	
	Proposed	SRF LPPOWR					1.0000	129,845.00	129,845.00	
	Proposed	SRF PC1RHB					1.0000	16,565.00	16,565.00	
								Proposed Totals	\$2,365,635.00	
6710	Interest Expense		786,128.57	923,183.01	637,429.39	571,438.07	489,340.00	245,118.56	489,340.00	419,850.00
	Budget Transactions									
	Level	Transaction					Number of Units	Cost Per Unit	Total Amount	
	Proposed	2021 Sewer Refunding					1.0000	161,400.00	161,400.00	
	Proposed	CHASE BANK					1.0000	64,225.00	64,225.00	
	Proposed	PNC 2012					1.0000	5,775.00	5,775.00	
	Proposed	PNC 2013					1.0000	52,530.00	52,530.00	
	Proposed	SRF AB2RHB					1.0000	6,275.00	6,275.00	
	Proposed	SRF DVRIIP					1.0000	103,665.00	103,665.00	
	Proposed	SRF LPPOWR					1.0000	22,580.00	22,580.00	
	Proposed	SRF PC1RHB					1.0000	3,400.00	3,400.00	
								Proposed Totals	\$419,850.00	
6730	Fiscal Agent Fees		27,830.88	31,620.75	31,377.12	29,242.82	24,050.00	11,914.98	24,050.00	29,175.00
	Budget Transactions									
	Level	Transaction					Number of Units	Cost Per Unit	Total Amount	
	Proposed	AFLAC Compliance Fee					12.0000	25.00	300.00	
	Proposed	BNY Mellon Trustee Fee					1.0000	1,375.00	1,375.00	
	Proposed	CalPERS SSA Admin Fee					1.0000	500.00	500.00	
	Proposed	CAMP Investment Fee					1.0000	15,000.00	15,000.00	
	Proposed	USBank Analysis Fee					1.0000	12,000.00	12,000.00	
	·	,						Proposed Totals	\$29,175.00	
6731	SRF Service Charge Fee		.00	.00	15,189.11	14,741.13	54,906.00	14,122.69	54,906.00	51,455.00
	Budget Transactions									
	Level	Transaction					Number of Units	Cost Per Unit	Total Amount	
	Proposed	AB2RHB SRF Service Fee					1.0000	8,965.00	8,965.00	
	Proposed	LPPOWR SRF Service Fee					1.0000	37,630.00	37,630.00	
	Proposed	PC1RHB SRF Service Fee					1.0000	4,860.00	4,860.00	
								Proposed Totals	\$51,455.00	
	Department	52 - Accounting Totals	\$3,812,846.46	\$10,935,657.16	\$3,799,086.84	\$3,809,843.67	\$3,751,191.00	\$3,171,188.00	\$3,732,619.00	\$3,243,296.00
	Department	JZ - Accounting Totals	, , , , , , , , , , , , , , , , , , , ,	,,	1-7 1	1-,,-	1-,,	1-, -,	1-7 7	1-,,





Account	Account Description		2020 Actual Amount	2021 Actual Amount	2022 Actual Amount	2023 Actual Amount	2024 Adopted Budget	2024 Actual Amount	2024 Estimated Amount	2025 Adopted
	Sewer Fund									
Departr	ment 54 - Purchasing									
4101	Regular Salaries - Wages		89,860.30	91,480.58	119,860.78	120,506.61	115,747.00	99,653.15	38,922.00	118,613.00
4102	Wages Overtime		.00	.00	836.20	28.57	350.00	73.21	73.00	343.00
4301	FICA Taxes		9,162.19	7,127.58	6,294.39	5,360.55	8,855.00	7,468.63	8,855.00	9,074.00
4302	Dental Self Insured		1,671.22	1,410.77	1,965.27	1,750.57	1,706.00	1,493.32	1,706.00	1,851.00
4304	Vision		327.08	286.70	288.80	288.49	284.00	240.41	284.00	284.00
4305	Retirement Health Savings A	ccount	14,154.14	1,768.62	1,895.84	1,982.50	1,947.00	1,757.87	1,947.00	2,212.00
4306	Workers Compensation		708.95	549.98	561.17	1,302.86	894.00	489.69	891.00	904.00
4308	Uniforms		132.59	192.55	105.70	106.94	100.00	137.91	100.00	100.00
4309	Health Savings Account - ER	Portion	1,299.37	1,336.52	1,334.65	1,333.73	1,300.00	1,333.70	1,300.00	1,300.00
4310	ACWA Medical Insurance		28,627.74	24,232.49	23,760.41	21,971.95	21,041.00	18,179.13	21,041.00	23,566.00
4311	Life Insurance		311.78	278.47	287.48	273.05	269.00	231.07	269.00	269.00
4312	Long Term Disability - Manag	ement	456.44	467.00	422.79	463.26	486.00	818.02	486.00	486.00
4313	AFLAC Administrative fee - El	R Portion	37.19	18.02	18.12	18.12	25.00	15.10	25.00	25.00
4314	Long Term Disability - Union		110.40	128.80	110.40	110.40	110.00	184.00	110.00	110.00
4315	CalPERS Classic ER Contribut	ion	22,761.95	22,830.33	28,106.10	33,337.69	32,914.00	14,445.55	32,914.00	32,345.00
4330	Health Savings Account Admi	n fee - ER Por	17.70	17.97	18.12	18.09	18.00	15.08	18.00	18.00
4405	Contractual Services		12,088.74	14,087.22	.00	.00	.00	.00	.00	.00
4440	Advisory		.00	.00	.00	.00	100.00	.00	100.00	100.00
4480	Legal-Regular		741.75	901.50	.00	.00	350.00	517.50	350.00	350.00
	Budget Transactions									
	Level	Transaction					Number of Units	Cost Per Unit	Total Amount	
	Proposed	Legal Bid Review					1.0000	350.00	350.00	
								Proposed Totals	\$350.00	
4610	Gasoline Expense		203.11	139.63	213.96	209.46	250.00	117.67	250.00	250.00
4620	Diesel Expense		2.08	66.44	175.64	251.87	75.00	90.79	75.00	150.00
	Comments									
	Level	Comment								
	Accounting Manager	Increased Fork Lift Usage								
4810	Postage Expenses		.00	.00	.00	.00	25.00	.00	25.00	25.00
4820	Office Supplies		734.48	781.82	428.95	527.30	650.00	756.24	1,100.00	1,650.00
	Comments									
	Level	Comment								
	Department	Budget increase for desk re	placementw stan	dup desk. Approx \$2,0	000 total split 50/50 w	ater/sewer.				
	Accounting Manager	Added 1x New Standing De	sk							



Account	Account Description		2020 Actual Amount	2021 Actual Amount	2022 Actual Amount	2023 Actual Amount	2024 Adopted Budget	2024 Actual Amount	2024 Estimated Amount	2025 Adopted
	- Sewer Fund									
Depar	tment 54 - Purchasing									
	Budget Transactions Level Proposed Proposed	Transaction 1x Standing Desk Base					Number of Units 1.0000 1.0000	Cost Per Unit 1,000.00 650.00 Proposed Totals	Total Amount 1,000.00 650.00 \$1,650.00	
4830	Subscription Expense		.00	.00	.00	.00	25.00	.00	25.00	25.00
4930	Ads-Legal Notices		.00	881.23	9.16	188.29	100.00	48.35	100.00	100.00
6030	Service Contracts		.00	.00	1,337.50	1,337.50	1,340.00	3,986.65	1,340.00	1,340.00
	Budget Transactions <i>Level</i> Proposed	Transaction Planet Bids					Number of Units 1.0000	Cost Per Unit 1,340.00 Proposed Totals	Total Amount 1,340.00 \$1,340.00	
6072	Janitorial Supplies		7,230.55	3,930.45	4,293.41	6,115.49	5,000.00	5,968.48	5,000.00	5,000.00
6074	Janitorial Services		25,452.00	25,452.00	26,528.30	28,172.20	25,900.00	24,071.44	26,000.00	29,800.00
	Comments Level Department Chief Financial Officer	Comment Monthly rate if \$4666.20 7% additional increase t		nnual/2 accts=27,997	.2					
	Budget Transactions									
	Level	Transaction					Number of Units	Cost Per Unit	Total Amount	
	Proposed	50% water					1.0000	(29,800.00)	(29,800.00)	
	Proposed	J&L Pro Clean					1.0000	58,800.00	58,800.00	
	Proposed	J&L Pro Clean (board ro	om chairs)				1.0000	800.00	800.00	
								Proposed Totals	\$29,800.00	
6075	Safety Equipment - Physicals		69.50	106.66	.00	232.47	100.00	116.90	100.00	100.00
6200	Travel - Meetings - Education		883.17	149.50	157.85	1,612.42	1,735.00	661.33	1,735.00	1,735.00
	Budget Transactions Level Proposed Proposed Proposed Proposed Proposed	Transaction 50% Water CAPPO CPPB Certification Dept Lunch Meetings Misc. Virtual Training					Number of Units 1.0000 1.0000 1.0000 1.0000 1.0000	Cost Per Unit (1,735.00) 1,820.00 1,150.00 200.00 300.00 Proposed Totals	Total Amount (1,735.00) 1,820.00 1,150.00 200.00 300.00 \$1,735.00	



Account	Account Description		2020 Actual Amount	2021 Actual Amount	2022 Actual Amount	2023 Actual Amount	2024 Adopted Budget	2024 Actual Amount	2024 Estimated Amount	2025 Adopted
Fund 10	- Sewer Fund									
Depart 6250	tment 54 - Purchasing Dues - Memberships - Ce	ertification	65.00	65.00	65.00	70.00	75.00	70.00	75.00	75.00
	Budget Transactions									
	Level	Transaction					Number of Units	Cost Per Unit	Total Amount	
	Proposed	CAPPO					1.0000	75.00	75.00	
								Proposed Totals	\$75.00	
6520	Supplies		30.02	14.11	(52.77)	.64	50.00	.00	50.00	50.00
	Departmen	t 54 - Purchasing Totals	\$217,139.44	\$198,701.94	\$219,023.22	\$227,571.02	\$221,821.00	\$182,941.19	\$145,266.00	\$232,250.00





Account	Account Description		2020 Actual Amount	2021 Actual Amount	2022 Actual Amount	2023 Actual Amount	2024 Adopted Budget	2024 Actual Amount	2024 Estimated Amount	2025 Adopted
Fund 10	- Sewer Fund									
Depar	tment 56 - Information Tech	nology								
4101	Regular Salaries - Wages		251,720.99	246,395.62	269,938.50	258,744.90	315,696.00	236,953.78	315,696.00	321,206.00
4102	Wages Overtime		8,611.29	6,397.13	8,344.81	4,088.35	7,500.00	4,133.10	7,500.00	5,000.00
4103	Wages Double Time		.00	44.57	1,486.95	.00	.00	.00	.00	250.00
4301	FICA Taxes		18,619.32	18,225.35	18,668.38	22,913.87	24,119.00	16,819.89	24,119.00	24,462.00
4302	Dental Self Insured		3,282.10	3,144.02	4,033.90	3,947.75	4,265.00	3,160.87	4,265.00	4,627.00
4304	Vision		643.33	625.92	595.34	656.01	710.00	506.57	710.00	710.00
4305	Retirement Health Savings Acc	count	3,918.50	3,920.52	3,811.84	4,151.77	4,387.00	3,453.11	4,387.00	4,952.00
4306	Workers Compensation		1,452.83	1,362.66	1,379.10	3,136.53	2,501.00	1,188.90	2,501.00	2,499.00
4309	Health Savings Account - ER P	ortion	3,502.30	2,860.71	2,447.24	2,703.81	2,400.00	2,443.89	2,400.00	3,600.00
4310	ACWA Medical Insurance		52,924.28	54,841.54	51,412.67	48,721.30	49,558.00	40,158.10	49,558.00	61,050.00
4311	Life Insurance		590.02	593.24	566.28	619.20	661.00	502.14	661.00	667.00
4312	Long Term Disability - Manage	ement	471.99	622.00	556.98	588.42	601.00	1,012.40	601.00	601.00
4313	AFLAC Administrative fee - ER	Portion	9.10	.00	.00	.00	25.00	.00	25.00	25.00
4314	Long Term Disability - Union		331.20	386.40	331.20	386.40	442.00	588.80	442.00	442.00
4315	CalPERS Classic ER Contribution	on	42,808.37	47,502.72	52,525.01	58,695.45	45,204.00	19,879.33	45,204.00	44,423.00
4325	CalPERS PEPRA ER Contribution	n	2,732.72	2,345.94	3,907.36	4,812.09	12,371.00	7,360.86	12,371.00	11,770.00
4330	Health Savings Account Admin	ı fee - ER Por	41.11	39.45	37.26	36.93	35.00	30.23	35.00	53.00
4405	Contractual Services		22,453.77	17,207.28	21,827.27	21,588.04	32,500.00	20,219.18	30,000.00	32,000.00
	Budget Transactions									
	Level	Transaction					Number of Units	Cost Per Unit	Total Amount	
	Proposed	Blue Ribbon					1.0000	32,000.00	32,000.00	
	,							Proposed Totals	\$32,000.00	
4810	Postage Expenses		.00	.00	.00	.00	75.00	.00	75.00	75.00
4820	Office Supplies		1,405.13	941.69	2,649.04	1,452.20	3,000.00	1,476.27	3,000.00	3,000.00
4830	Subscription Expense		.00	.00	.00	.00	175.00	42.08	175.00	175.00
4840	District Computer Supplies		24,092.83	26,649.78	34,942.74	53,410.50	32,000.00	22,297.67	32,000.00	32,000.00
			2 .,052.05	20/0 1517 0	3 ./3 .=	33, 12.33	32,000.00	==/=57.107	52,000.00	32,000.00
	Budget Transactions	-						6 . 5	T	
	Level	Transaction					Number of Units	Cost Per Unit	Total Amount	
	Proposed	Base Budget					1.0000	32,000.00	32,000.00	
								Proposed Totals	\$32,000.00	
4845	Computer Purchases		28,958.94	26,934.73	30,721.18	44,797.48	44,350.00	34,277.89	44,350.00	35,200.00
6030	Service Contracts		187,643.57	185,933.82	205,728.18	179,900.77	289,168.00	244,194.24	289,168.00	329,955.00
	Budget Transactions									
	Level	Transaction					Number of Units	Cost Per Unit	Total Amount	
	Proposed	Accruent - Maintenance C	Connection				1.0000	15,500.00	15,500.00	
	Proposed	Adobe Acrobat Pro					1.0000	3,000.00	3,000.00	
	Proposed	AlertMedia					1.0000	3,000.00	3,000.00	





Account	Account Description		2020 Actual Amount	2021 Actual Amount	2022 Actual Amount	2023 Actual Amount	2024 Adopted Budget	2024 Actual Amount	2024 Estimated Amount	2025 Adopted
Fund 10 - S	ewer Fund						-			
Departme	nt 56 - Information Te	chnology								
	Proposed	Alloy Help Desk Sof	tware Maintenance and Sup	pport			1.0000	3,500.00	3,500.00	
	Proposed	Aquatic Info - Toka	y Backflow Software Mainte	nance and Support			1.0000	800.00	800.00	
	Proposed	ArcticWolf SOCaaS	Contract				1.0000	5,000.00	5,000.00	
	Proposed	Autodesk Subscripti	ion				1.0000	12,000.00	12,000.00	
	Proposed	Auvik Network Mon	itoring				1.0000	5,500.00	5,500.00	
	Proposed	BarTender Barcode	Software				1.0000	500.00	500.00	
	Proposed	Civic Clerk Board M	eeting Manager				1.0000	2,000.00	2,000.00	
	Proposed	Comodo SSL Certific	cates				1.0000	1,000.00	1,000.00	
	Proposed	Cradle Point Device	Manager (Vehicle Wifi Dev.	. Mgr.)			1.0000	90.00	90.00	
	Proposed	CrowdStrike Falcon	Complete				1.0000	21,500.00	21,500.00	
	Proposed	ESRI Small Utility Li	icense Contract				1.0000	14,200.00	14,200.00	
	Proposed	Firewall - Palo Alto	Maintenance and Service				1.0000	4,000.00	4,000.00	
	Proposed	Firewall - SonicWall	Support and Maintenance				1.0000	2,500.00	2,500.00	
	Proposed	Golden Grapher Sof	ftware (ENG)				1.0000	90.00	90.00	
	Proposed	Grammerly					1.0000	1,000.00	1,000.00	
	Proposed	Innovyze Modeling	Software (Water and Sewer	r)			1.0000	8,000.00	8,000.00	
	Proposed	KnowBe4 Services					1.0000	5,000.00	5,000.00	
	Proposed	Labworks					1.0000	6,000.00	6,000.00	
	Proposed	Laserfiche					1.0000	7,500.00	7,500.00	
	Proposed	Liberty Meeting Rec	corder (Board Recording)				1.0000	225.00	225.00	
	Proposed	LogMeIn - GoToMyl	PC				1.0000	1,500.00	1,500.00	
	Proposed	Microsoft Office 365	5				1.0000	25,000.00	25,000.00	
	Proposed	Microsoft Software	Assurance				1.0000	13,500.00	13,500.00	
	Proposed	Mimecast Email Filt	er and Archive Service				1.0000	17,000.00	17,000.00	
	Proposed	Mitel Phone System					1.0000	10,000.00	10,000.00	
	Proposed	NetMotion VPN Soft	tware				1.0000	6,000.00	6,000.00	
	Proposed	RemitPlus Software	Maintenance and Support				1.0000	2,000.00	2,000.00	
	Proposed	Ruckus Wireless					1.0000	2,000.00	2,000.00	
	Proposed	Sensus Base Station	n Maintenance and Support				1.0000	1,800.00	1,800.00	
	Proposed	Sensus RNI and Ana	alytics Software Maintenand	ce and Support			1.0000	25,000.00	25,000.00	
	Proposed	Sensus Utility Data	Lake with VPN				1.0000	5,000.00	5,000.00	
	Proposed	SOCaaS Contract					1.0000	15,000.00	15,000.00	
	Proposed	Syntech - FuelMaste	er				1.0000	500.00	500.00	
	Proposed	Tyler Technology So	oftware Maintenance and Si	upport			1.0000	20,000.00	20,000.00	
	Proposed	Videx CyberAudit Er	nterprise Basic Maintenance	and Support			1.0000	750.00	750.00	
	Proposed	vmware Enterprise					1.0000	6,000.00	6,000.00	
	Proposed	Wasabi Cloud Stora	ge 150TB				1.0000	10,000.00	10,000.00	
	Proposed	WaterSmart Custon	ner Platform				1.0000	15,000.00	15,000.00	
	Proposed	Website Hosting an	d Backup Services				1.0000	750.00	750.00	



Account	Account Description		2020 Actual Amount	2021 Actual Amount	2022 Actual Amount	2023 Actual Amount	2024 Adopted Budget	2024 Actual Amount	2024 Estimated Amount	2025 Adopted
Fund 10	- Sewer Fund									
Depar	tment 56 - Information Techi	nology								
	Proposed	WinCan Web and Softwa		• •			1.0000	1,250.00	1,250.00	
	Proposed	Wonderware SCADA Sof		d Support			1.0000	25,000.00	25,000.00	
	Proposed	Zoho ManageEngine UE	М				1.0000	5,000.00	5,000.00	
								Proposed Totals	\$329,955.00	
6075	Safety Equipment - Physicals		.00	.00	109.60	90.92	200.00	235.51	200.00	200.00
6200	Travel - Meetings - Education		9,231.20	1,032.54	4,411.44	7,283.68	15,000.00	11,249.94	15,000.00	16,200.00
	Budget Transactions									
	Level	Transaction					Number of Units	Cost Per Unit	Total Amount	
	Proposed	50% Water					1.0000	(16,200.00)	(16,200.00)	
	Proposed	Laserfiche					2.0000	2,400.00	4,800.00	
	Proposed	MISAC					2.0000	2,400.00	4,800.00	
	Proposed	Security Plus					2.0000	2,850.00	5,700.00	
	Proposed	Tyler Connect					2.0000	3,250.00	6,500.00	
	Proposed	Virtual Trainings					1.0000	10,600.00	10,600.00	
								Proposed Totals	\$16,200.00	
6230	Tuition & Reimbursement Prog	ram	.00	.00	1,600.00	800.00	.00	182.48	.00	.00
6250	Dues - Memberships - Certifica		50.00	440.00	440.00	440.00	850.00	440.00	850.00	850.00
6310	Telephone		713.85	581.43	2,251.40	3,372.60	650.00	1,864.20	650.00	650.00
6520	Supplies		136.08	64.51	42.70	398.50	250.00	.55	250.00	250.00
8188	Network/Equipment Improvements-SCADA		.00	.00	.00	.00	50,000.00	35,538.13	50,000.00	.00
8247	WWTP Access Controls, Ops/Shops		.00	.00	.00	.00	.00	.00	30,000.00	.00
8248	Remote SCADA Access		.00	.00	.00	.00	.00	.00	20,000.00	.00
8325	Virtual Server/Host		.00	.00	.00	.00	.00	26,873.07	20,000.00	.00
8328	Finance System Enhancements		.00	.00	.00	.00	.00	.00	10,000.00	.00
8329	SQL Additional Licenses		.00	.00	.00	.00	.00	.00	10,000.00	.00
8331	Replace Domain Controller		.00	.00	.00	.00	.00	.00	10,000.00	.00
8406	Strategic Plan Implementation		.00	.00	.00	.00	20,000.00	.00	20,000.00	.00
8407	Access Control/Surveillance		.00	.00	.00	.00	100,000.00	102,966.45	101,563.00	.00
8408	ERP Migration/Enhancements		.00	.00	.00	.00	10,000.00	12,000.00	12,000.00	.00
8409	Replace Presentation Equipmen	nt	.00	.00	.00	.00	20,000.00	18,020.34	20,000.00	.00
8410	IT Security Project		.00	.00	.00	.00	50,000.00	.00	50,000.00	.00
8473	Radio System Upgrades		.00	.00	.00	.00	360,000.00	.00	360,000.00	.00
8502	IT Security Project #5		.00	.00	.00	.00	.00	.00	.00	25,000.00
8503	Computer Room Improvements T7		.00	.00	.00	.00	.00	.00	.00	50,000.00
8504	Backup Power Server Room		.00	.00	.00	.00	.00	.00	.00	8,000.00
8505	Network Equipment/Improvements		.00	.00	.00	.00	.00	.00	.00	15,000.00
8506	Microsoft Office Upgrades		.00	.00	.00	.00	.00	.00	.00	50,000.00
8507	Replace SCADA App Server		.00	.00	.00	.00	.00	.00	.00	20,000.00



	2020 Actual	2021 Actual	2022 Actual	2023 Actual	2024 Adopted	2024 Actual	2024 Estimated	
Account Account Description	Amount	Amount	Amount	Amount	Budget	Amount	Amount	2025 Adopted
Fund 10 - Sewer Fund								
Department 56 - Information Technology Totals	\$666,344.82	\$649,093.57	\$724,766.37	\$727,737.47	\$1,498,693.00	\$870,069.97	\$1,599,756.00	\$1,104,892.00



Account	Account Description		2020 Actual Amount	2021 Actual Amount	2022 Actual Amount	2023 Actual Amount	2024 Adopted Budget	2024 Actual Amount	2024 Estimated Amount	2025 Adopted
	- Sewer Fund		7 1110 01110	711104110	741104110	7.11104110	Daage	7 1110 4110	711100110	2020 / (40)
Depart	tment 60 - Customer Service									
4101	Regular Salaries - Wages		244,597.66	260,634.25	292,828.21	197,495.79	242,514.00	180,976.91	255,000.00	274,649.00
4102	Wages Overtime		8,264.91	13,030.29	3,590.44	2,308.97	3,250.00	440.15	3,250.00	2,500.00
4103	Wages Double Time		.00	335.06	737.22	.00	.00	.00	.00	.00
4201	Wages - Part Time		.00	.00	.00	1,110.64	.00	10,307.64	7,500.00	.00
4301	FICA Taxes		20,547.17	19,850.06	14,535.77	22,529.28	18,801.00	15,021.96	18,801.00	21,202.00
4302	Dental Self Insured		4,170.49	4,070.50	5,805.21	5,468.97	5,118.00	4,525.56	5,118.00	5,552.00
4303	Unemployment Insurance		.00	.00	2,142.00	229.60	.00	1,279.55	918.00	.00
4304	Vision		842.22	831.18	850.81	937.72	852.00	728.87	852.00	852.00
4305	Retirement Health Savings Acc	count	4,726.12	4,785.37	4,954.27	10,255.05	4,642.00	4,258.24	4,642.00	5,287.00
4306	Workers Compensation		1,485.16	1,453.04	1,434.18	3,082.70	1,908.00	948.91	1,908.00	2,127.00
4309	Health Savings Account - ER P	Portion	3,136.21	3,190.62	3,190.13	5,917.87	3,150.00	3,750.07	3,150.00	3,150.00
4310	ACWA Medical Insurance		58,717.76	61,926.66	62,907.86	70,314.04	57,044.00	56,625.14	57,044.00	74,175.00
4311	Life Insurance		690.28	701.42	731.25	754.36	687.00	590.29	687.00	684.00
4312	Long Term Disability - Manage	ement	454.50	579.16	509.25	427.03	441.00	757.04	441.00	441.00
4313	AFLAC Administrative fee - ER	Portion	16.66	14.66	.00	.00	25.00	.00	25.00	25.00
4314	Long Term Disability - Union		556.53	494.97	499.02	518.44	504.00	877.76	504.00	511.00
4315	CalPERS Classic ER Contribution	on	38,307.25	45,269.24	45,437.40	13,540.08	19,496.00	.00	.00	.00
4325	CalPERS PEPRA ER Contribution	on	3,655.33	4,091.73	6,743.05	15,245.36	18,961.00	13,985.46	20,000.00	20,658.00
4330	Health Savings Account Admin	ı fee - ER Por	60.85	54.31	55.52	55.84	53.00	46.31	53.00	53.00
4475	Legal-Special Projects		12,351.00	.00	.00	262.50	1,250.00	.00	1,250.00	1,250.00
4480	Legal-Regular		828.00	13,636.60	19,980.00	.00	5,000.00	2,662.50	5,000.00	5,000.00
4520	Miscellaneous Liability Claims		4,185.00	1,518.03	7,500.00	4,098.28	1,500.00	7,500.00	7,500.00	1,500.00
4521	CSRMA Liability Claims		460.80	.00	.00	.00	.00	.00	.00	.00
4810	Postage Expenses		15,340.09	16,631.94	18,339.96	32,888.89	47,250.00	43,153.73	47,250.00	47,250.00
	Comments									
	Level	Comment								
	Department	Increased for monthly bi	lling costs. 2024 budg	et was only a partial y	ear of monthly bills. I	'm estimating \$100k	annually for Infosend	postage, \$10k for in-h	ouse. Split 50/50.	
4820	Office Supplies		2,068.12	3,133.23	2,082.95	1,813.97	2,300.00	1,482.00	2,000.00	2,300.00
4920	Printing		5,290.56	7,212.42	6,920.73	13,902.27	24,500.00	15,454.94	20,000.00	24,500.00
4930	Ads-Legal Notices		1,451.61	1,225.76	800.60	1,114.27	1,500.00	439.55	1,500.00	1,500.00
5020	Equipment Rental- Lease		1,078.53	1,087.05	1,085.49	2,135.48	2,190.00	2,123.64	2,190.00	2,124.00
	Budget Transactions									
	Level	Transaction					Number of Units	Cost Per Unit	Total Amount	
	Proposed	Postage Machine					12.0000	86.50	1,038.00	
	Proposed	Quadient Machine					12.0000	90.50	1,086.00	
								Proposed Totals	\$2,124.00	
6027	Office Equipment Repair		.00	.00	.00	.00	100.00	.00	.00	100.00



Commental	Account	Account Description	20	020 Actual Amount	2021 Actual Amount	2022 Actual Amount	2023 Actual Amount	2024 Adopted Budget	2024 Actual Amount	2024 Estimated Amount	2025 Adopted
Service Contractes	Fund 10	- Sewer Fund									
				39,906.92	47,536.61	59,743.38	66,003.73	100,000.00	82,411.64	100,000.00	120,000.00
Budget Transactions		Level									
Level Transaction Proposed Tyler Payments Transaction Fees Proposed Tyler Payments Transaction Fees Proposed Tyler Payments Transaction Proposed Tyler Payments Transaction Proposed Tyler Payments Transaction Proposed Tyler Payments Tyler Payments Proposed Tyler Payments Tyler Pa		Department	Increased 2025 budget \$20k b	ased on anticip	ated ongoing additiona	al costs for switch from	m AMS to Tyler Payn	nents			
Proposed Tyler Payments Transaction Fees 204.00 120,000.00 120,000.00 120,000.00 120,000.00 120,000.00 120,000.00 120,000.00 120,000.00 120,000.00 120,000.00 120,000.00 120,000.00 120,000.00 120,000.00 120,000.00 120,000.00 120,000.00 120,000.00 120,000.00 120,000.00 120,000.00 120,000.00 120,000.00 120,000.00 120,000.00 120,000.00 120,000.00 120,000.00 120,000.00 120,000.00 120,000.00 120,000.00 120,000.00 120,000.00 120,000.00 120,000.00 120,000.00 120,000.00 120,000.00 120,000.00 120,000.00 120,000.00 120,000.00 120,000.00 120,000.00 120,000.00 120,000.00 120,000.00 120,000.00 120,000.00 120,000.00 120,000.00 120,000.00 120,000.00 120,000.00 120,000.00 120,000.00 120,000.00 120,000.00 120,000.00 120,000.00 120,000.00 120,000.00 120,000.00 120,000.00 120,000.00 120,000.00 120,000.00 120,000.00 120,000.00 120,000.00 120,000.00 120,000.00 120,000.00 120,000.00 120,000.00 120,000.00 120,000.00 120,000.00 120,000.00 120,000.00 120,000.00 120,000.00 120,000.00 120,000.00 120,000.00 120,000.00 120,000.00 120,000.00 120,000.00 120,000.00 120,000.00 120,000.00 120,000.00 120,000.00 120,000.00 120,000.00 120,000.00 120,000.00 120,000.00 120,000.00 120,000.00 120,000.00 120,000.00 120,000.00 120,000.00 120,000.00 120,000.00 120,000.00 120,000.00 120,000.00 120,000.00 120,000.00 120,000.00 120,000.00 120,000.00 120,000.00 120,000.00 120,000.00 120,000.00 120,000.00 120,000.00 120,000.00 120,000.00 120,000.00 120,000.00 120,000.00 120,000.00 120,000.00 120,000.00 120,000.00 120,000.00 120,000.00 120,000.00 120,000.00 120,000.00 120,000.00 120,000.00 120,000.00 120,000.00 120,000.00 120,000.00 120,000.00 120,000.00 120,000.00 120,000.00 120,000.00 120,000.00 120,000.00 120,000.00 120,000.00 120,000.00 120,000.00 1		Budget Transactions									
Series S		Level	Transaction					Number of Units	Cost Per Unit	Total Amount	
Safety Equipment - Physicals 204.00 343.42 64.21 155.13 300.00 .00 .00 .00 .00 .00 .00 .00 .00 .00 .00 .00 .00 .00 .00 .00 .00 .00 .00 .00 .00 .00 .00 .00 .00 .00 .00 .00 .00 .00 .00 .00 .00 .00 .00 .00 .00 .00 .00 .00 .00 .00 .00 .00 .00 .00 .00 .00 .00 .00 .00 .00 .00 .00 .00 .00 .00 .00 .00 .00 .00 .00 .00 .00 .00 .00 .00 .00 .00 .00 .00 .00 .00 .00 .00 .00 .00 .00 .00 .00 .00 .00 .00 .00 .00 .00 .00 .00 .00 .00 .00 .00 .00 .00 .00 .00 .00 .00 .00 .00 .00 .00 .00 .00 .00 .00 .00 .00 .00 .00 .00 .00 .00 .00 .00 .00 .00 .00 .00 .00 .00 .00 .00 .00 .00 .00 .00 .00 .00 .00 .00 .00 .00 .00 .00 .00 .00 .00 .00 .00 .00 .00 .00 .00 .00 .00 .00 .00 .00 .00 .00 .00 .00 .00 .00 .00 .00 .00 .00 .00 .00 .00 .00 .00 .00 .00 .00 .00 .00 .00 .00 .00 .00 .00 .00 .00 .00 .00 .00 .00 .00 .00 .00 .00 .00 .00 .00 .00 .00 .00 .00 .00 .00 .00 .00 .00 .00 .00 .00 .00 .00 .00 .00 .00 .00 .00 .00 .00 .00 .00 .00 .00 .00 .00 .00 .00 .00 .00 .00 .00 .00 .00 .00 .00 .00 .00 .00 .00 .00 .00 .00 .00 .00 .00 .00 .00 .00 .00 .00 .00 .00 .00 .00 .00 .00 .00 .00 .00 .00 .00 .00 .00 .00 .00 .00 .00 .00 .00 .00 .00 .00 .00 .00 .00 .00 .00 .00 .00 .00 .00 .00 .00 .00 .00 .00 .00 .00 .00 .00 .00 .00 .00 .00 .00 .00 .00 .00 .00 .00 .00 .00 .00 .00 .00 .00 .00 .00 .00 .00 .00 .00 .00 .00 .00 .00 .00 .00 .00 .00 .00 .00 .00 .00 .00 .00 .00 .00 .00 .00 .00 .00 .00 .00 .00 .00 .00 .00 .00 .00 .		Proposed	Tyler Payments Transaction Fe	es				1.0000	120,000.00	120,000.00	
Budget Transactions Case									Proposed Totals	\$120,000.00	
Budget Transaction	6075	Safety Equipment - Physicals		204.00	343.42	64.21	155.13	300.00	.00	.00	300.00
Level Transaction Number of Units Cast Per Unit Total Amount	6200	Travel - Meetings - Education		2,372.05	632.55	330.88	3,754.71	2,805.00	1,589.21	2,800.00	4,305.00
Proposed S0% Cival Landon Training Lunches S0% Cival Landon Training Lunches S0% Cival Landon Cival Lando		Budget Transactions									
Proposed Evaluation/Training Lunches 1.000 2,400.00 2,400.00 2,400.00 2,400.00 2,400.00 2,400.00 2,400.00 2,400.00 2,400.00 2,400.00 2,400.00 2,400.00 2,400.00 2,400.00 2,400.00 2,400.00 2,400.00 2,400.00 2,400.00 2,400.00 2,400.00 2,400.00 2,400.00 2,400.00 2,400.00 2,400.00 2,400.00 2,400.00 2,400.00 2,400.00 2,400.00 2,400.00 2,400.00 2,400.00 2,400.00 2,400.00 2,400.00 2,400.00 2,400.00 2,400.00 2,400.00 2,400.00 2,400.00 2,400.00 2,400.00 2,400.00 2,400.00 2,400.00 2,400.00 2,400.00 2,400.00 2,400.00 2,400.00 2,400.00 2,400.00 2,400.00 2,400.00 2,400.00 2,400.00 2,400.00 2,400.00 2,400.00 2,400.00 2,400.00 2,400.00 2,400.00 2,400.00 2,400.00 2,400.00 2,400.00 2,400.00 2,400.00 2,400.00 2,400.00 2,400.00 2,400.00 2,400.00 2,400.00 2,400.00 2,400.00 2,400.00 2,400.00 2,400.00 2,400.00 2,400.00 2,400.00 2,400.00 2,400.00 2,400.00 2,400.00 2,400.00 2,400.00 2,400.00 2,400.00 2,400.00 2,400.00 2,400.00 2,400.00 2,400.00 2,400.00 2,400.00 2,400.00 2,400.00 2,400.00 2,400.00 2,400.00 2,400.00 2,400.00 2,400.00 2,400.00 2,400.00 2,400.00 2,400.00 2,400.00 2,400.00 2,400.00 2,400.00 2,400.00 2,400.00 2,400.00 2,400.00 2,400.00 2,400.00 2,400.00 2,400.00 2,400.00 2,400.00 2,400.00 2,400.00 2,400.00 2,400.00 2,400.00 2,400.00 2,400.00 2,400.00 2,400.00 2,400.00 2,400.00 2,400.00 2,400.00 2,400.00 2,400.00 2,400.00 2,400.00 2,400.00 2,400.00 2,400.00 2,400.00 2,400.00 2,400.00 2,400.00 2,400.00 2,400.00 2,400.00 2,400.00 2,400.00 2,400.00 2,400.00 2,400.00 2,400.00 2,400.00 2,400.00 2,400.00 2,400.00 2,400.00 2,400.00 2,400.00 2,400.00 2,400.00 2,400.00 2,400.00 2,400.00 2,400.00 2,400.00 2,400.00 2,400.00 2,400.00 2,400.00 2,400.00 2,400.00 2,400.00 2,4		Level						Number of Units	Cost Per Unit	Total Amount	
Proposed Laserfiche Proposed Tyler Annual Conference 2,400.00 2,400.00 2,400.00 3,000.00 6,000.00 7,000.00 6,000.00 7,000.00 6,000.00 7,000.00 6,000.00 7,000.00 7,000.00 7,000.00 7,000.00 7,000.00 7,000.00 7,000.00 7,000.00 7,000.00 7,000.00 7,000.00 7,000.00 7,000.00 7,000.00 7,000.00 7,000.00 7,000.00 7,000.00 7,000.00 7,000.00 7,000.00 7,000.00 7,000.00 7,000.00 7,000.00 7,000.00 7,000.00 7,000.00 7,000.00 7,000.00 7,000.00 7,000.00 7,000.00 7,000.00 7,000.00 7,000.00 7,000.00 7,000.00 7,000.00 7,000.00 7,000.00 7,000.00 7,000.00 7,000.00 7,000.00 7,000.00 7,000.00 7,000.00 7,000.00 7,000.00 7,000.00 7,000.00 7,000.00 7,000.00 7,000.00 7,000.00 7,000.00 7,000.00 7,000.00 7,000.00 7,000.00 7,000.00 7,000.00 7,000.00 7,000.00 7,000.00 7,000.00 7,000.00 7,000.00 7,000.00 7,000.00 7,000.00 7,000.00 7,000.00 7,000.00 7,000.00 7,000.00 7,000.00 7,000.00 7,000.00 7,000.00 7,000.00 7,000.00 7,000.00 7,000.00 7,000.00 7,000.00 7,000.00 7,000.00 7,000.00 7,000.00 7,000.00 7,000.00 7,000.00 7,000.00 7,000.00 7,000.00 7,000.00 7,000.00 7,000.00 7,000.00 7,000.00 7,000.00 7,000.00 7,000.00 7,000.00 7,000.00 7,000.00 7,000.00 7,000.00 7,000.00 7,000.00 7,000.00 7,000.00 7,000.00 7,000.00 7,000.00 7,000.00 7,000.00 7,000.00 7,000.00 7,000.00 7,000.00 7,000.00 7,000.00 7,000.00 7,000.00 7,000.00 7,000.00 7,000.00 7,000.00 7,000.00 7,000.00 7,000.00 7,000.00 7,000.00 7,000.00 7,000.00 7,000.00 7,000.00 7,000.00 7,000.00 7,000.00 7,000.00 7,000.00 7,000.00 7,000.00 7,000.00 7,000.00 7,000.00 7,000.00 7,000.00 7,000.00 7,000.00 7,000.00 7,000.00 7,000.00 7,000.00 7,000.00 7,000.00 7,000.00 7,000.00 7,000.00 7,000.00 7,000.00 7,000.00 7,000.00 7,000.00 7,000.00 7,		Proposed	50%					1.0000	(4,320.00)	(4,320.00)	
Proposed Tyler Annual Conference 2,000 3,000.00 6,000.00 7,000.00 7,000.00 7,000.00 7,000.00 7,000.00 7,000.00 7,000.00 7,000.00 7,000.00 7,000.00 7,000.00 7,000.00 7,000.00 7,000.00 7,000.00 7,000.00 7,000.00 7,000.00 7,000.00 7,000.00 7,000.00 7,000.00 7,000.00 7,000.00 7,000.00 7,000.00 7,000.00 7,000.00 7,000.00 7,000.00 7,000.00 7,000.00 7,000.00 7,000.00 7,000.00 7,000.00 7,000.00 7,000.00 7,000.00 7,000.00 7,000.00 7,000.00 7,000.00 7,000.00 7,000.00 7,000.00 7,000.00 7,000.00 7,000.00 7,000.00 7,000.00 7,000.00 7,000.00 7,000.00 7,000.00 7,000.00 7,000.00 7,000.00 7,000.00 7,000.00 7,000.00 7,000.00 7,000.00 7,000.00 7,000.00 7,000.00 7,000.00 7,000.00 7,000.00 7,000.00 7,000.00 7,000.00 7,000.00 7,000.00 7,000.00 7,000.00 7,000.00 7,000.00 7,000.00 7,000.00 7,000.00 7,000.00 7,000.00 7,000.00 7,000.00 7,000.00 7,000.00 7,000.00 7,000.00 7,000.00 7,000.00 7,000.00 7,000.00 7,000.00 7,000.00 7,000.00 7,000.00 7,000.00 7,000.00 7,000.00 7,000.00 7,000.00 7,000.00 7,000.00 7,000.00 7,000.00 7,000.00 7,000.00 7,000.00 7,000.00 7,000.00 7,000.00 7,000.00 7,000.00 7,000.00 7,000.00 7,000.00 7,000.00 7,000.00 7,000.00 7,000.00 7,000.00 7,000.00 7,000.00 7,000.00 7,000.00 7,000.00 7,000.00 7,000.00 7,000.00 7,000.00 7,000.00 7,000.00 7,000.00 7,000.00 7,000.00 7,000.00 7,000.00 7,000.00 7,000.00 7,000.00 7,000.00 7,000.00 7,000.00 7,000.00 7,000.00 7,000.00 7,000.00 7,000.00 7,000.00 7,000.00 7,000.00 7,000.00 7,000.00 7,000.00 7,000.00 7,000.00 7,000.00 7,000.00 7,000.00 7,000.00 7,000.00 7,000.00 7,000.00 7,000.00 7,000.00 7,000.00 7,000.00 7,000.00 7,000.00 7,000.00 7,000.00 7,000.00 7,000.00 7,000.00 7,000.00 7,000.00 7,000.00 7,000.00 7,000.00		Proposed						6.0000			
Tuition & Reimbursement Program 3,038.18 2,318.80 .00 .00 .00 .00 .00 .00 .00 .00 .00 .00 .00 .00 .00 .00 .00 .00 .00 .00 .00 .00 .00 .00 .00 .00 .00 .00 .00 .00 .00 .00 .00 .00 .00 .00 .00 .00 .00 .00 .00 .00 .00 .00 .00 .00 .00 .00 .00 .00 .00 .00 .00 .00 .00 .00 .00 .00 .00 .00 .00 .00 .00 .00 .00 .00 .00 .00 .00 .00 .00 .00 .00 .00 .00 .00 .00 .00 .00 .00 .00 .00 .00 .00 .00 .00 .00 .00 .00 .00 .00 .00 .00 .00 .00 .00 .00 .00 .00 .00 .00 .00 .00 .00 .00 .00 .00 .00 .00 .00 .00 .00 .00 .00 .00 .00 .00 .00 .00 .00 .00 .00 .00 .00 .00 .00 .00 .00 .00 .00 .00 .00 .00 .00 .00 .00 .00 .00 .00 .00 .00 .00 .00 .00 .00 .00 .00 .00 .00 .00 .00 .00 .00 .00 .00 .00 .00 .00 .00 .00 .00 .00 .00 .00 .00 .00 .00 .00 .00 .00 .00 .00 .00 .00 .00 .00 .00 .00 .00 .00 .00 .00 .00 .00 .00 .00 .00 .00 .00 .00 .00 .00 .00 .00 .00 .00 .00 .00 .00 .00 .00 .00 .00 .00 .00 .00 .00 .00 .00 .00 .00 .00 .00 .00 .00 .00 .00 .00 .00 .00 .00 .00 .00 .00 .00 .00 .00 .00 .00 .00 .00 .00 .00 .00 .00 .00 .00 .00 .00 .00 .00 .00 .00 .00 .00 .00 .00 .00 .00 .00 .00 .00 .00 .00 .00 .00 .00 .00 .00 .00 .00 .00 .00 .00 .00 .00 .00 .00 .00 .00 .00 .00 .00 .00 .00 .00 .00 .00 .00 .00 .00 .00 .00 .00 .00 .00 .00 .00 .00 .00 .00 .00 .00 .00 .00 .00 .00 .00 .00 .00 .00 .00 .00 .00 .00 .00 .00 .00 .00 .00 .00 .00 .00 .00 .00 .00 .00 .00 .00 .00 .00 .00 .00 .00 .00 .00 .00 .00 .00 .00 .00 .00 .00 .0										· · · · · · · · · · · · · · · · · · ·	
Tuition & Reimbursement Program 3,038.18 2,318.80 .00 .00 .00 .00 .00 .00 .00 .00 .00 .00 .00 .00 .00 .00 .00 .00 .00 .00 .00 .00 .00 .00 .00 .00 .00 .00 .00 .00 .00 .00 .00 .00 .00 .00 .00 .00 .00 .00 .00 .00 .00 .00 .00 .00 .00 .00 .00 .00 .00 .00 .00 .00 .00 .00 .00 .00 .00 .00 .00 .00 .00 .00 .00 .00 .00 .00 .00 .00 .00 .00 .00 .00 .00 .00 .00 .00 .00 .00 .00 .00 .00 .00 .00 .00 .00 .00 .00 .00 .00 .00 .00 .00 .00 .00 .00 .00 .00 .00 .00 .00 .00 .00 .00 .00 .00 .00 .00 .00 .00 .00 .00 .00 .00 .00 .00 .00 .00 .00 .00 .00 .00 .00 .00 .00 .00 .00 .00 .00 .00 .00 .00 .00 .00 .00 .00 .00 .00 .00 .00 .00 .00 .00 .00 .00 .00 .00 .00 .00 .00 .00 .00 .00 .00 .00 .00 .00 .00 .00 .00 .00 .00 .00 .00 .00 .00 .00 .00 .00 .00 .00 .00 .00 .00 .00 .00 .00 .00 .00 .00 .00 .00 .00 .00 .00 .00 .00 .00 .00 .00 .00 .00 .00 .00 .00 .00 .00 .00 .00 .00 .00 .00 .00 .00 .00 .00 .00 .00 .00 .00 .00 .00 .00 .00 .00 .00 .00 .00 .00 .00 .00 .00 .00 .00 .00 .00 .00 .00 .00 .00 .00 .00 .00 .00 .00 .00 .00 .00 .00 .00 .00 .00 .00 .00 .00 .00 .00 .00 .00 .00 .00 .00 .00 .00 .00 .00 .00 .00 .00 .00 .00 .00 .00 .00 .00 .00 .00 .00 .00 .00 .00 .00 .00 .00 .00 .00 .00 .00 .00 .00 .00 .00 .00 .00 .00 .00 .00 .00 .00 .00 .00 .00 .00 .00 .00 .00 .00 .00 .00 .00 .00 .00 .00 .00 .00 .00 .00 .00 .00 .00 .00 .00 .00 .00 .00 .00 .00 .00 .00 .00 .00 .00 .00 .00 .00 .00 .00 .00 .00 .00 .00 .00 .0		Proposed	Tyler Annual Conference					2.0000			
Dues - Memberships - Certification 314.55 .00 .00 .449.00 .670.00 .65.00 .400.00 .1,081									Proposed Totals	\$4,305.00	
Budget Transactions Level Transaction Number of Units Cost Per Unit Total Amount		-			•						.00
Level Transaction Number of Units Cost Per Unit Total Amount	6250	Dues - Memberships - Certifica	tion	314.55	.00	.00	449.00	670.00	65.00	400.00	1,085.00
Proposed Base 1.0000 120.00 120.00 120.00 120.00 120.00 120.00 120.00 120.00 120.00 120.00 120.00 120.00 120.00 120.00 120.00 120.00 120.00 120.00 120.00 120.00 120.00 120.00 120.00 120.00 120.00 120.00 120.00 120.00 120.00 120.00 120.00 120.00 120.00 120.00 120.00 120.00 120.00 120.00 120.00 120.00 120.00 120.00 120.00 120.00 120.00 120.00 120.00 120.00 120.00 120.00 120.00 120.00 120.00 120.00 120.00 120.00 120.00 120.00 120.00 120.00 120.00 120.00 120.00 120.00 120.00 120.00 120.00 120.00 120.00 120.00 120.00 120.00 120.00 120.00 120.00 120.00 120.00 120.00 120.00 120.00 120.00 120.00 120.00 120.00 120.00 120.00 120.00 120.00 120.00 120.00 120.00 120.00 120.00 120.00 120.00 120.00 120.00 120.00 120.00 120.00 120.00 120.00 120.00 120.00 120.00 120.00 120.00 120.00 120.00 120.00 120.00 120.00 120.00 120.00 120.00 120.00 120.00 120.00 120.00 120.00 120.00 120.00 120.00 120.00 120.00 120.00 120.00 120.00 120.00 120.00 120.00 120.00 120.00 120.00 120.00 120.00 120.00 120.00 120.00 120.00 120.00 120.00 120.00 120.00 120.00 120.00 120.00 120.00 120.00 120.00 120.00 120.00 120.00 120.00 120.00 120.00 120.00 120.00 120.00 120.00 120.00 120.00 120.00 120.00 120.00 120.00 120.00 120.00 120.00 120.00 120.00 120.00 120.00 120.00 120.00 120.00 120.00 120.00 120.00 120.00 120.00 120.00 120.00 120.00 120.00 120.00 120.00 120.00 120.00 120.00 120.00 120.00 120.00 120.00 120.00 120.00 120.00 120.00 120.00 120.00 120.00 120.00 120.00 120.00 120.00 120.00 120.00 120.00 120.00 120.00 120.00 120.00 120.00 120.00 120.00 120.00 120.00 120.00 120.00 120.00 120.00 120.00 120.00 120.00		Budget Transactions									
Proposed MISAC 1.0000 65.00 65.00 550.00 550.00 550.00 550.00 550.00 550.00 550.00 550.00 550.00 550.00 550.00 550.00 550.00 550.00 550.00 550.00 550.00 550.00 550.00 550.00 550.00 550.00 550.00 550.00 550.00 550.00 550.00 550.00 550.00 550.00 550.00 550.00 550.00 550.00 550.00 550.00 550.00 550.00 550.00 550.00 550.00 550.00 550.00 550.00 550.00 550.00 550.00 550.00 550.00 550.00 550.00 550.00 550.00 550.00 550.00 550.00 550.00 550.00 550.00 550.00 550.00 550.00 550.00 550.00 550.00 550.00 550.00 550.00 550.00 550.00 550.00 550.00 550.00 550.00 550.00 550.00 550.00 550.00 550.00 550.00 550.00 550.00 550.00 550.00 550.00 550.00 550.00 550.00 550.00 550.00 550.00 550.00 550.00 550.00 550.00 550.00 550.00 550.00 550.00 550.00 550.00 550.00 550.00 550.00 550.00 550.00 550.00 550.00 550.00 550.00 550.00 550.00 550.00 550.00 550.00 550.00 550.00 550.00 550.00 550.00 550.00 550.00 550.00 550.00 550.00 550.00 550.00 550.00 550.00 550.00 550.00 550.00 550.00 550.00 550.00 550.00 550.00 550.00 550.00 550.00 550.00 550.00 550.00 550.00 550.00 550.00 550.00 550.00 550.00 550.00 550.00 550.00 550.00 550.00 550.00 550.00 550.00 550.00 550.00 550.00 550.00 550.00 550.00 550.00 550.00 550.00 550.00 550.00 550.00 550.00 550.00 550.00 550.00 550.00 550.00 550.00 550.00 550.00 550.00 550.00 550.00 550.00 550.00 550.00 550.00 550.00 550.00 550.00 550.00 550.00 550.00 550.00 550.00 550.00 550.00 550.00 550.00 550.00 550.00 550.00 550.00 550.00 550.00 550.00 550.00 550.00 550.00 550.00 550.00 550.00 550.00 550.00 550.00 550.00 550.00 550.00 550.00 550.00 550.00 550.00 550.00 550.00 5		Level	Transaction								
Proposed Notary (Placeholder - last FY24) 1.0000 550.00 350.00 350.00 350.00 350.00 350.00 350.00 250.00 250.00 250.00 250.00 250.00 250.00 250.00 250.00 250.00 250.00 250.00 250.00 250.00 250.00 250.00 250.00 250.00 250.00 250.00 250.00 250.00 250.00 250.00 250.00 250.00 250.00 250.00 250.00 250.00 250.00 250.00 250.00 250.00 250.00 250.00 250.00 250.00 250.00 250.00 250.00 250.00 250.00 250.00 250.00 250.00 250.00 250.00 250.00 250.00 250.00 250.00 250.00 250.00 250.00 250.00 250.00 250.00 250.00 250.00 250.00 250.00 250.00 250.00 250.00 250.00 250.00 250.00 250.00 250.00 250.00 250.00 250.00 250.00 250.00 250.00 250.00 250.00 250.00 250.00 250.00 250.00 250.00 250.00 250.00 250.00 250.00 250.00 250.00 250.00 250.00 250.00 250.00 250.00 250.00 250.00 250.00 250.00 250.00 250.00 250.00 250.00 250.00 250.00 250.00 250.00 250.00 250.00 250.00 250.00 250.00 250.00 250.00 250.00 250.00 250.00 250.00 250.00 250.00 250.00 250.00 250.00 250.00 250.00 250.00 250.00 250.00 250.00 250.00 250.00 250.00 250.00 250.00 250.00 250.00 250.00 250.00 250.00 250.00 250.00 250.00 250.00 250.00 250.00 250.00 250.00 250.00 250.00 250.00 250.00 250.00 250.00 250.00 250.00 250.00 250.00 250.00 250.00 250.00 250.00 250.00 250.00 250.00 250.00 250.00 250.00 250.00 250.00 250.00 250.00 250.00 250.00 250.00 250.00 250.00 250.00 250.00 250.00 250.00 250.00 250.00 250.00 250.00 250.00 250.00 250.00 250.00 250.00 250.00 250.00 250.00 250.00 250.00 250.00 250.00 250.00 250.00 250.00 250.00 250.00 250.00 250.00 250.00 250.00 250.00 250.00 250.00 250.00 250.00 250.00 250.00 250.00 250.00 250.00 250.00		·									
Proposed WEF/CWEA 1.0000 350.00 350.00 350.00 1.005.00 1.005.00 1.005.00 1.005.00 1.005.00 1.005.00 1.005.00 1.005.00 1.005.00 1.005.00 1.005.00 1.005.00 1.005.00 1.005.00 1.005.00 1.005.00 1.005.00 1.005.00 1.005.00 1.005.00 1.005.00 1.005.00 1.005.00 1.005.00 1.005.00 1.005.00 1.005.00 1.005.00 1.005.00 1.005.00 1.005.00 1.005.00 1.005.00 1.005.00 1.005.00 1.005.00 1.005.00 1.005.00 1.005.00 1.005.00 1.005.00 1.005.00 1.005.00 1.005.00 1.005.00 1.005.00 1.005.00 1.005.00 1.005.00 1.005.00 1.005.00 1.005.00 1.005.00 1.005.00 1.005.00 1.005.00 1.005.00 1.005.00 1.005.00 1.005.00 1.005.00 1.005.00 1.005.00 1.005.00 1.005.00 1.005.00 1.005.00 1.005.00 1.005.00 1.005.00 1.005.00 1.005.00 1.005.00 1.005.00 1.005.00 1.005.00 1.005.00 1.005.00 1.005.00 1.005.00 1.005.00 1.005.00 1.005.00 1.005.00 1.005.00 1.005.00 1.005.00 1.005.00 1.005.00 1.005.00 1.005.00 1.005.00 1.005.00 1.005.00 1.005.00 1.005.00 1.005.00 1.005.00 1.005.00 1.005.00 1.005.00 1.005.00 1.005.00 1.005.00 1.005.00 1.005.00 1.005.00 1.005.00 1.005.00 1.005.00 1.005.00 1.005.00 1.005.00 1.005.00 1.005.00 1.005.00 1.005.00 1.005.00 1.005.00 1.005.00 1.005.00 1.005.00 1.005.00 1.005.00 1.005.00 1.005.00 1.005.00 1.005.00 1.005.00 1.005.00 1.005.00 1.005.00 1.005.00 1.005.00 1.005.00 1.005.00 1.005.00 1.005.00 1.005.00 1.005.00 1.005.00 1.005.00 1.005.00 1.005.00 1.005.00 1.005.00 1.005.00 1.005.00 1.005.00 1.005.00 1.005.00 1.005.00 1.005.00 1.005.00 1.005.00 1.005.00 1.005.00 1.005.00 1.005.00 1.005.00 1.005.00 1.005.00 1.005.00 1.005.00 1.005.00 1.005.00 1.005.00 1.005.00 1.005.00 1.005.00 1.005.00 1.005.00 1.005.00 1.005.00 1.005.00 1.005.00 1.005.00 1.005.00 1.005.00 1.005.00 1.005.		·									
Proposed Totals \$1,085.00				ł)							
6310 Telephone 97.42 138.21 144.17 146.37 130.00 123.83 130.00 130 6520 Supplies 244.48 279.62 352.36 152.45 250.00 100.21 100.00 250 6640 Bad Debt Expense .00 .00 .00 .00 5,000.00 1,376.33 5,000.00 5,000 8193 Customer Service Office Remodel .00 .00 1,472.50 .00 .00 32,900.55 48,528.00 Comments		Proposed	WEF/CWEA					1.0000			
Supplies 244.48 279.62 352.36 152.45 250.00 100.21 100.00 250										\$1,085.00	
Bad Debt Expense .00 .00 .00 .00 5,000.00 1,376.33 5,000.00 5,000.00 5,000.00 1,376.33 5,000.00 5,000.00 5,000.00 5,000.00 5,000.00 5,000.00 5,000.00 5,000.00 5,000.00 5,000.00 5,000.00 5,000.00 5,000.00 5,000.00 5,000.00 5,000.00 5,000.00 5,000.00 5,000.00 5,000.00 5,000.00 5,000.00 5,000.00 5,000.00 5,000.00 5,000.00 5,000.00 5,000.00 5,000.00 5,000.00 5,000.00 5,000.00 5,000.00 5,000.00 5,000.00 5,000.00 5,000.00 5,000.00 5,000.00 5,000.00 5,000.00 5,000.00 5,000.00 5,000.00 5,000.00 5,000.00 5,000.00 5,000.00 5,000.00 5,000.00 5,000.00 5,000.00 5,000.00 5,000.00 5,000.00 5,000.00 5,000.00 5,000.00 5,000.00 5,000.00 5,000.00 5,000.00 5,000.00 5,000.00 5,000.00 5,000.00 5,000.00 5,000.00 5,000.00 5,000.00 5,000.00 5,000.00 5,000.00 5,000.00 5,000.00 5,000.00 5,000.00 5,000.00 5,000.00 5,000.00 5,000.00 5,000.00 5,000.00 5,000.00 5,000.00 5,000.00 5,000.00 5,000.00 5,000.00 5,000.00 5,000.00 5,000.00 5,000.00 5,000.00 5,000.00 5,000.00 5,000.00 5,000.00 5,000.00 5,000.00 5,000.00 5,000.00 5,000.00 5,000.00 5,000.00 5,000.00 5,000.00 5,000.00 5,000.00 5,000.00 5,000.00 5,000.00 5,000.00 5,000.00 5,000.00 5,000.00 5,000.00 5,000.00 5,000.00 5,000.00 5,000.00 5,000.00 5,000.00 5,000.00 5,000.00 5,000.00 5,000.00 5,000.00 5,000.00 5,000.00 5,000.00 5,000.00 5,000.00 5,000.00 5,000.00 5,000.00 5,000.00 5,000.00 5,000.00 5,000.00 5,000.00 5,000.00 5,000.00 5,000.00 5,000.00 5,000.00 5,000.00 5,000.00 5,000.00 5,000.00 5,000.00 5,000.00 5,000.00 5,000.00 5,000.00 5,000.00 5,000.00 5,000.00 5,000.00 5,000.00 5,000.00 5,000.00 5,000.00 5,000.00 5,000.00 5,000.00 5,000.00 5,000.00 5,000.00 5,000.00 5,000.00 5,000.00 5,000.00 5,000.00 5,000.00 5,000.00		•									130.00
Customer Service Office Remodel .00 .00 1,472.50 .00 .00 32,900.55 48,528.00		Supplies									250.00
Comments Level Comment Department Roll to 2025 if not spent. 8531 Replace Copier/Printer/Fax .00		•						•	•	•	5,000.00
Level Comment Department Roll to 2025 if not spent. 8531 Replace Copier/Printer/Fax .00 .00 .00 .00 .00 .00 .00 .00 .00 .00 .00 .00 .00 .00 .00 .00 .00 .00 .00 .00 .00 .00 .00 .00 .00 .00 .00 .00 .00 .00 .00 .00 .00 .00 .00 .00 .00 .00 .00 .00 .00 .00 .00 .00 .00 .00 .00 .00 .00 .00 .00 .00 .00 .00 .00 .00 .00 .00 .00 .00 .00 .00 .00 .00 .00 .00 .00 .00 .00 .00 .00 .00 .00 .00 .00 .00 .00 .00 .00 .00 .00 .00 .00 .00 .00 .00	8193	Customer Service Office Remo	del	.00	.00	1,472.50	.00	.00	32,900.55	48,528.00	.00
Department Roll to 2025 if not spent. 8531 Replace Copier/Printer/Fax .00 .00 .00 .00 .00 .00 .00 .00 .00 .00 .00 .00 .00 .00 .00 .00 .00 .00 .00 .00 .00 .00 .00 .00 .00 .00 .00 .00 .00 .00 .00 .00 .00 .00 .00 .00 .00 .00 .00 .00 .00 .00 .00 .00 .00 .00 .00 .00 .00 .00 .00 .00 .00 .00 .00 .00 .00 .00 .00 .00 .00 .00 .00 .00 .00 .00 .00 .00 .00 .00 .00 .00 .00 .00 .00 .00 .00 .00 .00 .00 .00 .00 .00 .00 .00 .00 .00 .00 .00 <		Comments									
8531 Replace Copier/Printer/Fax		Level	Comment								
		Department	Roll to 2025 if not spent.								
Department 60 - Customer Service Totals \$479,460.41 \$517,006.76 \$565,768.82 \$477,068.79 \$572,191.00 \$486,502.99 \$623,541.00 \$646,460	8531	Replace Copier/Printer/Fax		.00	.00	.00	.00	.00	.00	.00	18,000.00
		Department 60 - Cus	tomer Service Totals \$4	479,460.41	\$517,006.76	\$565,768.82	\$477,068.79	\$572,191.00	\$486,502.99	\$623,541.00	\$646,460.00



5	Swer · 1950 · Water CT
A	Associat Description

Account	Account Description		2020 Actual Amount	2021 Actual Amount	2022 Actual Amount	2023 Actual Amount	2024 Adopted Budget	2024 Actual Amount	2024 Estimated Amount	2025 Adopted
	- Sewer Fund									
Depar	tment 62 - Inspections									
4101	Regular Salaries - Wages		220,176.35	244,586.93	248,251.41	240,085.54	204,136.00	233,577.95	205,000.00	198,437.00
4102	Wages Overtime		6,316.46	3,352.81	6,525.39	4,201.15	3,250.00	3,865.75	3,250.00	500.00
4301	FICA Taxes		17,192.55	14,476.84	20,359.58	14,694.29	15,865.00	18,039.34	15,865.00	15,219.00
4302	Dental Self Insured		3,313.61	3,602.93	4,992.43	4,247.45	3,412.00	3,930.89	3,412.00	3,701.00
4303	Unemployment Insurance		.00	201.00	.00	.00	.00	.00	.00	.00
4304	Vision		663.40	727.74	735.54	700.48	568.00	634.95	568.00	568.00
4305	Retirement Health Savings Acc	count	3,399.80	3,668.02	3,707.65	3,530.63	2,862.00	3,337.86	2,862.00	3,206.00
4306	Workers Compensation		1,586.25	1,678.09	1,720.65	3,735.60	2,570.00	1,531.58	2,570.00	2,241.00
4308	Uniforms		963.25	1,492.48	1,016.08	945.13	750.00	1,182.67	750.00	750.00
4309	Health Savings Account - ER P	ortion	1,311.34	1,323.37	1,321.84	1,321.51	1,300.00	1,977.46	1,300.00	1,950.00
4310	ACWA Medical Insurance		60,891.25	65,984.17	64,564.04	52,970.68	44,062.00	39,986.77	44,062.00	39,092.00
4311	Life Insurance		477.85	514.91	520.42	493.04	402.00	442.25	402.00	396.00
4313	AFLAC Administrative fee - ER	Portion	19.67	26.21	24.64	12.41	25.00	2.68	25.00	25.00
4314	Long Term Disability - Union		466.10	515.20	552.00	496.80	442.00	772.80	442.00	442.00
4315	CalPERS Classic ER Contribution	on	35,979.91	41,349.90	50,793.69	58,555.15	46,654.00	25,489.37	46,654.00	40,313.00
4325	CalPERS PEPRA ER Contribution	on	3,138.66	5,112.57	4,999.56	3,827.21	3,267.00	5,149.48	3,267.00	3,919.00
4330	Health Savings Account Admir	fee - ER Por	17.88	17.93	18.00	25.45	18.00	34.88	18.00	35.00
4610	Gasoline Expense		4,300.01	4,120.92	5,639.56	5,513.46	4,300.00	3,950.46	4,300.00	4,300.00
4820	Office Supplies		640.12	361.41	306.63			119.67	250.00	250.00
6030	Service Contracts		1,473.93	1,847.14	3,457.38	4,803.64	2,800.00	4,152.03	2,800.00	5,000.00
	Comments									
	Level	Comment								
	Department	Amount of USA's have, a	nd are expected to in	crease.						
6071	Shop Supplies		1,514.41	2,007.79	2,450.94	1,360.15	1,500.00	1,269.62	1,500.00	1,500.00
6073	Small Tools		22.28	.00	267.49	33.69	100.00	1,203.02	100.00	100.00
6075	Safety Equipment - Physicals		164.84	342.69	170.12	1,186.75	350.00	737.99	350.00	350.00
6200	Travel - Meetings - Education		478.82	1,092.30	302.40	501.21	500.00	737.99 486.28	500.00	500.00
0200			470.02	1,092.30	302.40	501.21	300.00	400.20	500.00	300.00
	Budget Transactions									
	Level	Transaction					Number of Units	Cost Per Unit	Total Amount	
	Proposed	Evaluation Lunches					1.0000	300.00	300.00	
	Proposed	Misc					1.0000	200.00	200.00	
								Proposed Totals	\$500.00	
6250	Dues - Memberships - Certifica	ation	192.00	1,096.05	192.00	904.50	1,200.00	2,000.20	1,200.00	1,200.00
	Budget Transactions									
	Level	Transaction					Number of Units	Cost Per Unit	Total Amount	
	Proposed	CWEA					1.0000	200.00	200.00	



Account Fund 10	Account Description		2020 Actual Amount	2021 Actual Amount	2022 Actual Amount	2023 Actual Amount	2024 Adopted Budget	2024 Actual Amount	2024 Estimated Amount	2025 Adopted
Depar	tment 62 - Inspections									
-1	Proposed	Underground Service Ale	ert (DIG Safe Board)				1.0000	1,000.00	1,000.00	
								Proposed Totals	\$1,200.00	
6310	Telephone		2,141.61	1,773.69	1,017.21	116.77	2,000.00	.00	2,000.00	2,000.00
6520	Supplies		.00		(3.83)	.00	50.00	100.00	50.00	50.00
	Department	62 - Inspections Totals	\$366,842.35	\$401,300.68	\$423,902.82	\$404,297.61	\$342,633.00	\$352,934.77	\$343,497.00	\$326,044.00



Account	Account Description		2020 Actual Amount	2021 Actual Amount	2022 Actual Amount	2023 Actual Amount	2024 Adopted Budget	2024 Actual Amount	2024 Estimated Amount	2025 Adopted
	- Sewer Fund									
Depart	tment 80 - Non Crew									
4510	Insurance Expense		265,039.13	278,322.28	348,454.74	427,341.69	348,000.00	414,401.80	425,000.00	425,000.00
4810	Postage Expenses		.00	150.00	458.00	1,580.00	300.00	775.00	500.00	500.00
5010	Land and Buildings		191,875.52	191,875.52	191,875.52	191,875.52	192,000.00	143,906.64	192,000.00	192,000.00
6075	Safety Equipment - Physicals	S	2,820.94	3,294.33	2,165.29	7,325.71	3,000.00	6,295.53	3,000.00	3,000.00
6310	Telephone		19,149.76	23,340.58	24,271.49	32,829.79	25,000.00	33,370.19	25,000.00	25,000.00
6320	Signal Charges		399.12	401.39	404.86	298.25	400.00	314.86	400.00	400.00
6330	Electricity		1,507,705.64	1,884,020.53	2,179,708.27	2,528,222.14	2,541,000.00	2,017,317.75	2,541,000.00	2,541,000.00
6340	Water		14,125.61	.00	.00	.00	.00	.00	.00	.00
6350	Natural Gas		90,754.52	86,281.46	140,175.96	190,858.23	140,000.00	131,250.74	160,000.00	170,000.00
6360	Propane		376.55	.00	64.62	.00	.00	.00	.00	.00
6370	Refuse Disposal		37,392.77	42,785.36	44,111.54	54,570.47	44,000.00	53,020.48	44,000.00	44,000.00
6380	Other Utilities		.00	6,405.66	8,180.64	8,955.77	8,200.00	8,063.80	9,000.00	9,000.00
6510	Miscellaneous Corrections		2,163.65	32,989.49	79,451.31	268.60	.00	3.62	.00	.00
6520	Supplies		48.48	(105.11)	8.20	36.11	100.00	.00	100.00	100.00
6530	Misc Emergency Incident Ex	penses	.00	.00	277,458.14	801,329.46	.00	957,817.56	.00	.00
6631	RDA Tax Transfer	•	442,428.85	470,792.46	463,149.55	555,571.33	476,000.00	516,073.15	560,000.00	560,000.00
6633	County Administration Fee		169,090.01	172,472.00	162,776.75	164,194.37	175,000.00	175,476.42	165,000.00	165,000.00
6634	Transportation System Mitig	ation	51,943.55	39,755.13	36,833.26	29,347.81	34,850.00	8,790.65	34,850.00	34,850.00
6635	LAFCO Administrative Costs		14,488.36	14,252.36	15,471.29	16,542.30	16,600.00	16,772.62	16,773.00	16,800.00
6711	Sewer Refunding Debt Cost	Amortization Expense	6,748.48	6,748.48	6,748.48	6,748.48	6,750.00	5,061.17	6,750.00	.00
	Comments									
	Level	Comment								
	Chief Financial Officer	Last Amortization to b	e Recorded 03/2024							
6712	Sewer Refunding Debt Cost	Amortization Expense	18,741.92	18,741.92	18,741.92	18,741.92	18,750.00	14,056.44	18,750.00	18,750.00
	Comments									
	Level	Comment								
	Chief Financial Officer	Last Amortization to b	e Recorded 06/2027							
6717	2021 Sewer Refunding Amor	rtization	.00	(14,450.74)	(86,704.44)	(86,704.44)	(86,725.00)	(65,028.33)	(86,725.00)	(86,725.00)
	Budget Transactions									
	Level	Transaction					Number of Units	Cost Per Unit	Total Amount	
	Proposed	Annual Expense					1,0000	86,725.00	86,725.00	
		, amaan Expense					2.0000	Proposed Totals	\$86,725.00	
6740	Street Lighting Expense		15,326.64	475.84	481.07	486.14	480.00	825.63	480.00	480.00
6750	Contingency Fund		.00	.00	.00	.00	150,000.00	.00	.00	150,000.00
6770	Loss on Retired Assets		2,052.00	1,957.63	.00	4,411.62	.00	.00	.00	.00
6816	Depreciation Expense		4,748,936.98	4,809,909.31	5,423,951.34	5,731,009.50	5,643,000.00	5,247,012.53	5,845,000.00	5,962,000.00
0010		OO Non Cross Tatala	\$7,601,608.48	\$8,070,415.88	\$9,338,237.80	\$10,685,840.77	\$9,736,705.00	\$9,685,578.25	\$9,960,878.00	\$10,231,155.00
	Department	80 - Non Crew Totals	ψ1,001,000.70	ψυ,υ, υ, π13.00	φυ,υυυ,ευν.00	Ψ10,000,040.//	φ2,730,703.00	φ3,003,370.23	φ3,300,070.00	Ψ10,231,133.00




		2020 Actual	2021 Actual	2022 Actual	2023 Actual	2024 Adopted	2024 Actual	2024 Estimated	
Account	Account Description	Amount	Amount	Amount	Amount	Budget	Amount	Amount	2025 Adopted
	_								
	Fund 10 - Sewer Fund Totals	\$29,783,918.35	\$38,755,324.56	\$34,322,572.50	\$37,734,999.26	\$44,040,435.00	\$32,577,554.60	\$52,517,890.00	\$46,045,443.00



TABLE OF CONTENTS

WATER BUDGET

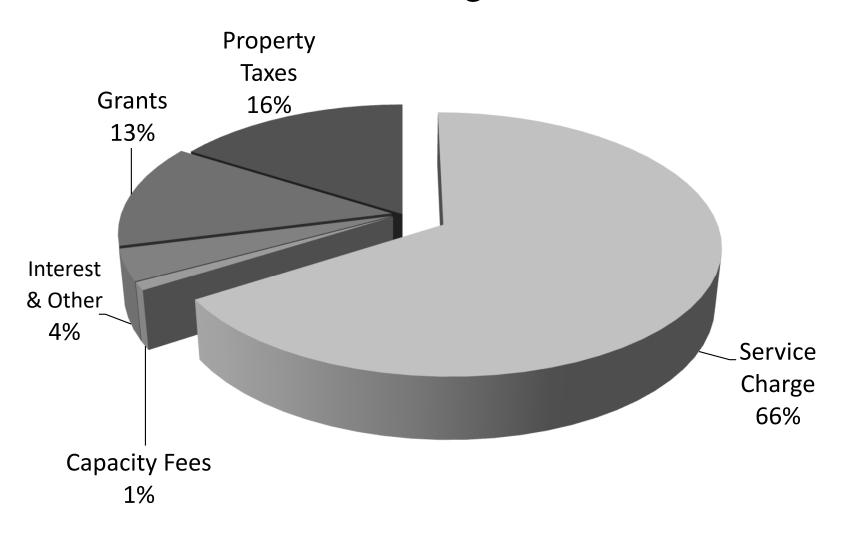
Budget Summary	108
Funding Sources Chart	109
Revenue Budget Detail	110
Local Monthly Rates Chart	111
Ten-Year Rate History	112
Expense Allocation Chart	113
Operations and Maintenance Summary	114
Salaries and Benefits Summary	115
Engineering Department Expenses	116
Engineering Department Salaries and Benefits	117
Capital Projects Chart	118
Capital Outlay Summary	119
Expense Detail by Crew	121



WATER FUND FISCAL YEAR 2024/25 BUDGET SUMMARY

	2024/2	25 FORECAST	2024/2	25 FORECAST
	ENTE	RPRISE FUND	CAI	PITAL FUND
BEGINNING CASH BALANCES		2,677,002		6,858,430
REVENUES		23,408,600		1,802,240
BORROWINGS AVAILABLE FUNDS	\$	26,085,602	\$	8,254,365 16,915,035
AVAILABLE I GNDG	Ψ	20,003,002	Ψ	10,313,033
SALARIES		5,373,291		1,319,010
BENEFITS		2,721,002		491,964
OPERATIONS AND MAINTENANCE		6,869,789		652,970
CAPITAL OUTLAY		0		10,893,600
DEBT SERVICE PAYMENTS		1,014,000		1,649,000
TOTAL CASH OUTLAYS	\$	15,978,082	\$	15,006,544
BALANCE BEFORE TRANSFERS		10,107,520		1,908,491
AVAILABLE TO TRANSFER TO CAPITAL FUND		-6,768,067		6,768,067
TRANSFER TO RESERVE FUNDS		0		-2,495,250
ACCRUAL TO CASH ADJUSTMENT		9,051		0
OPERATING AND CAPITAL RESERVES	\$	3,348,504	\$	6,181,308
RATE STABILIZATION RESERVE	\$	-	\$	322,032
	<u>'</u>		<u> </u>	,
DEBT RESERVE	\$	-	\$	2,173,218
TOTAL RESERVE(CASH) BALANCES 6/30/20	\$	3,348,504	\$	8,676,558

WATER ENTERPRISE FUND 2024/25 Funding Sources

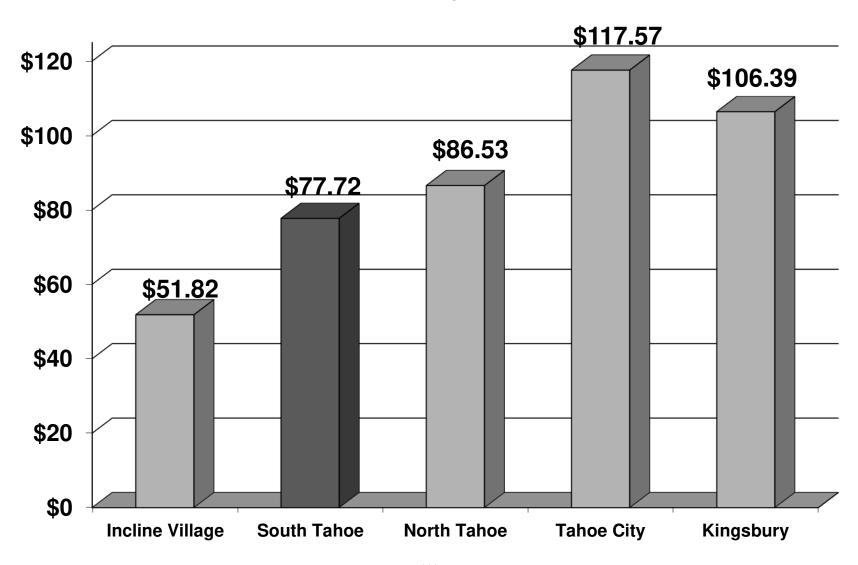




Adopted Budget - Revenue Budget Year 2025

Account	Account Description	2020 Actual Amount	2021 Actual Amount	2022 Actual Amount	2023 Actual Amount	2024 Adopted Budget	2024 Actual Amount	2024 Estimated Amount	2025 Adopted
	- Water Fund	711104110	7 1110 0110	7111001110	7 1110 01110	Daagee	7 1110 0110	711100110	2020 / (40)
Depart	ment 80 - Non Crew								
3105	Repairs	14,523.82	31,645.99	(32,831.24)	.00	5,000.00	2,227.69	5,000.00	5,000.00
3110	Residential Service Charge Revenue	6,227,936.63	6,015,758.56	5,880,403.23	6,527,303.32	7,218,000.00	5,359,813.14	7,218,000.00	8,098,717.00
3111	Non-Residential Service Charge Revenue	1,354,845.17	1,346,549.96	1,310,440.99	1,435,864.23	1,615,000.00	1,151,516.58	1,615,000.00	1,768,425.00
3113	Interfund Service Charge Revenue	4,075.84	.00	.00	.00	.00	.00	.00	.00
3114	Service Call - Water Exemption Fees	2,386.52	3,208.48	5,610.00	9,554.31	3,000.00	17,412.19	17,500.00	3,000.00
3120	Multi-Family Residence Service Charge Revenue	1,125,002.88	1,079,822.86	1,044,403.11	1,150,427.39	1,296,000.00	972,444.62	1,296,000.00	1,419,120.00
3121	Metered Consumption Revenue	2,855,995.52	3,380,266.40	3,080,297.04	3,253,559.90	3,734,000.00	2,791,794.74	3,734,000.00	3,901,100.00
3216	Restricted Revenue for Capital	1,448,000.00	1,448,000.00	1,448,000.00	1,448,000.00	1,448,000.00	1,086,000.00	1,448,000.00	1,448,000.00
3401	Capacity Charge	1,033,094.05	469,656.60	527,790.40	998,461.33	354,000.00	375,310.80	354,000.00	354,240.00
3404	Fire Service Capacity Charge	63,077.02	4,321.00	8,124.00	16,650.00	1,000.00	8,078.00	7,600.00	5,000.00
3405	Physical Connection Fee	213,759.00	334,449.06	364,547.21	356,649.32	303,000.00	135,241.61	303,000.00	303,000.00
3501	Secured Taxes	236,272.86	687,341.01	1,470,552.84	2,601,965.98	3,354,900.00	3,292,817.75	3,354,900.00	3,977,600.00
3504	Sale of Surplus Assets	23,180.00	.00	.00	23,275.00	.00	.00	.00	.00
3509	Realized Gain - Loss on Investments	56,287.62	70,201.63	(31,932.17)	(235,442.26)	.00	.00	.00	.00
3510	Interest Income	180,717.73	153,606.64	109,884.84	256,713.88	80,000.00	832.68	80,000.00	95,000.00
3511	Fair Market Value Unrealized Gain/Loss	180,063.79	(219,008.68)	(418,431.10)	80,968.55	.00	293,989.64	293,989.00	.00
3514	Rents and Leases	224,085.19	223,570.85	227,979.67	230,513.42	219,000.00	164,221.88	219,000.00	221,876.00
	Budget Transactions								
	Level Transaction					Number of Units	Cost Per Unit	Total Amount	
	Proposed AT&T Cell Tower Lease	<u> </u>				12.0000	800.00	9,600.00	
	Proposed Internal Rent					4.0000	47,968.88	191,875.52	
	Proposed Verizon Cell Tower Lea	se				12.0000	1,700.00	20,400.00	
	·						Proposed Totals	\$221,875.52	
3516	Federal Aid	4,065,609.35	21,422.41	562,109.48	1,276,547.48	2,208,775.00	706,236.48	2,208,775.00	600,500.00
3518	State Aid	147,497.98	303,666.42	173,420.09	302,306.41	1,717,012.00	242,448.42	1,717,012.00	2,106,500.00
3523	Interest/Penalty Charges	64,272.01	.00	132,318.86	185,485.47	160,000.00	156,355.30	160,000.00	160,000.00
3529	Fire Hydrant Permits	23,564.40	18,210.95	21,384.53	21,200.24	20,000.00	23,271.35	24,000.00	20,000.00
3530	Water Admin/Permit Fee	13,200.00	14,100.00	14,999.60	8,462.00	13,000.00	3,900.00	13,000.00	13,000.00
3540	Other Miscellaneous Income	(125,175.53)	405.95	77,976.61	49,684.46	47,000.00	12,428.41	47,000.00	264,724.00
3541	Lab Monitoring Revenue	25,810.00	36,180.00	42,945.00	41,920.00	40,000.00	37,005.00	40,000.00	40,000.00
3545	Water & Fire Meter Sales	80,440.00	(2,064.00)	56,838.00	19,912.00	.00	652.00	.00	.00
3620	Local Aid	236,709.50	154,489.63	131,000.00	95,774.23	320,000.00	33,452.11	320,000.00	479,000.00
3999	Low Income Discount - Contra Revenue	.00	(12,405.26)	(56,071.83)	(66,014.48)	(66,000.00)	(56,111.93)	(66,000.00)	(72,600.00)
	Department 80 - Non Crew Totals	\$19,775,231.35	\$15,563,396.46	\$16,151,759.16	\$20,089,742.18	\$24,090,687.00	\$16,811,338.46	\$24,409,776.00	\$25,211,202.00
	Fund 20 - Water Fund Totals	\$19,775,231.35	\$15,563,396.46	\$16,151,759.16	\$20,089,742.18	\$24,090,687.00	\$16,811,338.46	\$24,409,776.00	\$25,211,202.00
	Net Grand Totals	\$46,915,598.36	\$41,247,156.24	\$41,959,128.82	\$48,581,547.13	\$52,627,264.00	\$39,288,149.64	\$53,997,768.00	\$56,015,730.00

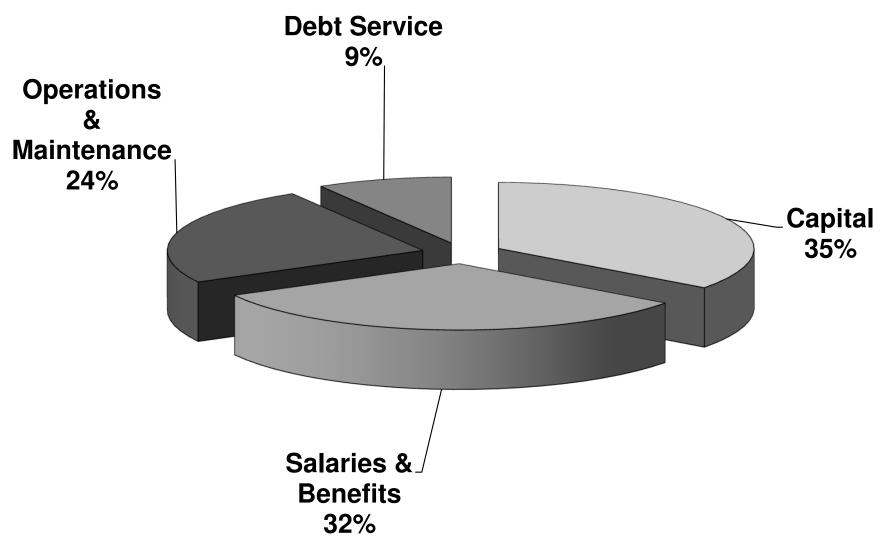
WATER ENTERPRISE FUND 2024/25 Local Monthly Water Rates As of July 1, 2024



MOST RECENT TEN-YEAR BOARD ADOPTED WATER RATE HISTORY

	2015	2016	2017	2018	2019	2020	2021	2022	2023	2024	Avg.
Water	6.5%	6.5%	6.5%	6.5%	5.0%	4.0%	0%	0%	9.0%	9.5%	5.35%
CPI (May to May)	0.8%	0.4%	2.0%	3.0%	2.8%	0.5%	5.4%	8.4%	4.4%	3.1%	3.08%
Typical Monthly Water Bill	43.42	46.24	49.28	52.52	55.16	57.40	57.40	57.40	62.60	68.56	

WATER ENTERPRISE FUND 2024/25 Expense Allocation



SUMMARY OF OPERATIONS AND MAINTENANCE

2024/25 WATER BUDGET

Adopted

		ELECTRIC	HEAVY MAINT	DISTRICT OPS	FIELD OPS U	J/R WATER	PUMP CREW	EQUIP REPAIR	LAB	ADMIN	BOARD OF DIRECTORS	HUMAN F	PUB AFFRS/ WTR CONS	FINANCE	ACCOUNTING F	PURCHASING	INFO TECH	CUSTOMER SERVICE	INSPECTIONS	NON-CREW	24/25 BUDGET 2		INCREASE DECREASE)
44XX	PROFESSIONAL SERVICES	100	0	500	1,800,750	0	0	0	0	1,500	25,250	30,875	82,975	53,550	40,115	650	32,000	6,500	0	0	2,074,765	2,108,420	(33,655)
45XX	INSURANCE	0	0	0	0	4,000	0	0	0	0	0	0	0	0	0	0	0	1,000	0	380,000	385,000	313,000	72,000
46XX	PETROLEUM PRODUCTS	2,500	0	500	500	41,000	14,550	6,500	1,600	1,100	0	0	0	0	0	400	0	0	4,300	0	72,950	72,375	575
47XX	OPERATING SUPPLIES	0	0	0	0	0	50,000	0	33,000	0	0	0	0	0	0	0	0	0	0	0	83,000	83,000	0
48XX	OFFICE EXPENSES	575	0	500	500	1,000	700	2,500	3,250	1,500	500	1,300	3,500	1,975	1,650	1,700	70,450	57,300	250	500	149,650	154,950	(5,300)
49XX	PRINTING AND PUBLICATIONS	0	0	0	0	0	0	0	0	100	0	7,625	500	1,000	0	600	0	26,000	0	0	35,825	37,325	(1,500)
50XX	RENTS AND LEASES	0	0	0	0	500	0	0	0	0	0	0	0	0	0	0	0	2,124	0	0	2,624	2,690	(66)
60XX	REPAIRS AND MAINTENANCE	58,925	19,750	1,500	100	1,024,300	116,475	60,850	11,250	1,600	0	44,150	100	1,975	100	36,240	330,155	120,300	158,550	500	1,986,820	2,179,483	(192,663)
61XX	RESEARCH/MONITORING	0	0	0	0	0	0	0	54,975	0	0	0	0	0	0	0	0	0	0	0	54,975	54,975	0
62XX	TRAVEL/EDUC/MEMBRSHPS	2,102	0	200	350	8,075	11,900	1,250	8,225	2,503	55,350	18,600	7,100	2,485	5,225	1,810	17,050	8,155	14,200	0	164,580	156,191	8,389
63XX	UTILITIES	500	0	0	0	2,300	2,900	0	0	0	0	0	0	0	0	0	650	130	2,000	1,083,500	1,091,980	1,356,280	(264,300)
65XX	MISC EXPENSES	200	0	0	100	350	325	300	100	750	250	50	100	200	200	50	250	250	50	100	3,625	4,175	(550)
66XX	OTHER OPERATING EXP	0	0	1,000	124,050	30,000	0	0	2,590	5,000	8,500	1,825	141,250	0	0	0	0	5,000	0	16,800	336,015	477,990	(141,975)
67XX	NON OPERATING EXP	0	0	0	0		0	0	0	0	0	0	0	0	27,980	0	0	0	0	150,000	177,980	180,930	(2,950)
	24/25 BUDGET	64,902	19,750	4,200	1,926,350	1,111,525	196,850	71,400	114,990	14,053	89,850	104,425	235,525	61,185	75,270	41,450	450,555	226,759	179,350	1,631,400	6,619,789	7,181,784	(561,995)
	23/24 ADOPTED BUDGET	64,902	19,300	0	1,925,400	1,379,425	199,000	69,300	115,840	67,554	86,400	106,400	341,025	90,635	72,450	36,475	417,718	197,510	170,650	1,821,800		7,181,784	
	INCREASE/(DECREASE)	0	450	4,200	950	(267,900)	(2,150)	2,100	(850)	(53,501)	3,450	(1,975)	(105,500)	(29,450)	2,820	4,975	32,837	29,249	8,700	(190,400)	(561,995)		
	% CHANGE	0.00%	2.33%	100.00%	0.05%	-19.42%	-1.08%	3.03%	-0.73%	-79.20%	3.99%	-1.86%	-30.94%	-32.49%	3.89%	13.64%	7.86%	14.81%	5.10%	-10.45%			

SUMMARY OF SALARIES AND BENEFITS

2024/25 WATER BUDGET

Adopted

	ELECTRIC	DISTRICT OPS	FIELD OPS	U/R WATER	PUMP CREW	EQUIP REPAIR	LAB	ADMIN	BOARD OF DIRECTORS	HUMAN RESOURCES	PUBLIC INFO/WATER CONS	FINANCE	ACCTG	PURCH	INFO TECH	CUSTOMER SERVICE	INSPECTIONS	24/25 BUDGET	23/24 BUDGET	INCREASE (DECREASE)
REGULAR WAGES	239,540	101,597	96,745	1,018,810	514,848	169,533	278,558	258,530	12,000	145,272	175,700	252,611	206,642	118,613	321,206	274,649	286,714	4,471,568	4,219,026	252,542
NEW POSITIONS																		0	0	0
SUB-TOTAL	239,540	101,597	96,745	1,018,810	514,848	169,533	278,558	258,530	12,000	145,272	175,700	252,611	206,642	118,613	321,206	274,649	286,714	4,471,568	4,219,026	252,542
COST OF LIVING ADJ	0	0	0	0	0	0	0	0	0	0	0	0	0	0	0	0	0	0	0	
TOTAL REGULAR	239,540	101,597	96,745	1,018,810	514,848	169,533	278,558	258,530	12,000	145,272	175,700	252,611	206,642	118,613	321,206	274,649	286,714	4,471,568	4,219,026	252,542
OVERTIME	7,500	0	0	100,000	25,000	4,500	10,000	0	0	450	0	2,500	5,000	343	5,000	2,500	500	163,293	183,650	(20,357)
COST OF LIVING ADJ	0	0	0	0	0	0	0	0	0	0	0	0	0	0	0	0	0	0	0	
TOTAL OVERTIME	7,500	0	0	100,000	25,000	4,500	10,000	0	0	450	0	2,500	5,000	343	5,000	2,500	500	163,293	183,650	(20,357)
DOUBLE TIME	2,500	0	0	5,000	5,500	250	2,750	0	0	0	0	0	0	0	250	0	0	16,250	18,950	(2,700)
COST OF LIVING ADJ	0	0	0	0	0	0	0	0	0	0	0	0	0	0	0	0	0	0	0	
TOTAL DOUBLE TIME	2,500	0	0	5,000	5,500	250	2,750	0	0	0	0	0	0	0	250	0	0	16,250	18,950	(2,700)
PART TIME/SEASONAL	0	0	0	80,000	20,000	9,000	64,250	0	0	0	27,000	0	10,000	0	0	0	22,000	232,250	234,600	(2,350)
PART TIME (NEW)	0	0	0	0	0	0	0	0	0	0	0	0	0	0	0	0	0	0	0	0
SEASONAL (NEW)	0	0	0	0	0	0	0	0	0	0	0	0	0	0	0	0	0	0	0	0
PART TIME OVERTIME	0	0	0	1,000	0	0	350	0	0	0	0	0	0	0	0	0	0	1,350	2,300	(950)
DOUBLE TIME	0	0	0	0	0	0	100	0	0	0	0	0	0	0	0	0	0	100	100	0
GRAND TOTAL SALARIES	249,540	101,597	96,745	1,204,810	565,348	183,283	356,008	258,530	12,000	145,722	202,700	255,111	221,642	118,956	326,456	277,149	309,214	4,884,811	4,658,626	226,185
24/25 BUDGETED BENEFITS	133,066	53,648	48,012	612,316	307,839	97,745	143,014	111,251	76,344	75,536	73,101	108,806	108,249	72,544	159,881	134,717	157,570	2,473,639	2,332,819	140,820
TOTAL SALARIES AND BENEFITS	382,606	155,245	144,757	1,817,126	873,187	281,028	499,022	369,781	88,344	221,258	275,801	363,917	329,891	191,500	486,337	411,866	466,784	7,358,450	6,991,445	367,005
23/24 BUDGETED	367,670	0	141,681	1,734,468	943,070	267,676	425,516	355,948	80,498	211,449	257,956	350,825	335,155	186,046	470,475	377,446	485,566		6,991,445	
INCREASE/(DECREASE)	14,936	155,245	3,076	82,658	(69,883)	13,352	73,506	13,833	7,846	9,809	17,845	13,092	(5,264)	5,454	15,862	34,420	(18,782)	367,005	_	

2024/25 WATER CAPITAL OUTLAY

Adopted

DETAIL OF ENGINEERING OPERATING EXPENSES

		24/25 BUDGET	23/24 BUDGET	INCREASE (DECREASE)
44XX	PROFESSIONAL SERVICES**	304,002	269,026	34,976
46XX	PETROLEUM PRODUCTS	5,300	5,300	0
48XX	OFFICE EXPENSES	6,325	6,325	0
49XX	PRINTING AND PUBLICATIONS	125	125	0
60XX	REPAIRS AND MAINTENANCE	305,718	239,218	66,500
62XX	TRAVEL/MEETINGS/ED	25,000	25,000	0
63XX	UTILITIES	2,500	2,500	0
65XX	MISCELLANEOUS EXPENSES	625	625	0
66XX	OTHER OPERATING EXP	3,375	3,375	0_
	TOTAL EXPENSES	652,970	551,494	101,476

^{**}Includes one-time expenditures and transfers from capital outlay budget

2024/25 WATER CAPITAL OUTLAY

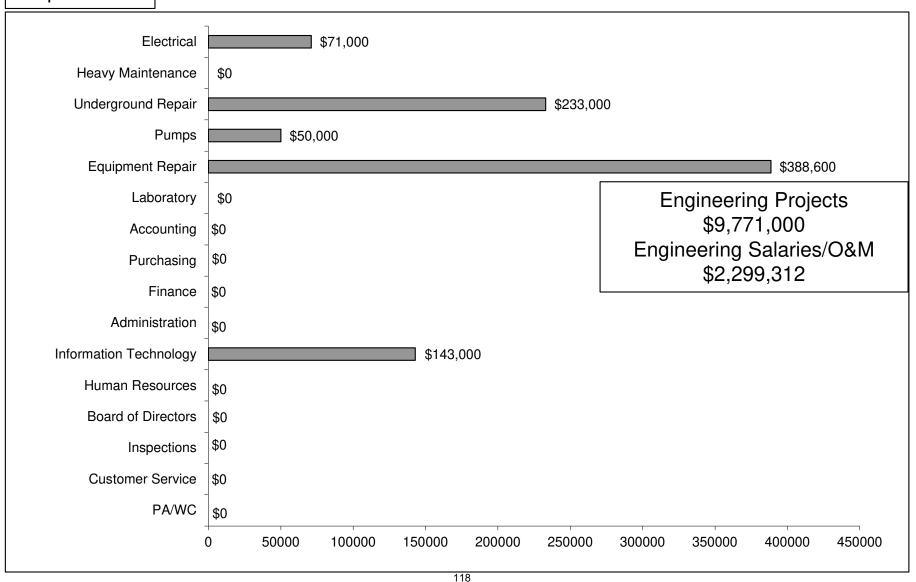
Adopted

DETAIL OF ENGINEERING SALARIES AND BENEFITS

		24/25 BUDGET	23/24 PY BUDGET	INCREASE (DECREASE)
REGULAR WAGES		1,093,101	1,117,378	(24,277)
NEW POSITIONS			0	0
SUB-TOTAL		1,093,101	1,117,378	(24,277)
COST OF LIVING ADJ		0		
TOTAL REGULAR		1,093,101	1,117,378	(24,277)
OVERTIME		70,000	37,500	32,500
COST OF LIVING ADJ		0		
TOTAL OVERTIME		70,000	37,500	32,500
DOUBLE TIME		500	500	0
COST OF LIVING ADJ		0		
TOTAL DOUBLE TIME		500	500	0
PART TIME		35,000	12,500	22,500
PART TIME OVERTIME		500	0	500
SUB-TOTAL		35,500	12,500	23,000
	GRAND TOTAL SALARIES	1,199,101	1,167,878	31,223
	BENEFITS	447,241	466,350	(19,109)
	TOTAL SALARIES AND BENEFITS	1,646,342	1,634,228	12,114

WATER ENTERPRISE FUND CAPITAL PROJECTS

All Other Departments



2024/25 WATER CAPITAL OUTLAY

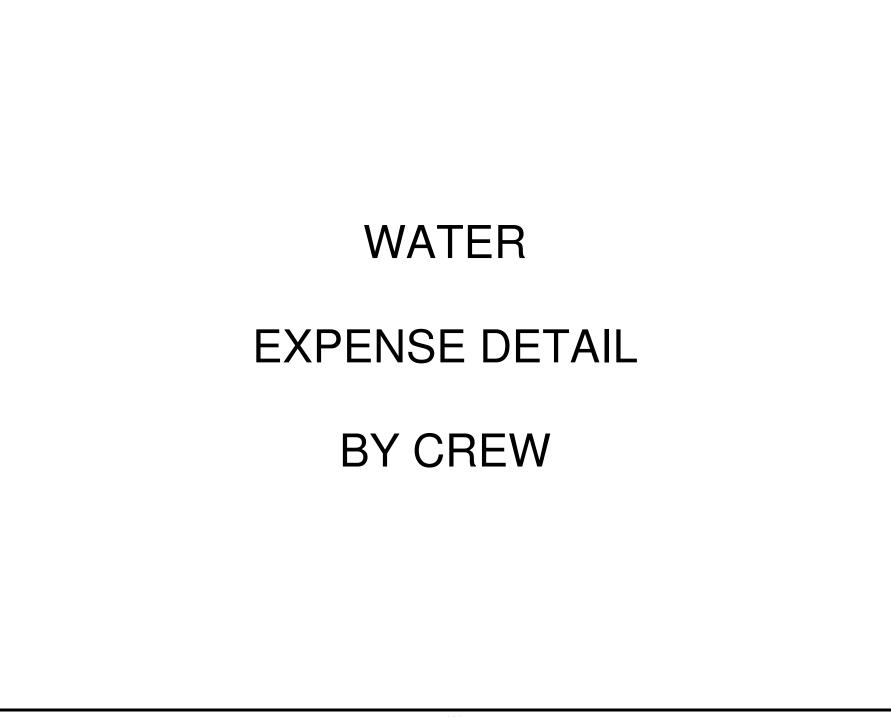
Adopted 2024/25 WATER CAPITAL OUTL

ACCT	# DESCRIPTION	ELECTRIC	HEAVY MAINT FIELD C	PS U/R WATER	PUMPS	EQUIP REPAIR ENGINEERING	LAB	ADMIN	BOARD OF DIRECTORS	HUMAN RESOURCES	PAWC	FINANCE	ACCOUNTING	PURCHASING	INFO TECH	CUSTOMER SERVICE	INSPECTIONS	TOTAL
ELEC 8203 8501	TRICAL Misc Motor Rebuilds, Water Fluke 1550C Insulation Tester	65,000 6,000																65,000 6,000
HEAV	Y MAINTENANCE																	
FIELD	OPERATIONS																	
UNDE +++ 8305 8516 8560 +++ 8905	RGROUND REPAIR WATER Replace Wacker Line Locator Hydrant Project - County Waterline - In House Upsizing			13,000														5,000 13,000 115,000 100,000
PUMF 8220	S Misc Water Pump Rebuilds (TBD)				50,000													50,000
EQUIF 8242 +++ 8243 +++ 8389 8391 +++ 8458 8525 8526 8527 8528	MENT REPAIR Replace Engine/Transmission Eq Repair Shop Improvements Replace Truck 46 Replace Truck 37 Replace Water Service Truck #77 New Fial Bed, Truck #77 - URW Replace Truck #82 - URW Replace Truck #81 - URW Replace Truck #81 - URW Replace Truck #81 - URW					7,600 20,000 7,000 50,000 109,000 20,000 40,000 100,000 35,000												7,600 20,000 7,000 50,000 109,000 20,000 40,000 100,000 35,000

2024/25 WATER CAPITAL OUTLAY (CONTINUED)

2024/25 WATER CAPITAL OUTLAY (CONTINUED) HEAVY HEAVY CUSTOMER CUSTOMER																				
ACCT # DESCRIPTION	ELECTRIC	HEAVY MAINT FIELD	OPS U/R \	WATER PU	MPS EQUIP REPA	IR ENGINEERING	LAB	ADMIN	BOARD OF DIRECTOR	HUMAN S RESOURCES	PAWC	FINANCE	ACCOUNTI	NG PURCHA	SING IN	NFO TECH	CUSTOMER SERVICE	INSPECTIO	ONS	TOTAL
ENGINEERING																				
8222 Misc Water Projects (TBD)						500,000														500,000
8279 Meter Installations Final Phase						707,000														707,000
8282 Apache Ave Waterline Improvements 8283 Pinoeer Tr. WL Golden Bear to Pine Valley						856,000 1,695,000														856,00 1,695,00
8368 Pioneer Tr. WL Larch to Ski Run						261,000														261,00
3371 Al Tahoe Well Rehab						410,000														410,00
72 Al Tahoe/Bayview Backup Power						440,000														440,00
481 S.U.T. Well and Motor Casing 484 Gardner No. 2 Tank Coatings						186,000 82,000														186,00 82,00
485 Herbert Walkup Waterline						3,127,000														3,127,0
546 AMI Tower Replacement						29,000														29,0
47 Lead Service Lines Program						100,000														100,0
Gardner Mountain #2/4 Waterline Wildwood #3/5 (+PRV) Waterline						52,000 52,000														52,0 52,0
50 Dead End Improvement Program						52,000														52,0
51 Dual Main Elimination Program						52,000														52,
52 Upper Montgomery Booster/Fire Pump/Waterline						116,000														116,0
 H Street Zone Booster/Fire Pump Tank Coatings - Stateline No.1 						116,000 352,000														116,0 352,0
55 Tank Coatings - Stateline No.1						27.000														27,0
56 Tank Coatings - Christmas Valley						115,000														115,0
57 Tank Coatings - Cold Creek						176,000														176,0
558 Replace Nuke Gauge 559 CMMS Implementation						10,000 258,000														10,0 258,0
ngineering Staff and Expenses						2,299,312														2,299,3
3																				
DMINISTRATION																				
BOARD OF DIRECTORS																				
HUMAN RESOURCES															-					
UBLIC AFFAIRS/WATER CONSERVATION																				
INANCE																				
ICCOUNTING																				
URCHASING																				
NFORMATION TECHNOLOGY																				
508 Software, New Upgrades/Compliance																8,000				8,0
09 Replace Fiber Shops																10,000				10,0
10 Replace/Upgrade Hydraulic Model SW 11 Replace SCADA App Server															•	15,000 20.000				15, 20.
511 Replace SCADA App Server 512 Strategic Plan Implement/Update																20,000				20,
13 Replace Domain Controller																10,000				10,
514 Access Control/Surveillence																50,000				50,
515 Vehicle Dispatch Solution															·	10,000				10,0
USTOMER SERVICE																				
NSPECTIONS																				
TOTAL CAPITAL OUTLAY 24/	25 71,000	0 0	0	233,000 5	50,000 388,60	00 12,070,312	0		0	0 (()	0	0	0	143,000	(0	0	12,955,9
ESTIMATED TOTAL 23/					40,500 396,27		96,000			0 (0	0	0	168,910				18,245,88
INCREASE(DECREAS	SE) 33,900	0 (10,000)	0	42,300 (9	90,500) (7,67	9) (5,076,080)	(96,000)) (0	0 ((60,000	0)	0	0	0	(25,910)		0	0	(5,289,96

+++INDICATES BUDGETED ROLLOVERS FROM 23/24





Account	Account Description	21	020 Actual Amount	2021 Actual Amount	2022 Actual Amount	2023 Actual Amount	2024 Adopted Budget	2024 Actual Amount	2024 Estimated Amount	2025 Adopted
	- Water Fund		7 1110 01110	711104116	7 1110 01110	711104110	Daagee	711104110	711100110	Lozo / taopeaa
Depart	ment 14 - Electric									
4101	Regular Salaries - Wages		188,136.69	192,843.47	215,429.85	221,068.69	232,655.00	184,598.63	235,000.00	239,540.00
4102	Wages Overtime		6,762.04	4,793.58	7,343.96	4,551.94	7,000.00	5,600.88	7,000.00	7,500.00
4103	Wages Double Time		703.98	1,228.31	568.81	817.47	550.00	420.00	550.00	2,500.00
4301	FICA Taxes		13,832.33	15,074.93	14,539.26	18,307.50	18,376.00	14,913.03	19,000.00	19,090.00
4302	Dental Self Insured		2,550.64	2,559.00	3,695.19	3,405.81	3,412.00	3,025.90	3,412.00	3,701.00
4304	Vision		524.55	529.68	537.23	557.18	568.00	487.78	568.00	568.00
4305	Retirement Health Savings Ad	ccount	2,639.82	2,669.80	2,707.67	2,808.52	2,862.00	2,571.42	2,862.00	3,206.00
4306	Workers Compensation		5,362.17	5,339.16	5,243.86	12,326.27	8,683.00	4,241.61	8,683.00	8,261.00
4308	Uniforms		1,096.27	546.34	1,103.10	1,169.44	1,100.00	397.27	1,100.00	1,200.00
4309	Health Savings Account - ER	Portion	3,591.72	3,330.43	3,556.87	2,593.43	3,600.00	3,552.20	3,600.00	3,600.00
4310	ACWA Medical Insurance		46,936.42	47,522.79	47,026.70	44,704.20	44,607.00	38,599.49	45,000.00	49,960.00
4311	Life Insurance		371.23	374.76	380.09	394.15	402.00	345.11	402.00	402.00
4314	Long Term Disability - Union		441.60	368.00	441.60	460.00	442.00	.00	442.00	442.00
4315	CalPERS Classic ER Contribut	ion	20,585.31	24,937.56	28,529.05	16,391.18	35,369.00	15,516.86	35,369.00	34,650.00
4325	CalPERS PEPRA ER Contributi	ion	5,172.06	6,667.87	6,989.18	7,118.82	7,991.00	6,257.34	7,991.00	7,933.00
4330	Health Savings Account Admi	n fee - ER Por	49.02	49.55	49.47	51.93	53.00	46.24	53.00	53.00
4405	Contractual Services		.00	.00	.00	.00	100.00	.00	100.00	100.00
	Budget Transactions									
	Level	Transaction					Number of Units	Cost Per Unit	Total Amount	
	Proposed	Specialized Electrical Projects a	as needed				1.0000	100.00	100.00	
	·							Proposed Totals	\$100.00	
4610	Gasoline Expense		3,061.22	2,865.99	5,380.04	5,379.08	2,500.00	2,896.82	2,500.00	2,500.00
4820	Office Supplies		292.79	214.96	618.23	918.30	575.00	658.07	575.00	575.00
6041	Buildings		11,601.45	8,545.14	6,857.58	7,980.12	5,800.00	17,129.73	5,800.00	5,800.00
	Budget Transactions									
	Level	Transaction					Number of Units	Cost Per Unit	Total Amount	
	Proposed	Base					1.0000	4,800.00	4,800.00	
	Proposed	Tri Signal Water Portion					1.0000	1,000.00	1,000.00	
	·	, and the second						Proposed Totals	\$5,800.00	
6050	Wells		9,909.64	8,673.31	16,934.33	26,731.36	15,000.00	11,732.16	15,000.00	15,000.00
	Budget Transactions									
	Level	Transaction					Number of Units	Cost Per Unit	Total Amount	
	Proposed	Base					1.0000	5,000.00	5,000.00	
	Proposed	In House Well Station Projects					1.0000	10,000.00	10,000.00	
							1.0000	Proposed Totals	\$15,000.00	
									425/555.55	





Account	Account Description	202	20 Actual Amount	2021 Actual Amount	2022 Actual Amount	2023 Actual Amount	2024 Adopted Budget	2024 Actual Amount	2024 Estimated Amount	2025 Adopted
	- Water Fund									
Depar 6051	tment 14 - Electric Pump Stations	2	20,673.05	6,257.51	14,037.50	50,293.25	14,000.00	25,757.37	14,000.00	14,000.00
	Budget Transactions Level Proposed Proposed	Transaction Base In House Pump Station Projects					Number of Units 1.0000 1.0000	Cost Per Unit 9,000.00 5,000.00 Proposed Totals	7otal Amount 9,000.00 5,000.00 \$14,000.00	
6054	Repair - Maintenance Water Ta	anks 1	17,025.65	724.06	22,094.80	27,603.81	10,000.00	1,997.47	10,000.00	10,000.00
	Budget Transactions <i>Level</i> Proposed	Transaction In House Water Tank Projects					Number of Units 1.0000	Cost Per Unit 10,000.00 Proposed Totals	Total Amount 10,000.00 \$10,000.00	
6056 6066 6071 6073 6075 6200	Radio Repairs - Replacement SCADA Shop Supplies Small Tools Safety Equipment - Physicals Travel - Meetings - Education		.00 .00 3,227.25 1,355.65 363.78 14.88	25.46 .00 3,178.19 2,523.15 538.04 .00	.00 2,682.73 5,893.80 7,029.54 1,523.71 323.00	.00 1,844.10 2,316.59 4,462.81 2,891.94 998.16	500.00 7,500.00 2,625.00 1,500.00 2,000.00 1,202.00	.00 1,327.11 6,995.02 2,475.71 898.94 3,613.11	500.00 7,500.00 2,625.00 1,500.00 1,000.00 1,202.00	500.00 7,500.00 2,625.00 1,500.00 2,000.00 1,202.00
	Budget Transactions Level Proposed Proposed Proposed Proposed	Transaction Base CWEA Conference (placeholder) Misc Virtual Training WEF Conference (placeholder)					Number of Units 1.0000 1.0000 1.0000 1.0000	Cost Per Unit 200.00 1.00 1,000.00 1.00 Proposed Totals	Total Amount 200.00 1.00 1,000.00 1.00 \$1,202.00	
6250	Dues - Memberships - Certifica Budget Transactions Level Proposed Proposed	tion Transaction AWWA CWEA	192.00	97.50	332.00	237.50	900.00 Number of Units 1.0000 1.0000	110.50 Cost Per Unit 150.00 750.00 Proposed Totals	900.00 Total Amount 150.00 750.00 \$900.00	900.00
6310 6520 8203 8310 8425 8427	Telephone Supplies Misc Motor Rebuilds, Water Sunset Well - VFD, Pressure Tr Pump Station PLC's VFD Replacement	rans., Enclosure	79.35 30.27 .00 .00 .00	68.38 .00 .00 .00 .00	2.76 8.61 .00 .00 .00	.00 108.74 .00 .00 .00	500.00 200.00 65,000.00 .00 5,000.00 15,000.00	.00 .00 .00 3,173.87 .00 .00	500.00 200.00 .00 12,000.00 5,000.00	500.00 200.00 65,000.00 .00 .00



Account	Account Description	2020 Actual Amount	2021 Actual Amount	2022 Actual Amount	2023 Actual Amount	2024 Adopted Budget	2024 Actual Amount	2024 Estimated Amount	2025 Adopted
Fund 20	- Water Fund								
Depa	rtment 14 - Electric								
8428	Fluke Digital Oscilloscope	.00	.00	.00	.00	5,100.00	4,763.22	5,100.00	.00
8501	Fluke 1550C Insulation Tester	.00	.00	.00	.00	.00	.00	.00	6,000.00
	Department 14 - Electric Totals	\$366,582.83	\$342,546.92	\$421,860.52	\$468,492.29	\$522,672.00	\$364,102.86	\$472,034.00	\$518,508.00



Account	Account Description		2020 Actual Amount	2021 Actual Amount	2022 Actual Amount	2023 Actual Amount	2024 Adopted Budget	2024 Actual Amount	2024 Estimated Amount	2025 Adopted
Fund 20	- Water Fund									
Depar	tment 16 - Heavy Mainten	ance								
6030	Service Contracts		4,891.86	4,041.19	4,173.79	.00	4,350.00	.00	.00	4,800.00
	Budget Transactions									
	Level	Transaction					Number of Units	Cost Per Unit	Total Amount	
	Proposed	Price Increase					1.0000	300.00	300.00	
	Proposed	Thyssen Krup Elevator-S	ervice Contract (Alarm	ns are in Electrical			1.0000	4,500.00	4,500.00	
								Proposed Totals	\$4,800.00	
6041	Buildings		32,732.31	10,734.41	17,859.14	24,801.25	13,950.00	39,143.07	15,000.00	13,950.00
6042	Grounds & Maintenance		552.56	2,859.54	980.59	58.69	1,000.00	14,162.83	.00	1,000.00
8344	Admin Parking Lot Seal & St	tripe	.00	.00	.00	.00	.00	.00	10,000.00	.00
8439	HVAC Software Upgrade		.00	.00	.00	.00	20,000.00	.00	.00	.00
	Department 16 - Hea	avy Maintenance Totals	\$38,176.73	\$17,635.14	\$23,013.52	\$24,859.94	\$39,300.00	\$53,305.90	\$25,000.00	\$19,750.00



Account	Account Description	2020 Actual Amount	2021 Actual Amount	2022 Actual Amount	2023 Actual Amount	2024 Adopted Budget	2024 Actual Amount	2024 Estimated Amount	2025 Adopted
	- Water Fund	Amount	Amount	Amount	Amount	Duaget	Amount	Amount	2023 Adopted
	tment 18 - District Operations								
4101	Regular Salaries - Wages	.00	.00	.00	.00	.00	11,415.63	.00	101,597.00
4301	FICA Taxes	.00	.00	.00	.00	.00	888.56	.00	6,670.00
4302	Dental Self Insured	.00	.00	.00	.00	.00	75.35	.00	925.00
4304	Vision	.00	.00	.00	.00	.00	11.56	.00	142.00
4305	Retirement Health Savings Account	.00	.00	.00	.00	.00	156.83	.00	1,926.00
4306	Workers Compensation	.00	.00	.00	.00	.00	94.20	.00	782.00
4310	ACWA Medical Insurance	.00	.00	.00	.00	.00	704.80	.00	14,336.00
4311	Life Insurance	.00	.00	.00	.00	.00	24.31	.00	258.00
4312	Long Term Disability - Management	.00	.00	.00	.00	.00	.00	.00	586.00
4315	CalPERS Classic ER Contribution	.00	.00	.00	.00	.00	.00	.00	28,023.00
4325	CalPERS PEPRA ER Contribution	.00	.00	.00	.00	.00	821.13	.00	.00
4330	Health Savings Account Admin fee - ER Por	.00	.00	.00	.00	.00	1.44	.00	.00
4405	Contractual Services	.00	.00	.00	.00	.00	.00	.00	500.00
4610	Gasoline Expense	.00	.00	.00	.00	.00	42.47	.00	500.00
4820	Office Supplies	.00	.00	.00	.00	.00	2,267.07	.00	500.00
6030	Service Contracts	.00	.00	.00	.00	.00	.00	.00	500.00
6042	Grounds & Maintenance	.00	.00	.00	.00	.00	.00	.00	500.00
6075	Safety Equipment - Physicals	.00	.00	.00	.00	.00	.00	.00	500.00
6200	Travel - Meetings - Education	.00	.00	.00	.00	.00	32.22	.00	100.00
6250	Dues - Memberships - Certification	.00	.00	.00	.00	.00	.00	.00	100.00
6650	Regulatory Operating Permits	.00	.00	.00	.00	.00	.00	.00	1,000.00
	Department 18 - District Operations Totals	\$0.00	\$0.00	\$0.00	\$0.00	\$0.00	\$16,535.57	\$0.00	\$159,445.00





Account	Account Description	2020 Actual Amount	2021 Actual Amount	2022 Actual Amount	2023 Actual Amount	2024 Adopted Budget	2024 Actual Amount	2024 Estimated Amount	2025 Adopted
Fund 20	- Water Fund								
Depart	ment 20 - Field Operations								
4101	Regular Salaries - Wages	72,093.71	87,694.98	63,475.38	82,377.76	95,197.00	77,605.04	95,197.00	96,745.00
4301	FICA Taxes	6,132.77	5,603.99	5,954.89	1,967.75	6,347.00	5,389.02	6,347.00	6,756.00
4302	Dental Self Insured	714.95	686.10	910.50	821.93	853.00	717.92	853.00	925.00
4304	Vision	143.62	140.04	131.98	135.22	142.00	115.54	142.00	142.00
4305	Retirement Health Savings Acc	ount 1,265.24	1,354.86	1,347.87	1,415.53	1,486.00	1,344.14	1,486.00	1,787.00
4306	Workers Compensation	444.63	447.91	412.73	957.61	742.00	388.93	742.00	745.00
4310	ACWA Medical Insurance	11,561.25	11,157.70	10,230.84	9,728.05	9,660.00	8,241.12	9,660.00	10,819.00
4311	Life Insurance	212.39		223.21	237.03	240.00	216.35	250.00	258.00
4312	Long Term Disability - Manage			552.45	575.25	564.00	.00	564.00	586.00
4315	CalPERS Classic ER Contributio	-,	,	20,552.41	23,829.71	26,450.00	11,207.64	26,450.00	25,994.00
4405	Contractual Services	2,500.00	79,924.50	5,665.12	.00	1,800,500.00	2,700.00	1,800,500.00	1,800,500.00
	Comments								
	Level	Comment							
	Accounting Manager	Removed USFS Fuels Thinning 1 Yr Grant							
	Chief Financial Officer	Added USFS Fuels Thinning \$500,500 1 yr	r Grant						
	Budget Transactions								
	Level	Transaction				Number of Units	Cost Per Unit	Total Amount	
	Proposed	CTC Community Fire Fuels Thinning Grant	(vear 1 of 2)			1.0000	1,300,000.00	1,300,000.00	
	Proposed	USFS Fuels Thinning	,			1.0000	500,500.00	500,500.00	
	·	5					Proposed Totals	\$1,800,500.00	
4480	Legal-Regular	.00.	.00	.00	.00	250.00	.00	250.00	250.00
4610	Gasoline Expense	.00	265.99	1,027.25	1,168.52	500.00	594.78	660.00	500.00
4820	Office Supplies	198.51		419.43	364.44	500.00	633.55	500.00	500.00
6075	Safety Equipment - Physicals	.00	83.19	.00	.00	100.00	53.55	100.00	100.00
6200	Travel - Meetings - Education	480.75	37.28	144.25	183.82	50.00	.00	50.00	50.00
6250	Dues - Memberships - Certifica	tion .00	14.13	.00	.00	250.00	.00	250.00	300.00
	Budget Transactions								
	Level	Transaction				Number of Units	Cost Per Unit	Total Amount	
	Proposed	D4 Ticket				1.0000	150.00	150.00	
	Proposed	T2 Tcket				1.0000	150.00	150.00	
		. 2 . 6.60				2.0000	Proposed Totals	\$300.00	
6520	Supplies	33.93	16.07	10.67	26.53	100.00	.19	100.00	100.00
6650	Regulatory Operating Permits	46,272.41		96,850.09	124,118.72	123,150.00	104,572.58	123,150.00	124,050.00
3030		10,272.11	103,307.32	30,033.03	12.,110.72	123,133.00	10 1/37 2130	123,130.00	12 1,030.00
	Budget Transactions Level	Transaction				Number of Units	Cost Per Unit	Total Amount	
						1.0000	725.00		
	Proposed	CA Dept of Fee & Tax Lead Poisoning Fee				1.0000	/25.00	725.00	



Account	Account Description		2020 Actual Amount	2021 Actual Amount	2022 Actual Amount	2023 Actual Amount	2024 Adopted Budget	2024 Actual Amount	2024 Estimated Amount	2025 Adopted
	- Water Fund		Amount	Amount	Amount	Amount	Duuget	Amount	Amount	2023 Adopted
Fund 20										
Depart	ment 20 - Field Operati	ons								
	Proposed	El Dorado Co Air Quality					1.0000	10,000.00	10,000.00	
	Proposed	El Dorado Co Environme	ntal Mgmt Wells & Boo	oster Stns			1.0000	6,000.00	6,000.00	
	Proposed	Lake Valley Fire District	- Boulder Mtn Fire Stn				1.0000	6,075.00	6,075.00	
	Proposed	Misc/Escalator					1.0000	6,000.00	6,000.00	
	Proposed	SWRCB Community Water	er Fee				1.0000	61,000.00	61,000.00	
	Proposed	SWRCB Large water syst	tem fees				1.0000	11,250.00	11,250.00	
	Proposed	USFS SUP					1.0000	20,000.00	20,000.00	
	Proposed	Water Rights CDTFA					1.0000	3,000.00	3,000.00	
								Proposed Totals	\$124,050.00	
	Department 20	- Field Operations Totals	\$157,799.88	\$312,849.18	\$207,909.07	\$247,907.87	\$2,067,081.00	\$213,780.35	\$2,067,251.00	\$2,071,107.00



Account	Account Description	2020 Actual Amount	2021 Actual Amount	2022 Actual Amount	2023 Actual Amount	2024 Adopted Budget	2024 Actual Amount	2024 Estimated Amount	2025 Adopted
Account Fund 20	- Water Fund	AMOUNT	AMOUNT	Amount	AIIIOUIIL	buuget	AIIIOUIIL	Amount	2025 Adopted
	tment 24 - Underground Repair - Water								
4101	Regular Salaries - Wages	799,494.27	785,038.12	765,081.09	794,077.08	969,990.00	790,212.59	969,990.00	1,018,810.00
4102	Wages Overtime	91,288.93	61,771.99	109,591.63	103,736.46	100,000.00	51,624.65	100,000.00	100,000.00
4103	Wages Double Time	4,795.36	4,075.07	11,170.75	9,950.62	10,000.00	6,653.00	10,000.00	5,000.00
4201	Wages - Part Time	15,502.32	23,721.28	23,893.77	45,602.78	80,000.00	50,881.74	80,000.00	80,000.00
4202	Wages - Part Time Overtime	398.34	945.40	618.64	1,305.17	1,000.00	2,277.35	1,000.00	1,000.00
4301	FICA Taxes	68,150.91	62,308.27	74,558.66	68,965.92	88,816.00	68,211.39	88,816.00	92,168.00
4302	Dental Self Insured	14,199.71	12,525.95	19,148.79	16,963.96	18,765.00	15,340.38	18,765.00	20,357.00
4303	Unemployment Insurance	7,861.00	1,142.50	2,642.50	2,835.93	.00	9,353.44	3,000.00	.00
4304	Vision	2,803.59	2,603.28	2,801.43	2,785.60	3,123.00	2,466.68	3,123.00	3,123.00
4305	Retirement Health Savings Account	14,110.52	13,122.03	14,120.74	14,057.33	15,742.00	13,052.76	15,742.00	17,631.00
4306	Workers Compensation	27,896.83	25,177.54	25,806.99	59,678.92	46,004.00	23,227.46	46,004.00	47,436.00
4308	Uniforms	3,317.12	3,068.79	3,267.83	3,287.88	4,000.00	2,594.15	4,000.00	4,000.00
4309	Health Savings Account - ER Portion	3,700.00	2,400.00	3,608.31	3,838.49	4,800.00	6,100.00	4,800.00	6,100.00
4310	ACWA Medical Insurance	247,151.73	229,867.88	235,036.91	216,239.30	239,026.00	189,234.28	239,026.00	265,490.00
4311	Life Insurance	1,962.67	1,817.14	1,965.24	1,948.77	2,186.00	1,725.68	2,186.00	2,186.00
4314	Long Term Disability - Union	2,246.59	2,088.88	2,158.28	2,124.56	2,412.00	1,906.40	2,412.00	2,415.00
4315	CalPERS Classic ER Contribution	92,833.38	106,513.69	109,230.81	108,095.11	105,688.00	49,610.64	105,688.00	108,545.00
4325	CalPERS PEPRA ER Contribution	20,075.71	21,381.71	28,609.24	33,328.02	42,845.00	31,873.97	42,845.00	42,759.00
4330	Health Savings Account Admin fee - ER Por	61.95	36.19	46.94	36.92	71.00	76.36	71.00	106.00
4520	Miscellaneous Liability Claims	.00	.00	101.10	499.65	4,000.00	.00	4,000.00	4,000.00
4610	Gasoline Expense	22,010.12	17,396.64	29,470.11	25,635.05	16,000.00	11,002.21	16,500.00	16,000.00
4620	Diesel Expense	33,745.58	23,280.71	32,887.43	55,926.50	25,000.00	28,065.71	30,000.00	25,000.00
4820	Office Supplies	367.40	418.18	1,319.15	1,595.51	1,000.00	147.32	1,000.00	1,000.00
5020	Equipment Rental- Lease	.00	.00	8,865.19	12,659.74	500.00	.00	500.00	500.00
6012	Mobile Equipment	.00	.00	768.48	.00	500.00	.00	500.00	500.00
6027	Office Equipment Repair	581.76	.00	.00	.00	200.00	.00	200.00	200.00
6030	Service Contracts	.00	.22	.00	69.42	100.00	166.02	100.00	100.00
6043	Caltrans - City - County - Improvements	.00	.00	.00	37,796.00	37,000.00	2,380.62	37,000.00	37,000.00
6052	Pipe - Covers & Manholes	773,977.20	734,231.40	1,094,008.41	947,150.18	1,214,000.00	1,209,168.19	1,200,000.00	950,000.00
	Comments								

Comments

Level Comment

Accounting Manager Overall base, spoils, and hauling increases FY24 expenses ~80% through Dec 2023

Removed No Dez Flushing in FY25, \$265k. Adding back in FY26. Chief Financial Officer

Budget Transactions

Level Transaction Number of Units Cost Per Unit Total Amount Base 1.0000 350,000.00 350,000.00 Proposed



Account	Account Description		2020 Actual Amount	2021 Actual Amount	2022 Actual Amount	2023 Actual Amount	2024 Adopted Budget	2024 Actual Amount	2024 Estimated Amount	2025 Adopted
Fund 20	- Water Fund									
Depar	tment 24 - Underground Rep Proposed	air - Water Paving and Patching					1.0000	600,000.00 _ Proposed Totals	600,000.00 \$950,000.00	
6056 6071 6073	Radio Repairs - Replacement Shop Supplies Small Tools		.00 13,280.30 16,679.35	.00 11,746.28 14,841.94	.00 18,092.44 15,997.28	.00 6,138.04 16,689.86	1,000.00 9,500.00 12,000.00	.00 5,049.76 18,941.56	1,000.00 9,500.00 12,000.00	1,000.00 9,500.00 13,000.00
	Comments Level Accounting Manager	Comment Equip new Trucks with tools								
	Budget Transactions Level Proposed	Transaction Base					Number of Units 1.0000	Cost Per Unit 13,000.00 Proposed Totals	Total Amount 13,000.00 \$13,000.00	
6075 6083	Safety Equipment - Physicals Standby Accommodations		6,051.32 8,569.50	3,537.65 5,833.00	9,322.56 5,650.00	9,349.36 1,117.80	8,000.00 5,000.00	9,336.05 .00	11,000.00 5,000.00	8,000.00 5,000.00
	Comments Level Accounting Manager	Comment Potential 2-3 EE's in FY25								
6200	Travel - Meetings - Education		14,452.81	2,166.30	12,537.38	2,877.36	9,475.00	4,188.51	9,475.00	6,075.00
	Budget Transactions Level Proposed Proposed Proposed Proposed	Transaction Commercial Truck Driving Misc Training Ticket Expirations (every 2yr Water Distr Refresher Course					Number of Units 2.0000 10.0000 1.0000 5.0000	Cost Per Unit 800.00 100.00 2,000.00 295.00 Proposed Totals	Total Amount 1,600.00 1,000.00 2,000.00 1,475.00 \$6,075.00	
6250	Dues - Memberships - Certifica	tion	1,995.00	1,142.00	1,252.82	1,342.00	2,000.00	1,392.88	2,100.00	2,000.00
6310	Telephone		2,032.34	1,674.87	759.47	44.56	3,500.00	.00	3,500.00	2,000.00
6360	Propane		51.92	24.37	139.41	.00	300.00	22.47	300.00	300.00
6520	Supplies		74.84	198.91	136.34	33.02	350.00	.00	350.00	350.00
6648	Construction & Excavation Per	mit	.00	61,364.00	131,381.00	49,937.67	30,000.00	1,439.16	30,000.00	30,000.00
8303	Hydrant Project - City		.00	.00	438.23	170,794.57	.00	113,801.18	.00	.00
8305	Replace Wacker		.00	.00	.00	.00	.00	.00	5,000.00	5,000.00
8441 8442	Vacuum - Standby Truck #61 Valve Exercise Equipment		.00 .00	.00 .00	.00 .00	.00	19,000.00 15,000.00	.00 .00	19,000.00 15,000.00	.00 .00



Account	Account Description	2020 Actual Amount	2021 Actual Amount	2022 Actual Amount	2023 Actual Amount	2024 Adopted Budget	2024 Actual Amount	2024 Estimated Amount	2025 Adopted
Fund 2	20 - Water Fund								
Dep	artment 24 - Underground Repair - Water								
8443	Leak Listening Device	.00	.00	.00	.00	8,000.00	6,133.50	6,200.00	.00
	Comments								
	Level Comment								
	Chief Financial Officer FY25 moved to FY26 in	n 10yr							
8516	Line Locator	.00	.00	.00	.00	.00	.00	.00	13,000.00
8560	Hydrant Project - County	.00	.00	.00	.00	.00	4,871.47	.00	115,000.00
8905	Waterline - In House Upsizing	38,921.09	.00	.00	.00	100,000.00	.00	145,500.00	100,000.00
	Department 24 - Underground Repair - Water Totals	\$2,350,641.46	\$2,237,462.18	\$2,796,485.35	\$2,828,515.11	\$3,255,893.00	\$2,732,529.53	\$3,302,193.00	\$3,161,651.00



Account	Account Description		2020 Actual Amount	2021 Actual Amount	2022 Actual Amount	2023 Actual Amount	2024 Adopted Budget	2024 Actual Amount	2024 Estimated Amount	2025 Adopted
	- Water Fund		711100110	7 1110 1110	711104110	7 1110 01110	Daagee	7 1110 0110	7 1110 01110	2020 / 1400004
	ment 26 - Pumps									
4101	Regular Salaries - Wages		432,940.31	440,561.30	529,823.24	455,468.15	567,872.00	380,198.11	510,000.00	514,848.00
4102	Wages Overtime		26,305.01	25,156.07	21,856.33	24,662.21	32,500.00	20,377.47	32,500.00	25,000.00
4103	Wages Double Time		5,414.46	4,989.21	4,624.65	5,929.58	5,500.00	4,710.36	5,500.00	5,500.00
4201	Wages - Part Time		11,455.69	.00	.00	3,063.85	19,500.00	16,008.65	20,000.00	20,000.00
4202	Wages - Part Time Overtime		.00	.00	.00	.00	1,000.00	8.20	1,000.00	.00
4301	FICA Taxes		37,915.31	34,220.86	34,951.57	32,928.43	47,917.00	32,990.11	47,917.00	43,249.00
4302	Dental Self Insured		6,599.48	6,985.95	10,362.31	9,312.93	10,236.00	7,648.09	10,236.00	10,179.00
4303	Unemployment Insurance		2,970.51	1,084.25	1,966.09	.00	.00	.00	.00	.00
4304	Vision		1,400.54	1,447.46	1,511.73	1,533.34	1,704.00	1,230.30	1,704.00	1,562.00
4305	Retirement Health Savings Ac	count	7,048.01	7,296.02	7,619.72	7,729.18	8,587.00	6,505.06	8,587.00	8,816.00
4306	Workers Compensation		11,346.85	9,979.58	9,924.03	23,996.40	19,863.00	8,718.58	19,863.00	17,546.00
4308	Uniforms		3,061.22	1,836.17	2,998.38	2,999.33	3,350.00	1,569.46	3,350.00	3,350.00
4309	Health Savings Account - ER F	Portion	3,699.92	6,000.71	7,405.49	8,301.57	6,300.00	4,923.13	6,300.00	5,000.00
4310	ACWA Medical Insurance		124,542.17	132,045.56	130,227.13	120,211.20	130,751.00	95,353.11	130,751.00	136,904.00
4311	Life Insurance		963.47	1,023.12	1,063.72	1,078.54	1,199.00	864.56	1,199.00	1,099.00
4313	AFLAC Administrative fee - ER	R Portion	.00	.00	.00	.00	.00	5.94	.00	.00
4314	Long Term Disability - Union		1,115.50	964.67	1,185.17	1,244.51	1,313.00	.00	1,313.00	1,213.00
4315	CalPERS Classic ER Contribution	on	52,298.66	51,197.82	47,320.47	54,465.15	58,861.00	25,225.24	58,861.00	57,767.00
4325	CalPERS PEPRA ER Contribution	on	11,529.41	18,863.68	19,748.92	21,026.57	26,511.00	15,931.90	26,511.00	21,083.00
4330	Health Savings Account Admir	n fee - ER Por	47.90	70.17	89.51	95.44	106.00	61.14	106.00	71.00
4610	Gasoline Expense		10,488.82	8,313.57	14,524.27	16,635.70	9,500.00	8,454.09	9,500.00	9,500.00
4620	Diesel Expense		7,723.02	945.20	4,357.11	5,849.80	4,500.00	419.24	4,500.00	4,500.00
4630	Oil & Lubricants		56.20	.00	126.36	.00	550.00	75.00	550.00	550.00
4755	Hypochlorite		30,162.33	42,711.85	44,705.43	48,314.08	50,000.00	44,832.03	50,000.00	50,000.00
4820	Office Supplies		912.12	184.15	639.62	306.31	700.00	648.67	700.00	700.00
6012	Mobile Equipment		714.79	388.30	209.32	198.18	150.00	473.20	150.00	150.00
6041	Buildings		4,722.43	2,603.29	8,349.96	7,405.32	3,600.00	9,092.17	12,000.00	6,000.00
6042	Grounds & Maintenance		6,959.11	21,900.00	17,681.78	19,657.97	25,000.00	38,720.15	25,000.00	25,000.00
	Budget Transactions									
	Level	Transaction					Number of Units	Cost Per Unit	Total Amount	
	Proposed	Permanent Increase	- Station Work				1.0000	25,000.00	25,000.00	
	·							Proposed Totals	\$25,000.00	
6050	Wells		29,106.36	25,375.27	33,781.64	6,031.79	15,000.00	23,196.32	15,000.00	15,000.00
	Budget Transactions									
	Level	Transaction					Number of Units	Cost Per Unit	Total Amount	
	Proposed	Base					1.0000	15,000.00	15,000.00	
	·							Proposed Totals	\$15,000.00	



Account	Account Description		2020 Actual Amount	2021 Actual Amount	2022 Actual Amount	2023 Actual Amount	2024 Adopted Budget	2024 Actual Amount	2024 Estimated Amount	2025 Adopted
Fund 20	- Water Fund									
Depar 6051	rtment 26 - Pumps Pump Stations		34,937.34	22,501.94	40,523.96	30,890.97	17,000.00	10,957.37	17,000.00	17,000.00
	Budget Transactions <i>Level</i> Proposed Proposed	Transaction Annual Crane Insp, Maint & Base Budget	Certs				Number of Units 1.0000 1.0000	Cost Per Unit 3,425.00 13,575.00 Proposed Totals	Total Amount 3,425.00 13,575.00 \$17,000.00	
6054	Repair - Maintenance Water Ta	anks	20,742.04	6,777.25	21,090.66	12,105.93	15,000.00	11,178.12	15,000.00	15,000.00
	Budget Transactions <i>Level</i> Proposed	Transaction Annual Tank Cleanings					Number of Units 1.0000	Cost Per Unit 15,000.00 Proposed Totals	Total Amount 15,000.00 \$15,000.00	
6056	Radio Repairs - Replacement		.00	.00	.00	.00	275.00	.00	275.00	275.00
6060	Pressure Reducing Valves		.00	7,078.90	3,011.73	3,890.39	10,000.00	4,302.48	6,000.00	5,000.00
6071 6073	Shop Supplies Small Tools		19,955.54	16,090.16	16,965.41	14,096.11	9,000.00	11,525.08	9,000.00	9,000.00
6075	Safety Equipment - Physicals		3,435.25 8,400.10	3,349.91 3,031.87	6,772.55 6,038.97	5,076.89 5,104.36	4,050.00 5,000.00	10,070.37 3,895.35	4,050.00 5,000.00	4,050.00 5,000.00
6083	Standby Accommodations		7,427.50	7,335.00	10,181.35	11,258.00	15,000.00	6,892.50	15,000.00	15,000.00
6200	Travel - Meetings - Education		11,971.34	2,152.02	4,361.92	7,867.36	9,450.00	4,797.12	9,450.00	9,900.00
	Budget Transactions <i>Level</i> Proposed Proposed	Transaction 50% from Sewer Misc Water Trainings					Number of Units 1.0000 1.0000	Cost Per Unit 4,900.00 5,000.00 Proposed Totals	Total Amount 4,900.00 5,000.00 \$9,900.00	
6250	Dues - Memberships - Certifica	ation	968.87	765.00	1,057.21	805.00	2,000.00	270.00	2,000.00	2,000.00
	Budget Transactions <i>Level</i> Proposed Proposed	Transaction CDL Renewals (placeholder) CWEA					Number of Units 1.0000 1.0000	Cost Per Unit 25.00 1,975.00 Proposed Totals	7otal Amount 25.00 1,975.00 \$2,000.00	
6310	Telephone		2,073.63	2,039.71	3,124.51	2,337.54	2,100.00	1,401.51	2,100.00	2,100.00
6360	Propane		621.89	.00	1,041.36	.00	800.00	4,568.22	800.00	800.00
6520	Supplies		100.00	120.94	.00	.00	325.00	.00	325.00	325.00
7573	Flow Meter for Tata Booster		.00	.00	.00	.00	.00	7,679.81	.00	.00



Account	Account Description		2020 Actual Amount	2021 Actual Amount	2022 Actual Amount	2023 Actual Amount	2024 Adopted Budget	2024 Actual Amount	2024 Estimated Amount	2025 Adopted
Fund 20	- Water Fund									
	ment 26 - Pumps									
8219	Replace Arrowhead Well Medi	a	.00	.00	.00	.00	150,000.00	.00	.00	.00
	Comments									
	Level	Comment								
	Accounting Manager	Project Terminated								
8220	Misc Water Pump Rebuilds (T	BD)	.00	.00	.00	.00	50,000.00	.00	.00	50,000.00
8393	Security Measures		.00	.00	.00	.00	26,500.00	.00	26,500.00	.00
8446	Filter Plant Pump #2		.00	.00	.00	.00	6,000.00	.00	6,000.00	.00
8447	S.U.T. Spare Blower Unit		.00	.00	.00	.00	12,000.00	.00	12,000.00	.00
8448	Replace Boulder Mtn. Booster	#1 Pump	.00	.00	.00	.00	15,000.00	.00	15,000.00	.00
8449	Flagpole Tank #2 Mixer Syste	m	.00	.00	.00	.00	11,000.00	.00	11,000.00	.00
8450	Forest Mtn. Tank Mixer System	n	.00	.00	.00	.00	11,000.00	.00	11,000.00	.00
8451	Iroquois Tank #1 Mixer Syste	m	.00	.00	.00	.00	11,000.00	.00	11,000.00	.00
8452	Iroquois Tank #2 Mixer Syste	m	.00	.00	.00	.00	11,000.00	.00	11,000.00	.00
8453	Replace Elks Club Well Pump/	Motor	.00	.00	.00	.00	80,000.00	.00	.00	.00
	Comments									
	Level	Comment								
	Chief Financial Officer	Remove from Budget. Pus	shed out.							
8454	S.U.T. Epoxy Coated Pipe		.00	.00	.00	.00	25,000.00	.00	25,000.00	.00
	Comments									
	Level	Comment								
	Chief Financial Officer	Allocated to Engineering								
8455	Flagpole Booster Flow Control	Valve	.00	.00	.00	.00	12,000.00	.00	12,000.00	.00
	Departmen	t 26 - Pumps Totals	\$942,133.10	\$917,386.93	\$1,071,223.58	\$971,878.08	\$1,562,570.00	\$825,778.21	\$1,229,598.00	\$1,120,037.00





4101 Regular S 4102 Wages O 4103 Wages D 4201 Wages - 4301 FICA Tax 4302 Dental S 4304 Vision 4305 Retireme 4306 Workers 4308 Uniforms 4309 Health S	- Equipment Repair Salaries - Wages Overtime Oouble Time Part Time xxes self Insured ent Health Savings Account Compensation s Savings Account - ER Portion ledical Insurance	111,478.19 6,871.25 823.50 .00 9,837.65 1,875.98 387.44 1,949.74 3,200.18 509.42 1,290.49	130,175.05 5,903.84 828.00 .00 10,561.79 1,923.70 397.97 2,006.02 3,129.92 184.26	145,061.85 8,968.76 915.09 .00 10,745.30 2,779.83 404.27 2,038.08 3,134.53	144,653.64 3,729.85 1,397.28 .00 9,922.81 2,496.62 410.97 2,071.50	155,561.00 10,000.00 150.00 9,000.00 13,365.00 2,559.00 426.00	129,149.13 2,438.83 702.00 .00 10,430.87 2,169.43 349.24	155,561.00 10,000.00 150.00 .00 13,365.00 2,559.00 426.00	169,533.00 4,500.00 250.00 9,000.00 14,021.00 2,776.00 426.00
4101 Regular S 4102 Wages O 4103 Wages D 4201 Wages - 4301 FICA Tax 4302 Dental S 4304 Vision 4305 Retireme 4306 Workers 4308 Uniforms 4309 Health S 4310 ACWA M	Salaries - Wages Overtime Oouble Time Part Time xes self Insured ent Health Savings Account Compensation selavings Account - ER Portion dedical Insurance	6,871.25 823.50 .00 9,837.65 1,875.98 387.44 1,949.74 3,200.18 509.42	5,903.84 828.00 .00 10,561.79 1,923.70 397.97 2,006.02 3,129.92	8,968.76 915.09 .00 10,745.30 2,779.83 404.27 2,038.08	3,729.85 1,397.28 .00 9,922.81 2,496.62 410.97	10,000.00 150.00 9,000.00 13,365.00 2,559.00	2,438.83 702.00 .00 10,430.87 2,169.43	10,000.00 150.00 .00 13,365.00 2,559.00	4,500.00 250.00 9,000.00 14,021.00 2,776.00
4102 Wages O 4103 Wages D 4201 Wages - 4301 FICA Tax 4302 Dental Sc 4304 Vision 4305 Retireme 4306 Workers 4308 Uniforms 4309 Health Sc 4310 ACWA Mo	Overtime Double Time Part Time Exes Self Insured ent Health Savings Account Compensation Selvings Account - ER Portion Redical Insurance	6,871.25 823.50 .00 9,837.65 1,875.98 387.44 1,949.74 3,200.18 509.42	5,903.84 828.00 .00 10,561.79 1,923.70 397.97 2,006.02 3,129.92	8,968.76 915.09 .00 10,745.30 2,779.83 404.27 2,038.08	3,729.85 1,397.28 .00 9,922.81 2,496.62 410.97	10,000.00 150.00 9,000.00 13,365.00 2,559.00	2,438.83 702.00 .00 10,430.87 2,169.43	10,000.00 150.00 .00 13,365.00 2,559.00	4,500.00 250.00 9,000.00 14,021.00 2,776.00
4103 Wages D 4201 Wages - 4301 FICA Tax 4302 Dental Sc 4304 Vision 4305 Retireme 4306 Workers 4308 Uniforms 4309 Health Sc 4310 ACWA Mo	Double Time Part Time xes xelf Insured ent Health Savings Account Compensation s Savings Account - ER Portion dedical Insurance	823.50 .00 9,837.65 1,875.98 387.44 1,949.74 3,200.18 509.42	828.00 .00 10,561.79 1,923.70 397.97 2,006.02 3,129.92	915.09 .00 10,745.30 2,779.83 404.27 2,038.08	1,397.28 .00 9,922.81 2,496.62 410.97	150.00 9,000.00 13,365.00 2,559.00	702.00 .00 10,430.87 2,169.43	150.00 .00 13,365.00 2,559.00	250.00 9,000.00 14,021.00 2,776.00
4201 Wages - 4301 FICA Tax 4302 Dental So 4304 Vision 4305 Retireme 4306 Workers 4308 Uniforms 4309 Health So 4310 ACWA Mo	Part Time xes ielf Insured ent Health Savings Account Compensation s iavings Account - ER Portion ledical Insurance	.00 9,837.65 1,875.98 387.44 1,949.74 3,200.18 509.42	.00 10,561.79 1,923.70 397.97 2,006.02 3,129.92	.00 10,745.30 2,779.83 404.27 2,038.08	.00 9,922.81 2,496.62 410.97	9,000.00 13,365.00 2,559.00	.00 10,430.87 2,169.43	.00 13,365.00 2,559.00	9,000.00 14,021.00 2,776.00
4301 FICA Tax 4302 Dental So 4304 Vision 4305 Retireme 4306 Workers 4308 Uniforms 4309 Health So 4310 ACWA Mo	xes ielf Insured ent Health Savings Account Compensation s iavings Account - ER Portion ledical Insurance	9,837.65 1,875.98 387.44 1,949.74 3,200.18 509.42	10,561.79 1,923.70 397.97 2,006.02 3,129.92	10,745.30 2,779.83 404.27 2,038.08	9,922.81 2,496.62 410.97	13,365.00 2,559.00	10,430.87 2,169.43	13,365.00 2,559.00	14,021.00 2,776.00
4302 Dental Sc 4304 Vision 4305 Retireme 4306 Workers 4308 Uniforms 4309 Health Sc 4310 ACWA Mo	ent Health Savings Account Compensation Savings Account - ER Portion Redical Insurance	1,875.98 387.44 1,949.74 3,200.18 509.42	1,923.70 397.97 2,006.02 3,129.92	2,779.83 404.27 2,038.08	2,496.62 410.97	2,559.00	2,169.43	2,559.00	2,776.00
4304 Vision 4305 Retireme 4306 Workers 4308 Uniforms 4309 Health Sa 4310 ACWA Ma	ent Health Savings Account Compensation s savings Account - ER Portion ledical Insurance	387.44 1,949.74 3,200.18 509.42	397.97 2,006.02 3,129.92	404.27 2,038.08	410.97	•			•
4305 Retireme 4306 Workers 4308 Uniforms 4309 Health St 4310 ACWA Mo	Compensation s savings Account - ER Portion ledical Insurance	1,949.74 3,200.18 509.42	2,006.02 3,129.92	2,038.08		426.00	349.24	426.00	426.00
4306 Workers 4308 Uniforms 4309 Health St 4310 ACWA Mo	Compensation s savings Account - ER Portion ledical Insurance	3,200.18 509.42	3,129.92	•	2,071.50			0.00	120.00
4308 Uniforms 4309 Health Sa 4310 ACWA Me	s Gavings Account - ER Portion Hedical Insurance	509.42		3 134 53		2,147.00	1,844.72	2,147.00	2,404.00
4309 Health Sa 4310 ACWA Me	avings Account - ER Portion ledical Insurance		184.26	3,13 1.33	7,274.84	5,534.00	2,788.38	5,534.00	5,791.00
4310 ACWA M	ledical Insurance	1,290.49		501.97	503.83	650.00	116.19	650.00	650.00
			1,283.50	1,284.32	1,149.74	1,300.00	1,280.93	1,300.00	1,300.00
4311 Life Insu	ırance	32,297.21	32,997.02	32,681.77	30,838.53	30,943.00	25,935.39	30,943.00	34,656.00
		268.72	276.06	280.46	285.01	295.00	242.16	295.00	295.00
4314 Long Ter	rm Disability - Union	327.81	276.00	331.20	331.20	331.00	.00	331.00	331.00
4315 CalPERS	Classic ER Contribution	18,819.72	22,733.29	26,273.84	31,429.85	32,044.00	13,871.84	32,044.00	31,490.00
4325 CalPERS	PEPRA ER Contribution	1,974.37	2,526.19	2,816.02	2,967.92	3,353.00	2,810.70	3,353.00	3,587.00
4330 Health Sa	Savings Account Admin fee - ER Por	16.05	16.68	16.60	16.85	18.00	14.50	18.00	18.00
4405 Contracti	cual Services	.00	.00	.00	.00	.00	50.00	.00	.00
4610 Gasoline	e Expense	1,522.34	1,085.29	2,112.81	2,155.29	1,000.00	643.07	1,000.00	1,000.00
4620 Diesel Ex	•	645.69	750.82	2,386.58	7,839.28	1,000.00	811.77	1,000.00	1,000.00
4630 Oil & Lub	•	3,027.89	2,351.28	5,832.73	2,428.64	4,500.00	4,596.33	5,000.00	4,500.00
4820 Office Su	upplies	294.97	32.10	34.77	314.99	2,500.00	46.39	2,500.00	2,500.00
Budge	et Transactions								
Leve	rel Transaction					Number of Units	Cost Per Unit	Total Amount	
Prop	posed 50% from Se	wer				1.0000	2,500.00	2,500.00	
							Proposed Totals	\$2,500.00	
6011 Automoti	tive	42,884.20	39,396.28	86,491.95	73,597.04	33,800.00	79,014.39	45,000.00	33,800.00
6012 Mobile Ed	quipment	286.40	.00	.00	.00	250.00	.00	250.00	250.00
6013 Generato	ors	3,299.34	1,432.42	11,902.77	4,419.42	8,000.00	1,725.25	8,000.00	8,000.00
Budge	et Transactions								
Leve	rel Transaction					Number of Units	Cost Per Unit	Total Amount	
Prop	posed Cashman Ren	ital (50% Sewer)				1.0000	8,000.00	8,000.00	
		(, , , , , ,					Proposed Totals	\$8,000.00	
6030 Service C	Contracts	8,507.73	8,732.82	12,410.64	14,833.56	10,600.00	8,718.74	15,000.00	12,700.00
Comm	nents								
Leve	rel Comment								
Acco	ounting Manager New Reportin	g Requirements Contracted Out							





Account	Account Description		2020 Actual Amount	2021 Actual Amount	2022 Actual Amount	2023 Actual Amount	2024 Adopted Budget	2024 Actual Amount	2024 Estimated Amount	2025 Adopted
Fund 20) - Water Fund									
Depa	rtment 28 - Equipment Repair									
	Budget Transactions <i>Level</i> Proposed	Transaction Details in Sewer					Number of Units 1.0000	Cost Per Unit 12,700.00 Proposed Totals	Total Amount 12,700.00 \$12,700.00	
6071	Shop Supplies		6,406.33	2,862.70	6,441.10	5,231.43	4,000.00	5,883.82	5,000.00	4,000.00
6073	Small Tools		805.00	482.05	2,273.38	3,206.69	1,500.00	2,765.10	1,800.00	1,500.00
6075	Safety Equipment - Physicals		375.58	228.47	435.74	314.73	600.00	94.00	600.00	600.00
6200	Travel - Meetings - Education		154.77	355.84	132.69	86.34	1,050.00	80.52	1,050.00	1,050.00
	Budget Transactions									
	Level	Transaction					Number of Units	Cost Per Unit	Total Amount	
	Proposed	50% from Sewer					1.0000	1,050.00	1,050.00	
	, p							Proposed Totals	\$1,050.00	
6250	Dues - Memberships - Certifica	tion	.00	.00	.00	.00	200.00	.00	200.00	200.00
6520	Supplies		24.20	198.35	502.95	.00	300.00	.00	300.00	300.00
7562	Fork Attachment Truck #55		.00	.00	.00	.00	.00	9,634.72	.00	.0
8142	Replace Truck 17		.00	.00	.00	.00	.00	.00	60,000.00	.0
8148	Replace Engine/Transmission		.00	.00	.00	.00	10,000.00	.00	10,000.00	.00
8242	Replace Engine/Transmission		.00	.00	5,351.10	.00	7,400.00	.00	.00	7,600.0
8243	Eq Repair Shop Improvements		.00	.00	10,396.41	13,344.41	.00	.00	8,304.00	20,000.0
8387	Replace Backhoe #47		.00	.00	.00	178,839.63	.00	15,294.05	1,160.00	.00
8388	Replace Truck Asset Mgmt Spe	ecialist	.00	.00	.00	36,185.46	.00	.00	13,815.00	.0
8389	Replace Truck 46		.00	.00	.00	.00	.00	.00	33,000.00	7,000.0
8390	Replace Truck 33		.00	.00	.00	.00	15,000.00	.00	60,000.00	.00
8391	Replace Truck 37		.00	.00	.00	36,163.71	.00	.00	.00	50,000.00
	Comments Level Chief Financial Officer	Comment FY25 for different vehicle								
8392	New IT Truck		.00	.00	.00	.00	.00	45,395.57	30,000.00	.00
8458	Replace Water Service Truck #	77	.00	.00	.00	.00	50,000.00	.00	50,000.00	109,000.00
8459	Replace Backhoe #48		.00	.00	.00	.00	130,000.00	.00	130,000.00	.0
8525	New Flat Bed Truck #77 - URV	V	.00	.00	.00	.00	.00	.00	.00	20,000.00
8526	Replace Truck #43 - URW		.00	.00	.00	.00	.00	.00	.00	40,000.00
8527	Replace Truck #61 - URW		.00	.00	.00	.00	.00	.00	.00	100,000.00
	Comments									
	Level	Comment								
	Accounting Manager	Includes Snow Plow and V	acuum							



	2020 Actual	2021 Actual	2022 Actual	2023 Actual	2024 Adopted	2024 Actual	2024 Estimated	
Account Account Description	Amount	Amount	Amount	Amount	Budget	Amount	Amount	2025 Adopted
Fund 20 - Water Fund								
Department 28 - Equipment Repair								
8528 Replace Vehicle #5 - Purchasing	.00	.00	.00	.00	.00	.00	.00	35,000.00
Department 28 - Equipment Repair Totals	\$260,162.16	\$273,127.71	\$384,939.51	\$618,441.06	\$549,376.00	\$368,898.03	\$741,655.00	\$741,028.00





A	Assemb Description	2020 Actual	2021 Actual	2022 Actual	2023 Actual	2024 Adopted	2024 Actual	2024 Estimated	2025 Adams
Account	Account Description	Amount	Amount	Amount	Amount	Budget	Amount	Amount	2025 Adopted
	- Water Fund								
Depar 4101	tment 30 - Engineering Regular Salaries - Wages	890,879.00	1,025,433.56	814,252.94	731,397.81	1,117,378.00	757,471.96	1,117,378.00	1,093,101.00
		,		•	•		,		
4102	Wages Overtime	44,232.17	29,638.74	21,633.42	35,301.30	37,500.00	66,671.16	70,000.00	70,000.00
4103	Wages Double Time	.00	.00	.00	.00	500.00	.00	500.00	500.00
4110	Moving Expense Reimbursement	1,141.20	.00	.00	1,417.18	.00	.00	.00	.00
4201	Wages - Part Time	.00	.00	3,298.92	2,242.07	12,500.00	12,252.14	12,500.00	35,000.00
4202	Wages - Part Time Overtime	.00	.00	.00	.00	.00	1,135.68	1,200.00	500.00
4301	FICA Taxes	63,677.95	69,702.50	51,868.60	48,136.46	86,068.00	62,563.37	86,068.00	88,725.00
4302	Dental Self Insured	10,051.13	10,124.00	11,985.19	8,986.30	13,647.00	10,055.99	13,647.00	13,880.00
4304	Vision	1,964.16	2,016.31	1,766.22	1,464.39	2,271.00	1,622.69	2,271.00	2,129.00
4305	Retirement Health Savings Account	13,907.30	14,537.40	12,611.03	18,716.22	16,374.00	12,720.01	16,374.00	18,136.00
4306	Workers Compensation	6,741.61	6,435.64	4,999.37	11,015.39	10,199.00	5,600.03	10,199.00	10,507.00
4308	Uniforms	439.48	176.03	350.14	441.01	300.00	452.84	300.00	400.00
4309	Health Savings Account - ER Portion	7,942.51	8,928.01	8,015.77	5,991.27	6,850.00	7,481.87	6,850.00	8,700.00
4310	ACWA Medical Insurance	165,538.49	155,072.31	126,982.56	103,409.82	157,436.00	101,394.77	157,436.00	152,929.00
4311	Life Insurance	2,171.44	2,283.83	1,941.29	1,700.30	2,598.00	1,906.45	2,598.00	2,517.00
4312	Long Term Disability - Management	3,179.64	3,018.75	3,232.90	3,511.28	3,979.00	.00	3,979.00	3,940.00
4313	AFLAC Administrative fee - ER Portion	17.41	18.23	15.86	19.42	25.00	19.06	25.00	25.00
4314	Long Term Disability - Union	779.65	679.63	763.60	713.55	994.00	.00	994.00	883.00
4315	CalPERS Classic ER Contribution	108,428.00	112,540.92	94,208.25	81,386.67	113,606.00	27,522.69	90,000.00	89,513.00
4325	CalPERS PEPRA ER Contribution	21,093.58	32,796.45	30,183.99	29,557.23	51,897.00	41,749.96	55,000.00	54,851.00
4330	Health Savings Account Admin fee - ER Por	111.39	143.80	138.08	82.41	106.00	98.37	106.00	106.00
4405	Contractual Services	308,192.71	313,588.03	267,620.83	200,942.96	233,026.00	224,295.87	233,026.00	268,002.00
	Comments								

Level	Comment			
Base Accounting Manager	Removed 1x Cathodic Protection Systems \$30,000 Removed 1x CMMS Tech Review \$35,000 Removed 1x Water Crossings Assessment \$52,000 Added 1x Cathodic Protection Systems \$100k Removed Blue Ribbon \$35k Added Ongoing CAD Services \$40k			
Budget Transactions				
Level	Transaction	Number of Units	Cost Per Unit	Total Amount
Proposed	1x Cathodic Protection Systems	1.0000	100,000.00	100,000.00
Proposed	CAD Services	1.0000	40,000.00	40,000.00
Proposed	CivicSparks Fellow	1.0000	15,000.00	15,000.00
Proposed	Contracts Admin Support	1.0000	13,000.00	13,000.00
Proposed	GIS/AM Support Arete	1.0000	30,000.00	30,000.00
Proposed	Scanning	1.0000	20,000.00	20,000.00
Proposed	TK Supply Assessment (placeholder)	1.0000	1.00	1.00



Account	Account Description		Actual Amount	2021 Actual Amount	2022 Actual Amount	2023 Actual Amount	2024 Adopted Budget	2024 Actual Amount	2024 Estimated Amount	2025 Adopted
Fund 20	- Water Fund									
Depa	rtment 30 - Engineering Proposed Proposed	Water Rights - KJ (placeholder) Water System Planning/Modeling ((Carollo)				1.0000 1.0000	1.00 50,000.00 Proposed Totals	1.00 50,000.00 \$268,002.00	
4420	Mapping		.00	.00	.00	.00	2,500.00	240.00	2,500.00	2,500.00
4475	Legal-Special Projects	244	,614.16	163,023.57	277,730.90	40,433.65	31,000.00	50,845.00	31,000.00	31,000.00
	Budget Transactions Level Proposed Proposed	Transaction BBK BHFS					Number of Units 1.0000 1.0000	Cost Per Unit 1.00 1.00 Proposed Totals	Total Amount 1.00 1.00 \$2.00	
4480	Legal-Regular	9	,249.65	9,372.20	3,685.30	8,005.89	2,500.00	8,765.22	2,500.00	2,500.00
4610	Gasoline Expense		, ,120.40	3,247.66	5,310.91	6,416.14	5,300.00	4,584.85	5,300.00	5,300.00
4810	Postage Expenses		.00	.00	.00	.00	175.00	.00	175.00	175.00
4820	Office Supplies	5	,485.52	3,800.95	3,086.90	4,347.52	6,050.00	5,327.79	6,050.00	6,050.00
4830	Subscription Expense		.00	.00	54.00	54.00	100.00	49.99	100.00	100.00
4930	Ads-Legal Notices	2	,033.66	.00	907.85	.00	125.00	.00	125.00	125.00
6027	Office Equipment Repair		240.27	.00	.00	.00	1,000.00	.00	1,000.00	1,000.00
6030	Service Contracts	3	,604.07	4,094.14	4,633.14	4,470.83	3,215.00	4,484.43	3,215.00	3,215.00
	Budget Transactions <i>Level</i> Proposed Proposed	Transaction NIGP 5 digit commodity code Planet Bids					Number of Units 1.0000 1.0000	Cost Per Unit 275.00 2,940.00 Proposed Totals	Total Amount 275.00 2,940.00 \$3,215.00	
6045	Water Meters & Parts		.00	.00	.00	20,958.05	50,001.00	13,151.70	50,001.00	50,001.00
	Budget Transactions Level Proposed Proposed	Transaction Meters Calibration Expense Production Meter Testing					Number of Units 1.0000 1.0000	Cost Per Unit 1.00 50,000.00 Proposed Totals	Total Amount 1.00 50,000.00 \$50,001.00	
6050	Wells	176	,219.99	63,788.77	35,097.43	143,344.70	100,002.00	57,809.83	100,002.00	167,502.00
	Comments									
	Level	Comment								
	Accounting Manager	\$160k EDWA Grant Offset								



Account	Account Description	:	2020 Actual Amount	2021 Actual Amount	2022 Actual Amount	2023 Actual Amount	2024 Adopted Budget	2024 Actual Amount	2024 Estimated Amount	2025 Adopted
Fund 20	- Water Fund									
Depar	tment 30 - Engineering									
	Budget Transactions Level Proposed Proposed Proposed Proposed Proposed	Transaction EDWA Grant Groundwater Management Pla Urban Water Management Pla Well Testing - Management T	an (placeholder)				Number of Units 1.0000 1.0000 1.0000 1.0000	Cost Per Unit 160,000.00 1.00 1.00 7,500.00 Proposed Totals	Total Amount 160,000.00 1.00 1.00 7,500.00 \$167,502.00	
6052	Pipe - Covers & Manholes		.00	.00	.00	30,342.00	70,000.00	32,990.00	70,000.00	70,000.00
	Budget Transactions Level Proposed Proposed	Transaction AI Tool (Baseform) Leak Detection					Number of Units 1.0000 1.0000	Cost Per Unit 30,000.00 40,000.00 Proposed Totals	Total Amount 30,000.00 40,000.00 \$70,000.00	
6066	SCADA		.00	.00	.00	.00	11,000.00	.00	11,000.00	10,000.00
6071	Shop Supplies		1,287.24	4,808.87	1,636.55	3,014.87	2,500.00	1,489.25	2,500.00	2,500.00
	Budget Transactions Level Proposed Proposed	Transaction Misc Expenses Nuke gauge expenses					Number of Units 1.0000 1.0000	Cost Per Unit 500.00 2,000.00 Proposed Totals	Total Amount 500.00 2,000.00 \$2,500.00	
6075	Safety Equipment - Physicals		252.00	853.76	318.33	2,155.35	1,500.00	765.79	1,500.00	1,500.00
6200	Travel - Meetings - Education		16,109.45	2,610.39	3,265.38	8,996.54	17,000.00	11,656.13	17,000.00	17,000.00
	Budget Transactions Level Proposed Proposed	Transaction Autocad Training (4 EE's) See Sewer for Detail					Number of Units 1.0000 1.0000	Cost Per Unit 1.00 1.00 Proposed Totals	Total Amount 1.00 1.00 \$2.00	
6250	Dues - Memberships - Certifica	tion	7,104.13	6,492.00	7,639.50	8,365.00	8,000.00	8,595.25	8,000.00	8,000.00
	Budget Transactions Level Proposed Proposed Proposed Proposed Proposed	Transaction 50% from sewer Autocad Licenses Base Groundwater Resources Assoc	c (Bergsohn)				Number of Units 1.0000 1.0000 1.0000 1.0000	Cost Per Unit 6,000.00 1.00 1,900.00 100.00 Proposed Totals	Total Amount 6,000.00 1.00 1,900.00 100.00 \$8,001.00	



Account	Account Description		2020 Actual Amount	2021 Actual Amount	2022 Actual Amount	2023 Actual Amount	2024 Adopted Budget	2024 Actual Amount	2024 Estimated Amount	2025 Adopted
Fund 20	- Water Fund									
Depart	tment 30 - Engineering									
6310	Telephone		1,463.73	1,235.99	388.26	20.43	2,500.00	41.77	2,500.00	2,500.00
6520	Supplies		227.55	56.36	26.33	115.90	625.00	.00	625.00	625.00
6650	Regulatory Operating Permit	S	3,719.50	5,577.88	3,719.50	3,719.50	3,375.00	10,772.50	3,375.00	3,375.00
	Budget Transactions									
	Level	Transaction					Number of Units	Cost Per Unit	Total Amount	
	Proposed	CA DEPT PUBLIC HEA	ALTH RADIOACTIVE MAT	L LIC FEE			1.0000	1,563.50	1,564.00	
	Proposed	TRPA MOU ANNUAL I	FEE				1.0000	1,811.50	1,812.00	
								Proposed Totals	\$3,376.00	
7004	Valve & Hydrant Replacemer	its	.00	.00	.00	282,175.33	360,000.00	144,533.11	792,825.00	.00
7007	Herbert Walkup Waterline Ph	ase 1	.00	97,681.93	119,521.11	2,266.25	.00	1,093.46	370.00	.00
7008	Angora Tank Coating		.00	.00	65,268.64	.00	.00	.00	.00	.00
7009	Paloma Well Rehabilitation 2	021	.00	7,782.98	173,848.22	172,579.96	.00	51,250.43	237,255.00	.00
7015	Forest Mountain Tank Coatin	g	.00	.00	2,282.65	32,457.45	.00	80,824.88	81,000.00	.00
7022	Keller Heavenly Water System	n Improvement	115,596.59	397,803.50	1,570,318.84	1,341,270.48	1,068,000.00	2,233,572.11	3,292,150.00	.00
7053	Waterline - Rocky Point Phas	e 2	223,834.25	1,202,496.05	.00	.00	.00	.00	.00	.00
7060	Replace PRV, Susquehana		8,030.56	51.25	216,833.70	26,029.44	.00	.00	.00	.00
7061	Replace PRV, Price Road		8,080.57	3,774.29	123,266.24	30,582.15	.00	.00	.00	.00
7065	PRV, Rocky Point		64,179.60	197,817.54	.00	.00	.00	.00	.00	.00
7075	Lookout Tank Coating		.00	.00	.00	23,126.02	.00	.00	5,874.00	.00
7076	Iroquois Tank 1 Coating		.00	.00	.00	36,608.01	.00	.00	5,392.00	.00
7077	Flagpole Tank 2 Coating		.00	.00	.00	265.97	172,000.00	282,340.13	272,000.00	.00
7083	Fire Hose/Fittings		.00	.00	41,717.71	.00	.00	.00	.00	.00
7084	Lookout Tank Access Road		.00	.00	18,674.13	3,776.25	319,000.00	.00	563,224.00	.00
7085	Keller Booster Station Improv	vements	.00	.00	4,699.71	.00	.00	.00	.00	.00
7086	Ham Ln Waterline Repl		.00	.00	.00	14,750.00	.00	269,130.00	435,250.00	.00
7088	Meter Combo's		.00	.00	.00	.00	.00	568.22	7,500.00	.00
7090	Storm Drain Relocates		.00	.00	.00	.00	.00	160,768.66	150,000.00	.00
7520	Bijou #1 Waterline Replacem	nent	.00	.00	9,835.81	114,614.20	.00	18,025.00	35,386.00	.00
7521	Lake Tahoe Blvd Waterline R	eplacement	.00	.00	3,957.35	30,298.75	.00	6,417.50	4,444.00	.00
7530	Arrowhead Tank Control Buil	ding	.00	.00	4,525.72	10,819.23	.00	.00	.00	.00
7544	Crest Road Blow-Off Valve		.00	.00	5,460.03	.00	.00	.00	.00	.00
7545	Seneca Hydrant Repairs		.00	.00	11,000.00	.00	.00	.00	.00	.00
7547	Apache Hydrant Repairs		.00	.00	11,000.00	.00	.00	.00	.00	.00
7557	Heavenly Meter Changeout		.00	.00	.00	22,435.00	.00	.00	.00	.00
7805	PRV, Washoan-Acoma		.00	.00	.00	.00	247,000.00	9,875.00	368,000.00	.00
8093	Meters Phase 5B		354,858.14	1,775,230.22	.00	.00	.00	.00	.00	.00
8094	Waterline, Bowers		822.29	.00	832,840.75	1,505,670.83	.00	.00	.00	.00
8098	Waterline, Black Bart		794.30	.00	.00	844,389.24	2,669,000.00	2,999,270.94	2,920,316.00	.00



Account	Account Description	2020 Actual Amount	2021 Actual Amount	2022 Actual Amount	2023 Actual Amount	2024 Adopted Budget	2024 Actual Amount	2024 Estimated Amount	2025 Adopted
Fund 20	- Water Fund					-			
Depart	tment 30 - Engineering								
8099	Rocky Point 1 Waterline	844.29	100,551.44	1,466,391.87	66,244.10	.00	.00	66,546.00	.00
8155	Water Field Communication Upgrades Phase 2	.00	.00	.00	147,495.58	.00	67,981.79	112,433.00	.00
8157	Waterline, Upper Truckee River Crossing Tahoe Paradise Park	.00	.00	.00	.00	.00	.00	52,000.00	.00
8158	Tanks Backup Power	.00	5,498.22	82,370.00	826,096.71	.00	66,033.65	31,000.00	.00
8222	Misc Water Projects (TBD)	.00	.00	.00	.00	500,000.00	.00	.00	500,000.00
8266	Admin Building HVAC Upgrades	.00	.00	.00	.00	.00	.00	31,000.00	.00
8279	Meter Installations Final Phase	.00	13,440.67	187,837.10	498,311.79	.00	40,334.53	256,851.00	707,000.00
8280	Cornelian Waterline Replacement	.00	56,187.25	11,295.00	6,342.31	.00	.00	58,363.00	.00
8281	Bijou #2 & #3 Waterline Replacement	.00	.00	1,466,715.28	542,810.98	.00	.00	.00	.00
8282	Apache Ave Waterline Improvements	.00	.00	3,957.35	6,628.75	.00	.00	344,774.00	856,000.00
8283	Pioneer Tr Waterline Golden Bear to Pine Valley	.00	.00	79,748.60	.00	.00	.00	.00	1,695,000.00
8284	Water Field Communication Upgrades Phase 3	.00	.00	.00	.00	160,000.00	9,557.21	310,000.00	.00
8285	Elks Club Well Pump/Motor Replacement	.00	.00	.00	.00	.00	.00	258,000.00	.00
8365	Glenwood Rancho WL	.00	.00	.00	56,550.00	.00	51.50	10,450.00	.00
8366	Tahoe Mtn WL	.00	.00	.00	20,595.00	.00	2,301.50	9,405.00	.00
8367	Park Ave #1 WL	.00	.00	.00	.00	.00	52.50	25,000.00	.00
8368	Pioneer Tr WL Impr Larch to Ski Run	.00	.00	.00	.00	.00	20,250.00	123,000.00	261,000.00
8369	Keller BS Generator	.00	.00	5,000.00	66,079.49	.00	1,111.87	130,921.00	.00
8370	Paloma Well Generator	.00	.00	5,000.00	2,702.39	.00	127,479.39	194,298.00	.00
8371	Al Tahoe Well Rehab	.00	.00	50,180.73	70,118.77	229,000.00	50,937.96	380,881.00	410,000.00
8372	Al Tahoe/Bayview Backup Power	.00	.00	17,047.66	136,906.47	266,000.00	338,680.92	387,094.00	440,000.00
8373	Bayview Well VFD & Controls Upgrade	.00	.00	.00	.00	.00	.00	132,000.00	.00
8374	Angora Creek Waterline	.00	.00	.00	20,955.00	.00	13,870.00	15,258.00	.00
8375	Clearview MT Meadow Waterline	.00	.00	.00	13,915.00	.00	18,047.50	15,700.00	.00
8376	View Circle WL Repair & Paving	.00	.00	.00	333,318.45	.00	.00	.00	.00
8378	Pioneer Tr/Cold Crk Ct WL Abandonment	.00	.00	.00	194,929.59	.00	.00	.00	.00
8466	Cathodic Protection on Water Services	.00	.00	.00	.00	54,000.00	.00	54,000.00	.00
8467	Regina/Donner Waterline	.00	.00	.00	.00	22,000.00	.00	22,000.00	.00
8468	Replace Needle Peak #5 PRV	.00	.00	.00	.00	11,000.00	.00	11,000.00	.00
8469	Bakersfield Pump/Motor Replacement	.00	.00	.00	.00	383,000.00	.00	383,000.00	.00
8481	SUT Well and Motor Casing	.00	.00	.00	.00	150,000.00	19,731.85	150,000.00	186,000.00
8482	Echo View Tank Coatings	.00	.00	.00	177.91	37,000.00	112,149.28	113,000.00	.00
8483	Iroquois No. 2 Tank Coatings	.00	.00	.00	265.98	156,000.00	308,349.41	308,000.00	.00
8484	Gardner No. 2 Tank Coatings	.00	.00	.00	130.91	37,000.00	34.44	37,000.00	82,000.00
8485	Herbert Walkup Waterline	.00	.00	.00	.00	1,389,000.00	338,750.59	1,389,000.00	3,127,000.00
8546	AMI Tower Replacement	.00	.00	.00	.00	.00	.00	.00	29,000.00
8547	Lead Service Lines Program	.00	.00	.00	.00	.00	.00	.00	100,000.00
8548	Gardner Mountain #2/4 Waterline	.00	.00	.00	.00	.00	.00	.00	52,000.00



		2020 Actual	2021 Actual	2022 Actual	2023 Actual	2024 Adopted	2024 Actual	2024 Estimated	
Account	Account Description	Amount	Amount	Amount	Amount	Budget	Amount	Amount	2025 Adopted
Fund 20	- Water Fund								
Depar	tment 30 - Engineering								
8549	Wildwood #3/5 (+PRV) Waterline	.00	.00	.00	.00	.00	.00	.00	52,000.00
8550	Dead End Improvement Program	.00	.00	.00	.00	.00	.00	.00	52,000.00
8551	Dual Main Elimination Program	.00	.00	.00	.00	.00	.00	.00	52,000.00
8552	Upper Montgomery Booster/Fire Pump/Waterline	.00	.00	.00	.00	.00	.00	.00	116,000.00
8553	H Street Zone Booster/Fire Pump	.00	.00	.00	.00	.00	.00	.00	116,000.00
8554	Tank Coatings - Stateline No. 1	.00	.00	.00	.00	.00	127.50	.00	352,000.00
8555	Tank Coatings - Stateline No. 2	.00	.00	.00	.00	.00	.00	.00	27,000.00
8556	Tank Coatings - Christmas Valley	.00	.00	.00	.00	.00	161.93	.00	115,000.00
8557	Tank Coatings - Cold Creek	.00	.00	.00	.00	.00	161.92	.00	176,000.00
8558	Replace Nuke Gauge	.00	.00	.00	.00	.00	.00	.00	10,000.00
8559	CMMS Implementation	.00	.00	.00	.00	.00	.00	.00	258,000.00
8763	SCADA Upgrades	.00	10,669.20	.00	.00	.00	.00	.00	.00
8930	Heavenly Tank Rehabilitation	580,468.12	10,572.81	.00	1,414.83	132,000.00	187,068.44	364,513.00	.00
	Department 30 - Engineering Totals	\$3,484,728.85	\$5,935,654.03	\$8,393,963.44	\$9,077,297.98	\$10,546,722.00	\$9,527,479.53	\$17,146,392.00	\$12,070,312.00



			2020 Actual	2021 Adv1	2022 Adv1	2022 A	2024 Adamed	2024 Astro-1	2024 Fatimated	
Account	Account Description		2020 Actual Amount	2021 Actual Amount	2022 Actual Amount	2023 Actual Amount	2024 Adopted Budget	2024 Actual Amount	2024 Estimated Amount	2025 Adopted
	- Water Fund									
	tment 32 - Laboratory									
4101	Regular Salaries - Wages		235,656.33	253,695.29	205,467.31	274,524.39	255,746.00	214,957.40	240,000.00	278,558.00
4102	Wages Overtime		3,262.27	3,234.53	7,847.01	11,597.17	9,500.00	5,929.00	9,500.00	10,000.00
4103	Wages Double Time		2,564.40	2,841.15	2,710.17	2,541.07	2,750.00	1,807.24	2,750.00	2,750.00
4201	Wages - Part Time		6,720.86	5,720.58	6,392.62	6,923.62	31,700.00	31,315.83	31,700.00	64,250.00
	Budget Transactions									
	Level	Transaction					Number of Units	Cost Per Unit	Total Amount	
	Proposed	50% From Sewer					1.0000	64,250.00	64,250.00	
								Proposed Totals	\$64,250.00	
4202	Wages - Part Time Overtime	1	136.87	390.62	149.81	159.16	200.00	4,600.65	2,000.00	350.00
4203	Wages - Part Time Double T	ïme	274.02	63.25	115.21	116.61	100.00	474.29	500.00	100.00
4301	FICA Taxes		18,339.39	18,915.12	17,840.01	18,986.75	22,950.00	18,880.82	22,950.00	27,024.00
4302	Dental Self Insured		3,517.40	3,283.71	4,914.46	4,228.97	4,265.00	3,482.49	4,265.00	4,627.00
4304	Vision		708.60	702.27	697.90	692.27	710.00	559.82	710.00	710.00
4305	Retirement Health Savings A	account	3,871.04	3,930.91	3,985.84	4,012.74	4,119.00	3,403.03	4,119.00	4,645.00
4306	Workers Compensation		4,549.81	4,097.67	3,739.31	8,760.85	4,919.00	3,991.65	4,919.00	6,625.00
4308	Uniforms		651.83	355.50	637.77	631.05	600.00	240.71	600.00	600.00
4309	Health Savings Account - ER	Portion	3,040.53	6,316.75	3,744.79	4,930.48	3,800.00	3,747.10	3,800.00	3,150.00
4310	ACWA Medical Insurance		38,562.32	40,062.11	42,557.46	35,155.14	35,497.00	26,963.73	35,497.00	36,153.00
4311	Life Insurance		551.17	567.45	567.73	572.10	601.00	470.05	601.00	601.00
4312	Long Term Disability - Manag	gement	375.75	344.60	449.82	483.18	496.00	.00	496.00	496.00
4313	AFLAC Administrative fee - E	R Portion	.00	.00	8.39	25.38	.00	13.75	13.00	.00
4314	Long Term Disability - Union	ı	441.60	361.94	435.54	432.40	442.00	.00	442.00	442.00
4315	CalPERS Classic ER Contribut	tion	33,416.42	38,582.48	32,254.11	36,392.79	36,152.00	19,901.81	36,152.00	48,107.00
4325	CalPERS PEPRA ER Contribut	tion	4,706.84	5,438.32	8,248.73	8,912.33	10,898.00	6,316.57	10,898.00	9,763.00
4330	Health Savings Account Adm	nin fee - ER Por	70.56	75.93	69.61	71.32	71.00	58.16	71.00	71.00
4405	Contractual Services		.00	.00	.00	.00	2,750.00	.00	.00	.00
	Comments									
	Level	Comment								
	Chief Financial Officer	Budget transferred to 4	201, Lab Intern							
	Budget Transactions									
	Level	Transaction					Number of Units	Cost Per Unit	Total Amount	
	Proposed	Lab Intern					1.0000	2,750.00	2,750.00	
	Порозса	Lab Intern					1,0000	Proposed Totals	\$2,750.00	
4610	Cacolina Evnanca		1 167 20	001.01	1 600 27	1 025 04	1 600 00	•		1 600 00
4610	Gasoline Expense		1,167.20	981.01	1,689.27	1,835.94	1,600.00	1,100.52	1,600.00	1,600.00



Account	Account Description		2020 Actual Amount	2021 Actual Amount	2022 Actual Amount	2023 Actual Amount	2024 Adopted Budget	2024 Actual Amount	2024 Estimated Amount	2025 Adopted
	- Water Fund									
Departi 4760	ment 32 - Laboratory Laboratory Supplies		24,994.35	29,912.90	31,972.55	33,441.10	32,000.00	27,202.53	32,000.00	32,000.00
	Budget Transactions Level Proposed Proposed	Transaction Base PE Tests Water					Number of Units 1.0000 1.0000	Cost Per Unit 31,000.00 1,000.00 Proposed Totals	Total Amount 31,000.00 1,000.00 \$32,000.00	
4790	Other Supplies		1,168.92	835.24	1,169.86	1,582.62	1,000.00	1,066.23	1,000.00	1,000.00
4810	Postage Expenses		2,252.38	1,627.16	3,000.99	1,299.13	750.00	1,898.81	1,500.00	1,250.00
	Budget Transactions <i>Level</i> Proposed	Transaction Base					Number of Units 1.0000	Cost Per Unit 750.00 Proposed Totals	750.00 \$750.00	
4820	Office Supplies		1,149.76	1,098.78	1,470.04	2,089.86	2,000.00	1,969.92	2,000.00	2,000.00
6025	Laboratory Equipment		3,445.02	6,950.42	4,336.52	3,573.00	6,500.00	6,307.68	6,500.00	6,500.00
	Budget Transactions <i>Level</i> Proposed	Transaction Base Buget					Number of Units 1.0000	Cost Per Unit 6,500.00 Proposed Totals	Total Amount 6,500.00 \$6,500.00	
6030	Service Contracts		3,434.82	3,421.99	2,951.47	3,855.24	3,200.00	6,199.56	3,200.00	3,200.00
	Budget Transactions Level Proposed Proposed Proposed	Transaction Clean Harbors Evoqua Misc					Number of Units 1.0000 1.0000 1.0000	Cost Per Unit 1,000.00 1,500.00 700.00 Proposed Totals	Total Amount 1,000.00 1,500.00 700.00 \$3,200.00	
6041	Buildings		.00	.00	.00	.00	500.00	.00	500.00	500.00
6042	Grounds & Maintenance		.00	.00	.00	.00	100.00	.00	100.00	100.00
6056	Radio Repairs - Replacement		.00	.00	.00	.00	150.00	.00	150.00	150.00
6075 6110	Safety Equipment - Physicals Monitoring		415.14 35,596.00	492.75 21,285.50	343.43 41,911.36	473.04 23,855.16	800.00 54,975.00	497.12 41,108.21	800.00 54,975.00	800.00 54,975.00
	Budget Transactions <i>Level</i> Proposed Proposed	Transaction Base Budget-increased to SOC (every three years-le					Number of Units 1.0000 1.0000	Cost Per Unit 39,950.00 15,000.00	Total Amount 39,950.00 15,000.00	



Account	Account Description		2020 Actual Amount	2021 Actual Amount	2022 Actual Amount	2023 Actual Amount	2024 Adopted Budget	2024 Actual Amount	2024 Estimated Amount	2025 Adopted
	- Water Fund		711100110	711100110	711100110	7 1110 0110	Daaget	7 1110 01110	7 1110 01110	Lolo / tdoptod
	tment 32 - Laboratory									
	Proposed	UCMR (every three years-	-last 23)				1.0000	25.00	25.00	
								Proposed Totals	\$54,975.00	
6200	Travel - Meetings - Education		1,981.54	283.46	485.62	2,195.00	4,625.00	2,874.96	4,625.00	4,625.00
	Budget Transactions									
	Level	Transaction					Number of Units	Cost Per Unit	Total Amount	
	Proposed	50% Water (detail in sew	er)				1.0000	4,625.00	4,625.00	
								Proposed Totals	\$4,625.00	
6250	Dues - Memberships - Certifica	ation	462.70	7,100.93	1,082.44	9,100.00	3,600.00	428.00	3,600.00	3,600.00
	Budget Transactions									
	Level	Transaction					Number of Units	Cost Per Unit	Total Amount	
	Proposed	50% Sewer					1.0000	3,600.00	3,600.00	
								Proposed Totals	\$3,600.00	
6520	Supplies		.00	27.58	135.27	.00	100.00	.00	100.00	100.00
6650	Regulatory Operating Permits		622.24	258.79	141.25	7.50	1,190.00	4,257.50	1,190.00	2,590.00
8126	LIMS Software Upgrade		.00	.00	7,700.00	.00	35,000.00	.00	35,000.00	.00
8227	Replace Large Autoclave		.00	.00	.00	.00	.00	.00	10,000.00	.00
8228	Replace Block Digester		.00	.00	.00	.00	.00	.00	5,000.00	.00
8312	Replace Sterilizing Oven		.00	.00	.00	.00	6,000.00	.00	6,000.00	.00
8314	Lab Design Evaluation		.00	.00	.00	.00	.00	.00	35,000.00	.00
8421	Replace 20 Liter Water Bath		.00	.00	.00	.00	5,000.00	.00	5,000.00	.00
	Department 3:	2 - Laboratory Totals	\$438,108.08	\$463,256.69	\$441,223.67	\$503,457.36	\$587,356.00	\$442,025.14	\$621,823.00	\$614,012.00



Account	Account Description	2020 Actual Amount	2021 Actual Amount	2022 Actual Amount	2023 Actual Amount	2024 Adopted Budget	2024 Actual Amount	2024 Estimated Amount	2025 Adopted
	- Water Fund								
Depart	ment 40 - Administration								
4101	Regular Salaries - Wages	218,011.71	234,939.94	234,443.34	232,608.74	253,819.00	221,701.81	253,819.00	258,530.00
4102	Wages Overtime	14.24	57.36	405.46	132.62	50.00	46.65	50.00	.00
4301	FICA Taxes	13,088.34	13,751.96	11,008.92	14,333.30	15,798.00	13,002.97	15,798.00	16,273.00
4302	Dental Self Insured	2,105.40	2,052.46	2,784.84	2,241.69	2,559.00	2,005.03	2,559.00	2,776.00
4304	Vision	424.35	419.22	405.16	370.96	426.00	321.98	426.00	426.00
4305	Retirement Health Savings Acc	ount 3,509.55	3,709.56	3,773.83	3,822.21	4,186.00	3,224.85	4,186.00	4,757.00
4306	Workers Compensation	1,383.23	1,340.88	1,290.85	2,836.36	2,215.00	1,106.80	2,215.00	2,229.00
4309	Health Savings Account - ER Po	ortion 3,223.93	1,905.49	1,908.79	1,863.60	1,850.00	1,193.08	1,850.00	1,200.00
4310	ACWA Medical Insurance	33,228.30	30,503.12	26,768.53	20,842.96	24,358.00	23,532.50	24,358.00	33,935.00
4311	Life Insurance	550.69	584.00	561.08	552.15	616.00	457.06	616.00	625.00
4312	Long Term Disability - Manage	ment 1,027.53	931.65	1,200.78	1,201.71	1,261.00	.00	1,261.00	1,192.00
4313	AFLAC Administrative fee - ER	Portion .00	.00	.00	.00	50.00	.00	50.00	50.00
4314	Long Term Disability - Union	110.40	92.00	110.40	64.40	110.00	.00	110.00	110.00
4315	CalPERS Classic ER Contributio	n 28,702.09	34,371.70	39,568.12	36,082.63	39,863.00	13,339.86	39,863.00	38,726.00
4325	CalPERS PEPRA ER Contribution	n 4,363.36	5,080.47	5,110.91	6,558.85	8,752.00	7,241.08	8,752.00	8,934.00
4330	Health Savings Account Admin	fee - ER Por 34.96	34.62	33.50	29.18	35.00	14.40	35.00	18.00
4405	Contractual Services	420.00	32,600.00	43,262.00	20,603.37	54,300.00	.00	.00	.00
	Comments								
	Level	Comment							
	Chief Financial Officer	Budget transferred to Dept. 46, 4405							
4475	Legal-Special Projects	2,680.00	1,562.25	2,231.25	4,495.25	1,000.00	.00	1,000.00	1,000.00
4476	Legal Litigation Confidential	.00	1,790.75	3,337.50	93.75	.00	.00	.00	.00
4480	Legal-Regular	4,111.75	400.50	656.25	3,000.50	500.00	1,141.75	800.00	500.00
4610	Gasoline Expense	537.52	519.14	1,182.12	543.49	1,100.00	398.17	1,100.00	1,100.00
4820	Office Supplies	1,123.05	619.82	2,753.43	844.36	1,800.00	2,441.54	2,500.00	1,500.00
4920	Printing	.00	2.79	.00	.00	100.00	.00	100.00	100.00
6030	Service Contracts	999.73	1,470.14	1,998.56	1,535.59	650.00	1,996.14	1,500.00	1,500.00
6075	Safety Equipment - Physicals	305.62	.00	.00	66.95	100.00	.00	100.00	100.00
6200	Travel - Meetings - Education	2,716.19	1,287.44	1,600.86	5,817.21	1,504.00	2,332.15	2,003.00	2,003.00
		,	, -	,	-,-	,	,	,,,,,,	,
	Budget Transactions Level	Transaction				Number of Units	Cost Per Unit	Total Amount	
		Transaction						Total Amount	
	Proposed	ACWA (Placeholder) 100% Water				1.0000	1.00	1.00	
	Proposed	CSDA (Placeholder) Split 50/50				1.0000	1.00 500.00	1.00 500.00	
	Proposed Proposed	Int'l Inst Muni Clerks (Placeholder) Laserfiche (placeholder)				1.0000 1.0000	1,200.00	1,200.00	
	Proposed	Misc virtual Training				1.0000	300.00	300.00	
	Порозец	Plac virtual Halling				1.0000	300.00	300.00	



Account	Account Description	2020 Actual Amount	2021 Actual Amount	2022 Actual Amount	2023 Actual Amount	2024 Adopted Budget	2024 Actual Amount	2024 Estimated Amount	2025 Adopted
Fund 20	- Water Fund								
Depart	tment 40 - Administration								
	Proposed Notary (p	laceholder, last FY 21/22 next FY25/	26)			1.0000	1.00	1.00	
							Proposed Totals	\$2,003.00	
6250	Dues - Memberships - Certification	175.50	.00	189.50	25.50	600.00	4,637.50	500.00	500.00
6520	Supplies	617.93	416.31	487.37	312.80	1,250.00	.38	750.00	750.00
6621	Incentive & Recognition Program	4,744.27	1,568.18	4,863.84	5,093.13	4,650.00	6,947.49	5,000.00	5,000.00
	Department 40 - Administrat	tion Totals \$328,209.64	\$372,011.75	\$391,937.19	\$365,973.26	\$423,502.00	\$307,083.19	\$371,301.00	\$383,834.00



Account	Account Description		2020 Actual Amount	2021 Actual Amount	2022 Actual Amount	2023 Actual Amount	2024 Adopted Budget	2024 Actual Amount	2024 Estimated Amount	2025 Adopted
Fund 20 -	Water Fund									
Departr	ment 42 - Board of Directors	5								
4101	Regular Salaries - Wages		11,745.52	12,079.71	12,046.45	12,009.54	12,000.00	9,831.01	12,000.00	12,000.00
4301	FICA Taxes		900.97	928.71	924.73	921.96	918.00	754.45	918.00	918.00
4302	Dental Self Insured		4,268.59	4,275.90	4,135.20	4,200.01	4,265.00	3,674.60	4,265.00	4,627.00
4304	Vision		697.97	709.80	709.80	709.80	710.00	591.50	710.00	710.00
4306	Workers Compensation		76.04	71.48	64.72	145.96	94.00	49.62	94.00	92.00
4310	ACWA Medical Insurance		58,210.66	69,411.96	69,399.66	64,239.59	62,380.00	53,149.94	62,380.00	69,866.00
4311	Life Insurance		113.88	130.80	130.80	130.81	131.00	109.00	131.00	131.00
4475	Legal-Special Projects		.00	.00	.00	.00	250.00	.00	250.00	250.00
4480	Legal-Regular		26,572.25	32,069.75	29,946.25	29,550.00	25,000.00	25,244.99	25,000.00	25,000.00
4820	Office Supplies		1,647.08	66.97	.00	26.75	950.00	.00	500.00	500.00
6200	Travel - Meetings - Education		7,207.96	846.03	1,128.90	2,448.20	250.00	625.67	250.00	250.00
	Budget Transactions									
	Level	Transaction					Number of Units	Cost Per Unit	Total Amount	
	Proposed	ACWA (Placeholder) 100% W	/ater				1.0000	1.00	1.00	
	Proposed	CSDA (Placeholder) Split 50/	50				1.0000	1.00	1.00	
	Proposed	Misc Training					1.0000	248.00	248.00	
								Proposed Totals	\$250.00	
6250	Dues - Memberships - Certifica	tion	69,311.23	61,766.50	50,306.50	52,677.50	59,700.00	50,445.80	55,100.00	55,100.00
	Budget Transactions									
	Level	Transaction					Number of Units	Cost Per Unit	Total Amount	
	Proposed	19/20 Estimated increase					1.0000	500.00	500.00	
	Proposed	ACWA					1.0000	27,000.00	27,000.00	
	Proposed	AWWA					1.0000	4,300.00	4,300.00	
	Proposed	Cal WEP					1.0000	3,400.00	3,400.00	
	Proposed	CSDA					1.0000	3,900.00	3,900.00	
	Proposed	Incline Village GID - Tahoe V	tr Suppliers Assoc				1.0000	5,000.00	5,000.00	
	Proposed	Mountain Counties Water					1.0000	11,000.00	11,000.00	
								Proposed Totals	\$55,100.00	
6520	Supplies		.00	279.94	.00	.00	250.00	.00	250.00	250.00
6610	Election Expense		114.00	12,800.35	.00	8,348.51	.00	228.38	.00	8,500.00
	Budget Transactions									
	Level	Transaction					Number of Units	Cost Per Unit	Total Amount	
	Proposed	Elections every 2 years (last	FY25, next FY27)				1.0000	8,500.00	8,500.00	
	·	, ,(,					Proposed Totals	\$8,500.00	
8290	Board Room Security Improver	ments	.00	.00	766.17	.00	.00	.00	.00	.00
	Department 42 - Boar	d of Directors Totals	\$180,866.15	\$195,437.90	\$169,559.18	\$175,408.63	\$166,898.00	\$144,704.96	\$161,848.00	\$178,194.00



Account	Account Description		2020 Actual Amount	2021 Actual Amount	2022 Actual Amount	2023 Actual Amount	2024 Adopted Budget	2024 Actual Amount	2024 Estimated	2025 Adopted
Account Fund 20	- Water Fund		AITIOUTIL	AIIIOUIIL	Amount	AIIIOUIIL	buaget	AIIIOUIIL	Amount	2025 Adopted
	tment 44 - Human Resource	res								
4101	Regular Salaries - Wages		86,706.09	86,815.26	108,247.97	145,357.03	139,525.00	109,100.31	139,525.00	145,272.00
4102	Wages Overtime		1,720.14	26.68	103.30	445.54	250.00	377.42	250.00	450.00
4301	FICA Taxes		6,715.00	5,319.12	8,418.23	8,319.14	10,220.00	8,367.35	10,220.00	10,565.00
4302	Dental Self Insured		1,283.58	1,587.43	2,636.00	1,695.98	2,003.00	1,449.10	2,003.00	2,147.00
4304	Vision		263.61	317.31	416.20	267.45	429.00	233.27	429.00	429.00
4305	Retirement Health Savings A	Account	1,908.29	1,524.10	1,947.01	2,078.56	2,116.00	1,912.63	2,116.00	2,485.00
4306	Workers Compensation		646.45	463.94	602.62	1,474.81	1,089.00	594.78	1,089.00	1,121.00
4309	Health Savings Account - EF	R Portion	1,319.27	1,190.38	2,364.16	2,364.30	2,400.00	2,365.66	2,400.00	2,400.00
4310	ACWA Medical Insurance		21,859.20	24,523.31	28,836.67	20,816.41	23,057.00	17,632.93	23,057.00	25,597.00
4311	Life Insurance		310.05	414.94	338.44	314.22	562.00	288.19	562.00	562.00
4312	Long Term Disability - Mana	agement	499.26	146.26	467.22	523.98	552.00	.00	552.00	552.00
4313	AFLAC Administrative fee - I	ER Portion	15.17	17.66	13.62	24.75	25.00	13.75	25.00	25.00
4314	Long Term Disability - Unior	n	110.40	55.20	(110.40)	110.40	110.00	.00	110.00	110.00
4315	CalPERS Classic ER Contribu	ution	20,895.69	16,505.00	18,744.45	23,851.75	25,236.00	10,795.99	25,236.00	25,719.00
4325	CalPERS PEPRA ER Contribu	ition	.00	763.10	3,274.51	3,577.11	3,840.00	3,115.46	3,840.00	3,789.00
4330	Health Savings Account Adn	nin fee - ER Por	17.98	8.90	26.28	34.85	35.00	29.10	35.00	35.00
4405	Contractual Services		11,800.50	5,936.80	3,006.60	16,231.60	25,000.00	34,178.10	18,022.00	20,875.00
	Budget Transactions									
	Level	Transaction					Number of Units	Cost Per Unit	Total Amount	
	Proposed	50% see sewer for detail					1.0000	20,875.00	20,875.00	
								Proposed Totals	\$20,875.00	
4445	Personnel Legal		7,064.77	34,012.15	7,901.80	11,277.25	10,000.00	1,616.85	10,000.00	10,000.00
	Budget Transactions									
	Level	Transaction					Number of Units	Cost Per Unit	Total Amount	
	Proposed	50% Water					1.0000	(10,000.00)	(10,000.00)	
	Proposed	Personnel Legal					1.0000	20,000.00	20,000.00	
	·	_						Proposed Totals	\$10,000.00	
4810	Postage Expenses		.00	.00	.00	.00	75.00	.00	75.00	75.00
4820	Office Supplies		893.16	528.69	592.04	681.90	1,100.00	1,323.15	1,100.00	1,100.00
4830	Subscription Expense		91.73	.00	92.59	210.00	125.00	112.16	.00	125.00
4920	Printing		.00	.00	.00	.00	100.00	.00	.00	100.00
4930	Ads-Legal Notices		7,291.22	2,295.50	10,727.00	17,319.00	7,525.00	10,488.88	7,525.00	7,525.00
	Budget Transactions									
	Level	Transaction					Number of Units	Cost Per Unit	Total Amount	
	Proposed	50% in Sewer					1.0000	7,525.00	7,525.00	
								Proposed Totals	\$7,525.00	



Account	Account Description		2020 Actual Amount	2021 Actual Amount	2022 Actual Amount	2023 Actual Amount	2024 Adopted Budget	2024 Actual Amount	2024 Estimated Amount	2025 Adopted
Fund 20	- Water Fund									
Depar 6030	tment 44 - Human Resourd Service Contracts	ces	9,694.07	11,249.86	9,370.85	11,392.45	10,300.00	8,601.71	10,300.00	11,575.00
	Budget Transactions <i>Level</i> Proposed	Transaction 50% from Sewer					Number of Units 1.0000	Cost Per Unit 11,575.00 Proposed Totals	Total Amount 11,575.00 \$11,575.00	
6075	Safety Equipment - Physical	s	868.70	4,053.22	1,256.27	1,119.71	2,550.00	2,221.44	1,700.00	2,550.00
	Budget Transactions <i>Level</i> Proposed	Transaction 50% from Sewer					Number of Units 1.0000	Cost Per Unit 2,550.00 Proposed Totals	Total Amount 2,550.00 \$2,550.00	
6079	Safety Programs		20,416.48	6,608.78	15,929.60	7,859.40	30,050.00	19,860.26	28,000.00	30,025.00
	Budget Transactions <i>Level</i> Proposed	<i>Transaction</i> 50% in Sewer					Number of Units 1.0000	Cost Per Unit 30,025.00 Proposed Totals	Total Amount 30,025.00 \$30,025.00	
6200	Travel - Meetings - Education	on	2,751.44	562.98	29.98	400.51	4,100.00	44.40	2,000.00	5,000.00
	Budget Transactions Level Proposed Proposed Proposed Proposed Proposed	Transaction CalGOV CalPelra CalPERS Misc Training					Number of Units 1.0000 1.0000 1.0000 1.0000	Cost Per Unit 1,200.00 1,700.00 1,200.00 900.00 Proposed Totals	Total Amount 1,200.00 1,700.00 1,200.00 900.00 \$5,000.00	
6225	Staff Development		5,854.72	.00	.00	12.49	12,700.00	.00	12,700.00	12,700.00
6250	Dues - Memberships - Certi	fication	504.50	318.00	299.50	100.00	900.00	190.00	525.00	900.00
6520 6670	Supplies Personnel Expense		67.99 1,917.22	32.24 658.05	21.35 1,774.12	23.23 6,074.63	50.00 1,825.00	.38 4,959.98	50.00 1,825.00	50.00 1,825.00
	Budget Transactions Level Proposed	Transaction 50% from Sewer — uman Resources Totals	\$213,486.68	\$205,934.86	\$227,327.98	\$283,958.45	Number of Units 1.0000 \$317,849.00	Cost Per Unit 1,825.00 Proposed Totals \$239,873.25	Total Amount 1,825.00 \$1,825.00 \$305,271.00	\$325,683.00





Account	Account Description		2020 Actual Amount	2021 Actual Amount	2022 Actual Amount	2023 Actual Amount	2024 Adopted Budget	2024 Actual Amount	2024 Estimated Amount	2025 Adopted
	- Water Fund									
Depart	tment 46 - Public Affairs/W	ater Cons								
4101	Regular Salaries - Wages		53,385.45	58,050.39	67,412.39	107,379.58	117,768.00	132,707.66	117,768.00	175,700.00
4102	Wages Overtime		.00	.00	.00	689.36	.00	639.30	.00	.00
4103	Wages Double Time		.00	.00	.00	.00	.00	42.82	.00	.00
4201	Wages - Part Time		.00	31,874.98	24,251.35	27,862.84	50,000.00	18,291.30	50,000.00	27,000.00
4202	Wages - Part Time Overtime		.00	500.00	182.99	.00	.00	.00	.00	.00
4301	FICA Taxes		3,868.19	6,844.21	5,758.03	9,718.64	10,922.00	11,921.90	10,922.00	10,879.00
4302	Dental Self Insured		631.29	683.89	870.32	1,398.87	1,706.00	2,187.36	1,706.00	1,851.00
4304	Vision		130.12	139.71	125.15	231.27	284.00	352.12	284.00	284.00
4305	Retirement Health Savings Ac	ccount	830.27	1,006.96	976.62	1,659.13	1,936.00	2,430.66	1,936.00	2,350.00
4306	Workers Compensation		374.72	747.70	1,026.63	2,757.67	918.00	1,215.23	918.00	991.00
4309	Health Savings Account - ER	Portion	1,200.80	1,166.43	1,168.11	1,168.74	1,200.00	1,170.31	1,200.00	1,200.00
4310	ACWA Medical Insurance		10,962.28	11,797.17	10,263.97	18,943.78	23,615.00	17,167.19	23,615.00	17,300.00
4311	Life Insurance		149.37	173.32	161.27	258.05	315.00	340.79	315.00	315.00
4312	Long Term Disability - Manag	ement	661.57	314.05	423.42	459.84	481.00	.00	481.00	481.00
4314	Long Term Disability - Union		.00	.00	.00	73.60	110.00	184.00	.00	221.00
4315	CalPERS Classic ER Contributi	on	16,611.41	18,974.51	20,987.09	37,013.77	48,683.00	12,481.59	48,683.00	30,197.00
4325	CalPERS PEPRA ER Contributi	on	.00	.00	.00	90.16	.00	5,567.11	7,000.00	7,014.00
4330	Health Savings Account Admi	n fee - ER Por	16.22	17.42	15.64	17.06	18.00	14.40	18.00	18.00
4405	Contractual Services		60,182.52	12,492.29	24,355.17	42,107.03	30,925.00	65,081.68	30,925.00	82,975.00
	Comments									
	Level	Comment								
	Chief Financial Officer	Added Lobbyist Budgets fro	om Admin Dept. 40	moved for FY25 onwa	rd					
	D 1 1 T 11									
	Budget Transactions	<i>-</i>						0 10 11 "	T	
	Level	Transaction					Number of Units	Cost Per Unit	Total Amount	
	Proposed	Americorp Contract					1.0000	29,450.00	29,450.00	
	Proposed	DirecTV					1.0000	425.00	425.00	
	Proposed	Doug Houston - Lobbyist					1.0000	9,600.00	9,600.00	
	Proposed	ENS					1.0000	30,000.00	30,000.00	
	Proposed	Platinum - CTA Lobbyist					1.0000	12,000.00	12,000.00	
	Proposed	Website Maintenance					1.0000	1,500.00	1,500.00	
								Proposed Totals	\$82,975.00	
4480	Legal-Regular		.00	.00	.00	.00	.00	989.00	.00	.00
4610	Gasoline Expense		4.65	.00	.00	.00	.00	.00	.00	.00
4810	Postage Expenses		.00	.00	.00	.00	6,000.00	.00	6,000.00	500.00
	Budget Transactions									
	Level	Transaction					Number of Units	Cost Per Unit	Total Amount	
	Proposed	50% from Sewer					1.0000	5,000.00	5,000.00	
									•	



Account	Account Description		2020 Actual Amount	2021 Actual Amount	2022 Actual Amount	2023 Actual Amount	2024 Adopted Budget	2024 Actual Amount	2024 Estimated Amount	2025 Adopted
Fund 20	- Water Fund									
Depar	tment 46 - Public Affairs/Wat Proposed	ter Cons Base					1.0000	1,000.00 Proposed Totals	1,000.00 \$6,000.00	
4820 4920	Office Supplies Printing		342.80 2,154.54	148.81 754.11	158.20 474.10	346.86 478.50	3,000.00 2,000.00	309.13 174.00	3,000.00 2,000.00	3,000.00 500.00
	Budget Transactions Level Proposed Proposed	Transaction District calendar Misc					Number of Units 1.0000 1.0000	Cost Per Unit 375.00 1,625.00 Proposed Totals	Total Amount 375.00 1,625.00 \$2,000.00	
4930 6075 6200	Ads-Legal Notices Safety Equipment - Physicals Travel - Meetings - Education		.00 .00 471.08	.00 106.84 226.03	.00 .00 673.55	.00 53.42 5,240.52	.00 100.00 2,500.00	130.15 .00 5,993.83	.00 100.00 5,000.00	.00 100.00 6,000.00
	Budget Transactions Level Proposed Proposed Proposed	Transaction Capio/ACWA/CASA/DC (Place Misc Training Misc. legislative Trips	cholder)				Number of Units 1.0000 1.0000 1.0000	Cost Per Unit 2,000.00 500.00 3,500.00 Proposed Totals	Total Amount 2,000.00 500.00 3,500.00 \$6,000.00	
6230 6250	Tuition & Reimbursement Prog Dues - Memberships - Certifica		.00 1,335.00	.00 3,882.86	.00 2,322.33	.00 4,184.65	.00 825.00	971.76 567.50	.00 825.00	.00 1,100.00
	Budget Transactions Level Proposed Proposed Proposed Proposed Proposed Proposed	Transaction 50% from sewer Cal WEP (100% Water) CAPIO South Tahoe Chamber (CA) Tahoe (NV) Chamber of Com	merce				Number of Units 1.0000 1.0000 1.0000 1.0000 1.0000	Cost Per Unit (575.00) 525.00 275.00 75.00 800.00 Proposed Totals	Total Amount (575.00) 525.00 275.00 75.00 800.00 \$1,100.00	
6520 6620	Supplies Public Relations Expense		33.98 26,425.26	85.06 26,536.98	48.19 27,278.09	17.48 30,653.24	100.00 31,250.00	.19 37,709.16	100.00 31,250.00	100.00 31,250.00
	Budget Transactions <i>Level</i> Proposed	Transaction Detail in Sewer					Number of Units 1.0000	Cost Per Unit 31,250.00 Proposed Totals	7otal Amount 31,250.00 \$31,250.00	



Account	Account Description		2020 Actual Amount	2021 Actual Amount	2022 Actual Amount	2023 Actual Amount	2024 Adopted Budget	2024 Actual Amount	2024 Estimated Amount	2025 Adopted
Fund 20) - Water Fund									
Depa 6660	rtment 46 - Public Affairs/ Water Conservation Supplie		8,356.46	6,771.89	5,039.77	6,450.89	10,000.00	5,371.29	10,000.00	10,000.00
	Budget Transactions <i>Level</i> Proposed	<i>Transaction</i> Base					Number of Units 1.0000	Cost Per Unit 10,000.00 Proposed Totals	Total Amount 10,000.00 \$10,000.00	
6661	Toilet Rebate Program		3,233.98	3,205.83	3,745.04	4,349.50	7,500.00	5,332.31	7,500.00	7,500.00
	Budget Transactions <i>Level</i> Proposed	<i>Transaction</i> Base					Number of Units 1.0000	Cost Per Unit 7,500.00 Proposed Totals	7,500.00 \$7,500.00	
6662	Clothes Washer Rebate Pro	gram	6,200.00	13,600.00	8,800.00	6,200.00	7,500.00	7,000.00	7,500.00	7,500.00
	Budget Transactions <i>Level</i> Proposed	<i>Transaction</i> Base					Number of Units 1.0000	Cost Per Unit 7,500.00 Proposed Totals	7,500.00 \$7,500.00	
6663	Turf Buy-Back Program		30,715.47	37,494.60	33,351.86	45,000.00	62,475.00	38,961.50	62,475.00	40,000.00
	Budget Transactions <i>Level</i> Proposed	<i>Transaction</i> Base					Number of Units 1.0000	Cost Per Unit 40,000.00 Proposed Totals	Total Amount 40,000.00 \$40,000.00	
6664	Water Use Reduction Rebai	tes	.00	5,997.70	8,149.60	11,452.06	133,000.00	18,358.95	80,000.00	25,000.00
6665	Public Agency Rebates		.00	.00	.00	26,411.24	43,850.00	.00	43,850.00	20,000.00
7089	Wtr Efficiency/Loss Data Sy	•	.00	.00	.00	.00	.00	7,500.00	.00	.00
7804	Water Conservation Office	Remodel	.00	.00	.00	.00	10,000.00	10,001.12	10,000.00	.00
8417	Website Redesign		.00	.00 \$243,593.74	.00	.00 \$392,667.75	50,000.00 \$658,981.00	.00 \$411,165.31	50,000.00 \$615,371.00	.00 \$511,326.00
	Department 46 - Public Aff	rairs/ water Cons Totals	φ220 ₁ 277. το	φ273,333.77	φ2π0,010.00	φυυ2,007.70	φυσυ, συτ.υυ	φπ11,105.51	φ013,371.00	φυ11,υ20.00



A	Account Description		2020 Actual	2021 Actual	2022 Actual	2023 Actual	2024 Adopted	2024 Actual	2024 Estimated	2025 Adombod
Account Fund 20	- Water Fund		Amount	Amount	Amount	Amount	Budget	Amount	Amount	2025 Adopted
	tment 50 - Finance									
4101	Regular Salaries - Wages		228,776.08	272,681.00	199,034.26	212,533.50	250,417.00	189,475.68	240,000.00	252,611.00
4102	Wages Overtime		72,039.41	68,700.55	65,410.85	2,611.53	5,000.00	80.84	5,000.00	2,500.00
4103	Wages Double Time		.00	.00	124.29	.00	.00	.00	.00	.00
4201	Wages - Part Time		9,770.79	5,434.38	.00	2,562.13	.00	8,421.74	7,800.00	.00
4202	Wages - Part Time Overtime	e	106.56	.00	.00	8.61	.00	103.05	100.00	.00
4301	FICA Taxes		18,009.91	19,150.72	15,813.90	17,044.59	18,053.00	15,313.62	18,053.00	18,415.00
4302	Dental Self Insured		2,405.41	2,805.21	3,364.99	2,616.14	3,412.00	2,480.49	3,412.00	3,701.00
4304	Vision		473.51	572.15	480.56	435.23	568.00	395.88	568.00	568.00
4305	Retirement Health Savings	Account	3,313.95	3,894.18	3,463.23	3,303.91	4,009.00	2,693.59	4,009.00	4,339.00
4306	Workers Compensation		1,640.36	1,729.88	1,382.90	2,675.61	1,944.00	1,054.16	1,944.00	1,938.00
4309	Health Savings Account - El	R Portion	1,148.61	1,110.28	1,445.98	.00	.00	2,948.48	1,500.00	1,300.00
4310	ACWA Medical Insurance		38,692.95	49,694.86	36,773.53	23,020.63	24,754.00	28,916.18	24,754.00	45,745.00
4311	Life Insurance		514.69	596.20	528.08	496.20	593.00	375.53	593.00	595.00
4312	Long Term Disability - Mana	agement	634.14	542.15	697.32	707.76	735.00	.00	735.00	683.00
4313	AFLAC Administrative fee -	ER Portion	18.12	17.98	17.88	25.17	25.00	14.86	25.00	25.00
4314	Long Term Disability - Unio	n	220.80	220.80	256.25	198.35	315.00	.00	315.00	331.00
4315	CalPERS Classic ER Contribu	ution	43,594.31	50,096.98	52,791.23	32,973.69	29,896.00	8,042.62	16,000.00	16,940.00
4325	CalPERS PEPRA ER Contribu	ution	741.03	2,808.36	1,511.62	6,043.15	11,104.00	8,277.17	12,000.00	14,208.00
4330	Health Savings Account Adr	min fee - ER Por	23.25	21.04	18.38	.00	.00	15.04	18.00	18.00
4405	Contractual Services		9,693.57	2,500.00	17,909.79	318.75	2,500.00	.00	2,500.00	2,500.00
	Budget Transactions									
	Level	Transaction					Number of Units	Cost Per Unit	Total Amount	
	Proposed	GovInvest					1.0000	2,500.00	2,500.00	
								Proposed Totals	\$2,500.00	
4440	Advisory		13,022.84	13,488.38	20,627.61	14,482.27	51,000.00	29,517.52	51,000.00	21,000.00
	Comments									
	Level	Comment								
	Base	Removed 1x Rate Study \$3	30,000							
	Budget Transactions									
	Level	Transaction					Number of Units	Cost Per Unit	Total Amount	
	Proposed	ACFR Production					1.0000	5,000.00	5,000.00	
	Proposed	Liberty Rate Intervention					1.0000	16,000.00	16,000.00	
	Торозса	Liberty Nate Intervention					1.0000	Proposed Totals	\$21,000.00	
4470	Auditing		26,587.50	26,650.00	26,410.00	23,672.50	29,300.00	26,555.00	29,300.00	29,300.00
4475	Legal-Special Projects		.00	2,025.00	1,387.50	.00	250.00	.00	250.00	250.00
4480	Legal-Regular		485.25	248.50	8,329.95	7,180.25	500.00	1,641.13	500.00	500.00
4810	Postage Expenses		54.76	64.68	9.73	3.59	50.00	7.79	50.00	50.00



Account	Account Description		2020 Actual Amount	2021 Actual Amount	2022 Actual Amount	2023 Actual Amount	2024 Adopted Budget	2024 Actual Amount	2024 Estimated Amount	2025 Adopted
	- Water Fund		, and and	, arround	711104110	711104116	Daagot	741104116	711104110	2020 / 100 0000
Depart 4820 4830	ment 50 - Finance Office Supplies Subscription Expense		816.83 673.01	1,333.52 235.50	1,120.09 193.50	1,118.02 324.00	750.00 425.00	3,766.21 5.23	800.00 425.00	1,500.00 425.00
	Budget Transactions Level Proposed Proposed	Transaction CAFR Demographics Kiplinger, GFOA, GASB					Number of Units 1.0000 1.0000	Cost Per Unit 175.00 250.00 Proposed Totals	Total Amount 175.00 250.00 \$425.00	
4920	Printing		561.99	622.89	1,989.22	422.11	700.00	1,123.99	800.00	700.00
4930	Ads-Legal Notices		.00	.00	.00	104.72	300.00	.00	300.00	300.00
6027	Office Equipment Repair		.00	.00	.00	.00	75.00	.00	75.00	75.00
6030	Service Contracts		2,114.77	2,124.17	1,699.34	1,623.13	1,950.00	1,688.97	1,800.00	1,800.00
6075	Safety Equipment - Physicals		82.50	99.50	118.67	26.71	100.00	53.42	100.00	100.00
6200	Travel - Meetings - Education		1,087.51	1,109.57	1,093.98	1,970.08	2,350.00	1,411.51	1,500.00	2,350.00
	Budget Transactions Level Proposed Proposed Proposed	Transaction CSDA (Placeholder) CSMFO Misc Training					Number of Units 1.0000 1.0000 1.0000	Cost Per Unit 1,100.00 750.00 500.00 Proposed Totals	Total Amount 1,100.00 750.00 500.00 \$2,350.00	
6250	Dues - Memberships - Certifica	tion	135.00	135.00	135.00	474.00	135.00	215.00	135.00	135.00
	Budget Transactions Level Proposed Proposed	Transaction CSMFO Membership GFOA Membership (10/2)	7/21 \$160.00)				Number of Units 1.0000 1.0000	Cost Per Unit 55.00 80.00 Proposed Totals	Total Amount 55.00 80.00 \$135.00	
6520	Supplies		152.01	64.47	207.09	111.52	250.00	.56	200.00	200.00
	Department	50 - Finance Totals	\$477,591.42	\$530,777.90	\$464,346.72	\$359,087.85	\$441,460.00	\$334,595.26	\$426,561.00	\$425,102.00



Account	Account Description		2020 Actual Amount	2021 Actual Amount	2022 Actual Amount	2023 Actual Amount	2024 Adopted Budget	2024 Actual Amount	2024 Estimated Amount	2025 Adopted
	- Water Fund		741104110	7 1110 01110	711104110	711104116	Daage	711104110	7 1110 0110	Lolo / taoptea
Depar	tment 52 - Accounting									
4101	Regular Salaries - Wages		210,351.98	228,704.98	192,186.07	210,755.23	204,259.00	135,366.30	205,000.00	206,642.00
4102	Wages Overtime		7,402.64	7,877.56	6,075.63	6,094.76	5,000.00	5,692.75	6,000.00	5,000.00
4201	Wages - Part Time		.00	.00	.00	.00	6,000.00	873.20	.00	10,000.00
4301	FICA Taxes		16,398.23	20,763.75	14,840.43	27,280.50	16,467.00	13,639.12	16,467.00	16,956.00
4302	Dental Self Insured		3,014.52	3,289.28	3,963.92	3,566.58	3,412.00	3,005.26	3,412.00	3,701.00
4304	Vision		599.67	652.53	583.33	584.14	568.00	484.00	568.00	568.00
4305	Retirement Health Savings A	ccount	3,501.59	3,860.25	3,568.34	3,769.16	3,550.00	7,700.81	7,000.00	3,726.00
4306	Workers Compensation		1,302.06	1,328.03	1,100.08	2,554.31	1,658.00	848.09	1,658.00	1,682.00
4309	Health Savings Account - ER	Portion	1,306.46	1,938.82	646.30	1,932.26	650.00	1,168.34	650.00	1,300.00
4310	ACWA Medical Insurance		50,236.74	52,958.36	46,405.97	44,840.25	44,062.00	35,338.04	44,062.00	43,805.00
4311	Life Insurance		528.91	576.94	527.99	580.41	528.00	429.72	528.00	489.00
4312	Long Term Disability - Manag	gement	459.15	396.10	521.49	723.97	533.00	.00	533.00	434.00
4313	AFLAC Administrative fee - E	R Portion	37.36	41.68	56.87	35.43	50.00	38.38	50.00	50.00
4314	Long Term Disability - Union	l	331.20	276.00	331.20	303.60	331.00	.00	331.00	331.00
4315	CalPERS Classic ER Contribut	tion	43,603.53	48,805.92	41,902.86	44,729.59	43,565.00	11,518.28	26,000.00	26,243.00
4325	CalPERS PEPRA ER Contribut	tion	324.31	1,628.18	3,785.66	4,810.15	4,504.00	6,370.02	7,000.00	8,946.00
4330	Health Savings Account Adm	in fee - ER Por	17.76	22.09	17.64	30.25	18.00	14.40	18.00	18.00
4405	Contractual Services		29,935.72	33,242.99	32,128.15	48,074.95	34,795.00	24,887.68	35,000.00	39,765.00
	Budget Transactions									
	Level	Transaction					Number of Units	Cost Per Unit	Total Amount	
	Proposed	ADP					1.0000	36,000.00	36,000.00	
	Proposed	eTools					1.0000	3,765.00	3,765.00	
	·							Proposed Totals	\$39,765.00	
4440	Advisory		350.00	350.00	350.00	350.00	350.00	350.00	350.00	350.00
4810	Postage Expenses		3.47	12.15	.00	.00	25.00	.00	25.00	25.00
4820	Office Supplies		1,889.98	1,836.92	1,754.32	2,270.09	1,950.00	1,683.99	1,950.00	1,350.00
	Comments									
	Level	Comment								
	Base	Removed 1x New AM C	Office Desk \$750							
	Accounting Manager	Added 1x Acct Sup. Pri	nter \$300							
	Budget Transactions									
	Level	Transaction					Number of Units	Cost Per Unit	Total Amount	
	Proposed	1x Acct Sup Printer					1.0000	150.00	150.00	
	Proposed	Base					1.0000	1,200.00	1,200.00	
							2.0003	Proposed Totals	\$1,350.00	
4830	Subscription Expense		584.50	419.50	270.00	270.00	275.00	270.00	275.00	275.00
4930	Ads-Legal Notices		.00	.00	187.33	.00	.00	.00	.00	.00
1550	, as Legal Holices		.00	.00	107.55	.00	.50	.00	.00	.00



Account	Account Description		2020 Actual Amount	2021 Actual Amount	2022 Actual Amount	2023 Actual Amount	2024 Adopted Budget	2024 Actual Amount	2024 Estimated Amount	2025 Adopted
Fund 20	- Water Fund									
Depart 6075 6200	tment 52 - Accounting Safety Equipment - Physicals Travel - Meetings - Education		297.00 2,155.50	129.50 591.98	259.50 4,039.69	.00 3,977.92	100.00 3,750.00	187.50 2,404.69	100.00 3,750.00	100.00 5,155.00
	Budget Transactions <i>Level</i> Proposed	Transaction See sewer for details	,		,	7,	Number of Units 1.0000	Cost Per Unit 5,155.00 Proposed Totals	Total Amount 5,155.00 \$5,155.00	7
6250	Dues - Memberships - Certifica	tion	55.00	55.00	55.00	62.50	75.00	67.50	75.00	70.00
	Budget Transactions <i>Level</i> Proposed	Transaction CSMFO (50/50 split)					Number of Units 1.0000	Cost Per Unit 135.00 Proposed Totals	Total Amount 135.00 \$135.00	
6520	Supplies		242.06	344.11	90.79	163.65	200.00	.92	200.00	200.00
6709	Loan Principal Payments		708,259.80	3,597,582.92	895,712.61	1,114,931.09	927,974.00	407,988.68	927,974.00	1,074,265.00
	Budget Transactions Level Proposed Proposed Proposed Proposed Proposed Proposed Proposed Proposed	Transaction PNC 2013 SRF Keller Heavenly SRF METERS PH 3-5 SRF METERS PHASE 1 SRF METERS PHASE 2 SRF Rocky 1 SRF WATERLINE REPL					Number of Units 1.0000 1.0000 1.0000 1.0000 1.0000 1.0000 1.0000	Cost Per Unit 417,695.00 80,140.00 263,205.00 116,770.00 52,150.00 49,775.00 94,530.00 Proposed Totals	Total Amount 417,695.00 80,140.00 263,205.00 116,770.00 52,150.00 49,775.00 94,530.00 \$1,074,265.00	
6710	Interest Expense		110,697.90	112,642.69	307,717.46	322,967.47	311,530.00	73,898.46	311,530.00	327,305.00
	Budget Transactions Level Proposed Proposed Proposed Proposed Proposed Proposed Proposed	Transaction PNC 2013 SRF Keller Heavenly SRF METERS PH 3-5 SRF METERS PHASE 2 SRF Rocky 1 SRF WATERLINE REPL					Number of Units 1.0000 1.0000 1.0000 1.0000 1.0000 1.0000	Cost Per Unit 57,880.00 21,595.00 162,870.00 12,260.00 21,420.00 51,280.00 Proposed Totals	Total Amount 57,880.00 21,595.00 162,870.00 12,260.00 21,420.00 51,280.00 \$327,305.00	



Account	Account Description		2020 Actual Amount	2021 Actual Amount	2022 Actual Amount	2023 Actual Amount	2024 Adopted Budget	2024 Actual Amount	2024 Estimated Amount	2025 Adopted
Fund 20	- Water Fund									
Depar	tment 52 - Accounting									
6730	Fiscal Agent Fees		28,010.66	30,550.69	30,307.12	28,172.93	30,930.00	12,005.02	30,930.00	27,980.00
	Budget Transactions									
	Level	Transaction					Number of Units	Cost Per Unit	Total Amount	
	Proposed	AFLAC Compliance Fee					12.0000	25.00	300.00	
	Proposed	Cal Bank & Trust Admin F	ee				4.0000	45.00	180.00	
	Proposed	CalPERS SSA Admin Fee					1.0000	500.00	500.00	
	Proposed	CAMP Investment Fee					1.0000	15,000.00	15,000.00	
	Proposed	US Bank Analysis Fee					1.0000	12,000.00	12,000.00	
								Proposed Totals	\$27,980.00	
	Department	52 - Accounting Totals	\$1,221,897.70	\$4,150,878.92	\$1,589,385.75	\$1,873,831.19	\$1,647,109.00	\$746,231.15	\$1,631,436.00	\$1,806,731.00





Account	Account Description		2020 Actual Amount	2021 Actual Amount	2022 Actual Amount	2023 Actual Amount	2024 Adopted Budget	2024 Actual Amount	2024 Estimated Amount	2025 Adopted
Fund 20	- Water Fund									
Depar	tment 54 - Purchasing									
4101	Regular Salaries - Wages		88,812.10	89,642.84	95,036.23	130,166.24	115,747.00	96,107.60	115,747.00	118,613.00
4102	Wages Overtime		.00	.00	.00	28.57	350.00	73.21	350.00	343.00
4301	FICA Taxes		8,651.81	7,148.64	7,873.59	7,837.92	8,855.00	7,601.45	8,855.00	9,074.00
4302	Dental Self Insured		1,575.16	1,378.11	1,908.51	1,696.87	1,706.00	1,446.36	1,706.00	1,851.00
4304	Vision		311.74	281.14	279.04	279.35	284.00	232.79	284.00	284.00
4305	Retirement Health Savings A	ccount	1,883.97	1,729.77	1,824.40	1,912.34	1,947.00	1,695.13	1,947.00	2,212.00
4306	Workers Compensation		691.65	543.86	541.69	1,272.27	894.00	482.14	894.00	904.00
4308	Uniforms		132.60	24.53	105.70	106.94	100.00	(2.07)	100.00	100.00
4309	Health Savings Account - ER	Portion	1,300.63	1,263.48	1,265.35	1,266.27	1,300.00	1,266.30	1,300.00	1,300.00
4310	ACWA Medical Insurance		27,002.85	23,834.11	23,056.93	21,364.31	21,041.00	17,676.07	21,041.00	23,566.00
4311	Life Insurance		301.60	271.91	276.40	262.37	269.00	221.63	269.00	269.00
4312	Long Term Disability - Mana	gement	456.43	310.00	422.79	463.26	486.00	.00	486.00	486.00
4313	AFLAC Administrative fee - E	R Portion	35.31	17.98	17.88	17.88	25.00	14.90	25.00	25.00
4314	Long Term Disability - Union	l.	110.40	92.00	110.40	110.40	110.00	.00	110.00	110.00
4315	CalPERS Classic ER Contribut	tion	21,731.98	22,574.43	26,710.81	32,759.82	32,914.00	14,199.49	32,914.00	32,345.00
4330	Health Savings Account Adm	in fee - ER Por	17.70	17.43	17.28	17.31	18.00	14.42	18.00	18.00
4405	Contractual Services		12,088.79	14,087.24	.00	.00	.00	.00	.00	.00
4440	Advisory		.00	.00	.00	.00	100.00	.00	100.00	100.00
4480	Legal-Regular		948.75	241.50	562.50	.00	550.00	517.50	550.00	550.00
	Budget Transactions									
	Level	Transaction					Number of Units	Cost Per Unit	Total Amount	
	Proposed	Legal Bid Review					1.0000	550.00	550.00	
	Торозса	Legal Bla Review					1.0000	Proposed Totals	\$550.00	
4610	Caralina Europea		202.07	120.62	212.05	200.44	250.00			350.00
4610	Gasoline Expense		203.07	139.62	213.95	209.44	250.00	117.67	250.00	250.00
4620	Diesel Expense		2.07	66.44	175.61	251.84	75.00	90.79	75.00	150.00
	Comments									
	Level	Comment								
	Accounting Manager	Increased Fork Lift Usage								
4810	Postage Expenses		.00	.00	.00	.00	25.00	.00	25.00	25.00
4820	Office Supplies		734.37	781.68	428.85	527.14	650.00	756.24	650.00	1,650.00
										,
	Comments	Comment								
	Level	Comment								
	Accounting Manager	Added 1x Standing Desk								
	Budget Transactions									
	Level	Transaction					Number of Units	Cost Per Unit	Total Amount	
	Proposed	1x New Standing Desk					1.0000	1,000.00	1,000.00	
		-								



Account	Account Description		2020 Actual Amount	2021 Actual Amount	2022 Actual Amount	2023 Actual Amount	2024 Adopted Budget	2024 Actual Amount	2024 Estimated Amount	2025 Adopted
	- Water Fund									
Depar	tment 54 - Purchasing Proposed	Base					1.0000	650.00 Proposed Totals	650.00 \$1,650.00	
4830 4930 6030	Subscription Expense Ads-Legal Notices Service Contracts		.00 291.88 .00	.00 872.17 .00	.00 620.52 1,337.50	.00 196.11 1,337.50	25.00 600.00 1,340.00	.00 323.32 3,986.67	25.00 600.00 1,340.00	25.00 600.00 1,340.00
	Budget Transactions Level Proposed	Transaction Planet Bids					Number of Units 1.0000	Cost Per Unit 1,340.00 Proposed Totals	Total Amount 1,340.00 \$1,340.00	
6072 6074	Janitorial Supplies Janitorial Services		7,230.52 21,210.00	3,930.44 25,452.00	4,293.37 26,528.30	6,115.48 28,172.20	5,000.00 25,900.00	5,968.47 24,071.48	5,000.00 25,900.00	5,000.00 29,800.00
	Comments Level Accounting Manager Chief Financial Officer	Comment Rate Increase - See sewer for Additional 7% Increase	r detail							
	Budget Transactions <i>Level</i> Proposed	Transaction 50% Water (detail in sewer)					Number of Units 1.0000	Cost Per Unit 29,800.00 Proposed Totals	Total Amount 29,800.00 \$29,800.00	
6075 6200	Safety Equipment - Physicals Travel - Meetings - Education		69.50 883.17	106.67 149.50	.00 126.96	232.51 1,612.43	100.00 1,735.00	116.91 661.33	100.00 1,735.00	100.00 1,735.00
	Budget Transactions <i>Level</i> Proposed	Transaction 50% Water (detail in sewer)					Number of Units 1.0000	Cost Per Unit 1,160.00 Proposed Totals	Total Amount 1,160.00 \$1,160.00	
6250	Dues - Memberships - Certifica	tion	65.00	65.00	65.00	70.00	75.00	70.00	75.00	75.00
	Budget Transactions <i>Level</i> Proposed	Transaction CAPPO					Number of Units 1.0000	Cost Per Unit 75.00 Proposed Totals	75.00 \$75.00	
6520	Supplies		30.00	14.10	(52.77)	.64	50.00	.00	50.00	50.00
	• •	- Purchasing Totals	\$196,773.05	\$195,036.59	\$193,746.79	\$238,287.41	\$222,521.00	\$177,709.80	\$222,521.00	\$232,950.00



Account	Account Description		2020 Actual Amount	2021 Actual Amount	2022 Actual Amount	2023 Actual Amount	2024 Adopted Budget	2024 Actual Amount	2024 Estimated Amount	2025 Adopted
	- Water Fund									
Depar	tment 56 - Information Tech	nology								
4101	Regular Salaries - Wages		183,590.17	196,231.08	246,237.60	239,675.77	315,696.00	233,400.87	315,696.00	321,206.00
4102	Wages Overtime		4,971.48	5,543.70	4,041.21	3,903.17	7,500.00	4,171.35	7,500.00	5,000.00
4103	Wages Double Time		.00	.00	212.42	.00	.00	.00	.00	250.00
4301	FICA Taxes		13,328.17	14,437.02	16,884.40	20,662.77	24,119.00	17,009.06	24,119.00	24,462.00
4302	Dental Self Insured		2,343.65	2,419.26	3,713.66	3,743.41	4,265.00	3,038.99	4,265.00	4,627.00
4304	Vision		490.14	507.43	540.34	621.63	710.00	487.15	710.00	710.00
4305	Retirement Health Savings Acc	count	2,824.77	3,091.50	3,456.20	3,906.23	4,387.00	3,304.50	4,387.00	4,952.00
4306	Workers Compensation		1,119.70	1,067.06	1,246.74	2,969.38	2,501.00	1,178.41	2,501.00	2,499.00
4309	Health Savings Account - ER P	Portion	2,797.70	1,939.29	2,352.76	2,096.19	2,400.00	2,356.11	2,400.00	3,600.00
4310	ACWA Medical Insurance		40,264.90	45,026.20	46,518.13	46,221.33	49,558.00	38,642.22	49,558.00	61,050.00
4311	Life Insurance		416.57	464.39	513.36	580.95	661.00	480.04	661.00	667.00
4312	Long Term Disability - Manage	ement	471.99	417.20	556.98	588.42	601.00	.00	601.00	601.00
4313	AFLAC Administrative fee - ER	Portion	8.90	.00	.00	.00	25.00	.00	25.00	25.00
4314	Long Term Disability - Union		331.20	276.00	331.20	386.40	442.00	.00	442.00	442.00
4315	CalPERS Classic ER Contribution	on	27,860.50	35,615.29	48,708.26	56,764.20	45,204.00	19,501.58	45,204.00	44,423.00
4325	CalPERS PEPRA ER Contribution	on	2,646.35	2,292.42	3,649.00	4,720.65	12,371.00	7,236.05	12,371.00	11,770.00
4330	Health Savings Account Admin	n fee - ER Por	29.41	31.35	33.54	33.87	35.00	28.77	35.00	53.00
4405	Contractual Services		22,453.82	17,207.34	20,547.44	21,588.21	32,000.00	20,219.41	30,000.00	32,000.00
	Budget Transactions									
	Level	Transaction					Number of Units	Cost Per Unit	Total Amount	
	Proposed	Blue Ribbon					1.0000	32,000.00	32,000.00	
								Proposed Totals	\$32,000.00	
4810	Postage Expenses		.00	.00	.00	.00	75.00	.00	75.00	75.00
4820	Office Supplies		1,405.02	1,067.85	2,901.68	1,452.07	3,000.00	1,476.19	3,000.00	3,000.00
4830	Subscription Expense		.00	.00	.00	.00	175.00	42.07	175.00	175.00
4840	District Computer Supplies		21,906.98	26,523.66	26,861.48	45,209.55	32,000.00	21,385.86	32,000.00	32,000.00
	Budget Transactions									
	Level	Transaction					Number of Units	Cost Per Unit	Total Amount	
	Proposed	Base Budget					1.0000	32,000.00	32,000.00	
	Порозец	base baaget					1.0000	Proposed Totals	\$32,000.00	
4845	Computer Purchases		28,959.10	26,139.32	31,898.41	44,797.69	44,350.00	31,339.66	44,350.00	35,200.00
6030	Service Contracts		186,117.74	188,495.50	245,763.59	240,029.55	289,168.00	321,165.95	289,168.00	329,955.00
0030			100,117.74	100,455.50	243,703.33	240,023.33	203,100.00	321,103.33	205,100.00	323,333.00
	Budget Transactions	Toursetien					N//6 / / -: '/-	Cook Boulde's	T- t- (A t	
	Level	Transaction					Number of Units	Cost Per Unit	Total Amount	
	Proposed	Accruent - Maintenance Co	nnection				1.0000	15,500.00	15,500.00	
	Proposed	Adobe Acrobat Pro					1.0000	3,000.00	3,000.00	
	Proposed	AlertMedia					1.0000	3,000.00	3,000.00	





Account	Account Description		2020 Actual Amount	2021 Actual Amount	2022 Actual Amount	2023 Actual Amount	2024 Adopted Budget	2024 Actual Amount	2024 Estimated Amount	2025 Adopted
Fund 20 - V	later Fund									
Departme	nt 56 - Information T	echnology								
	Proposed	Alloy Help Desk Sof	tware Maintenance and Sup	port			1.0000	3,500.00	3,500.00	
	Proposed	Aquatic Info - Toka	y Backflow Software Mainte	enance and Support			1.0000	800.00	800.00	
	Proposed	ArcticWolf SOCaaS	Contract				1.0000	5,000.00	5,000.00	
	Proposed	Autodesk Subscript	ion				1.0000	12,000.00	12,000.00	
	Proposed	Auvik Network Mon	itor				1.0000	5,500.00	5,500.00	
	Proposed	BarTender Barcode	Software				1.0000	500.00	500.00	
	Proposed	Civic Clerk Board M	eeting Manager				1.0000	2,000.00	2,000.00	
	Proposed	Comodo SSL Certific	cates				1.0000	1,000.00	1,000.00	
	Proposed	Cradle Point Device	Manager (Vehicle Wifi Dev	. Mgr.)			1.0000	90.00	90.00	
	Proposed	CrowdStrike Falcon	Complete				1.0000	21,500.00	21,500.00	
	Proposed	ESRI Small Utility L	icense Contract				1.0000	14,200.00	14,200.00	
	Proposed	Firewall - Palo Alto	Maintenance and Service				1.0000	4,000.00	4,000.00	
	Proposed	Firewall - SonicWall	Support and Maintenance				1.0000	2,500.00	2,500.00	
	Proposed	Golden Grapher Sof	ftware (ENG)				1.0000	90.00	90.00	
	Proposed	Grammerly					1.0000	1,000.00	1,000.00	
	Proposed	Innovyze Modeling	Software (Water and Sewer	r)			1.0000	8,000.00	8,000.00	
	Proposed	KnowBe4 Services					1.0000	5,000.00	5,000.00	
	Proposed	Labworks					1.0000	6,000.00	6,000.00	
	Proposed	Laserfiche					1.0000	7,500.00	7,500.00	
	Proposed	Liberty Meeting Red	corder (Board Recording)				1.0000	225.00	225.00	
	Proposed	LogMeIn - GoToMy	PC				1.0000	1,500.00	1,500.00	
	Proposed	Microsoft Office 365	5				1.0000	25,000.00	25,000.00	
	Proposed	Microsoft Software	Assurance				1.0000	13,500.00	13,500.00	
	Proposed	Mimecast Email Filt	er and Archive Service				1.0000	17,000.00	17,000.00	
	Proposed	Mitel Phone System	1				1.0000	10,000.00	10,000.00	
	Proposed	NetMotion VPN Soft	tware				1.0000	6,000.00	6,000.00	
	Proposed	RemitPlus Software	Maintenance and Support				1.0000	2,000.00	2,000.00	
	Proposed	Ruckus Wireless					1.0000	2,000.00	2,000.00	
	Proposed	Sensus Base Station	n Maintenance and Support				1.0000	1,800.00	1,800.00	
	Proposed	Sensus RNI and An	alytics Software Maintenand	ce and Support			1.0000	25,000.00	25,000.00	
	Proposed	Sensus Utility Data	Lake with VPN				1.0000	5,000.00	5,000.00	
	Proposed	SOCaaS Contract					1.0000	15,000.00	15,000.00	
	Proposed	Syntech - FuelMaste	er				1.0000	500.00	500.00	
	Proposed	Tyler Technology S	oftware Maintenance and S	upport			1.0000	20,000.00	20,000.00	
	Proposed	Videx CyberAudit E	nterprise Basic Maintenance	and Support			1.0000	750.00	750.00	
	Proposed	vmware Enterprise					1.0000	6,000.00	6,000.00	
	Proposed	Wasabi Cloud Stora	ge 150TB				1.0000	10,000.00	10,000.00	
	Proposed	WaterSmart Custon	ner Platform				1.0000	15,000.00	15,000.00	
	Proposed	Website Hosting an	d Backup Services				1.0000	750.00	750.00	



Account	Account Description		2020 Actual Amount	2021 Actual Amount	2022 Actual Amount	2023 Actual Amount	2024 Adopted Budget	2024 Actual Amount	2024 Estimated Amount	2025 Adopted
Fund 20	0 - Water Fund									
Depa	artment 56 - Information Tech	nology								
	Proposed	WinCan Web and Softwa	re Maintenance and S	Support			1.0000	1,250.00	1,250.00	
	Proposed	Wonderware SCADA Soft	ware Maintenance an	d Support			1.0000	25,000.00	25,000.00	
	Proposed	Zoho ManageEngine UEM	1				1.0000	5,000.00	5,000.00	
								Proposed Totals	\$329,955.00	
6075	Safety Equipment - Physicals		.00	.00	109.60	90.92	200.00	235.50	200.00	200.00
6200	Travel - Meetings - Education		9,231.12	1,032.53	4,411.44	6,636.50	15,000.00	11,133.19	15,000.00	16,200.00
	Budget Transactions									
	Level	Transaction					Number of Units	Cost Per Unit	Total Amount	
	Proposed	See Sewer for Details					1.0000	16,200.00	16,200.00	
								Proposed Totals	\$16,200.00	
6230	Tuition & Reimbursement Prog	ram	.00	.00	1,600.00	800.00	.00	182.49	.00	.00
6250	Dues - Memberships - Certifica		50.00	440.00	440.00	440.00	850.00	440.00	850.00	850.00
6310	Telephone		713.85	581.43	2,251.34	3,372.46	650.00	1,864.16	650.00	650.00
6520	Supplies		136.02	64.47	42.70	398.46	250.00	.56	250.00	250.00
8251	Virtual Host		.00	.00	.00	18,679.72	20,000.00	26,873.07	20,000.00	.00
8252	Backup Power Server Room		.00	.00	6,106.04	.00	11,000.00	9,606.52	9,610.00	.00
8253	Network Improvements		.00	.00	.00	.00	20,000.00	.00	20,000.00	.00
8255	Software Upgrades, Misc		.00	.00	.00	.00	8,000.00	.00	8,000.00	.00
8258	New Core Switch, Server Roon	1	.00	.00	.00	.00	.00	36,271.06	36,300.00	.00
8333	Software Upgrades		.00	.00	.00	.00	.00	.00	8,000.00	.00
8411	Storage System (SAN)/Addition	ns	.00	.00	.00	.00	150,000.00	135,338.71	15,000.00	.00
8412	Laserfiche Upgrade		.00	.00	.00	.00	15,000.00	10,295.00	15,000.00	.00
8413	Database Software/Updates		.00	.00	.00	.00	15,000.00	.00	15,000.00	.00
8414	SQL Additional Licenses		.00	.00	.00	.00	7,000.00	.00	7,000.00	.00
8415	Backup/Disaster Recovery App	liance	.00	.00	.00	.00	15,000.00	.00	15,000.00	.00
8508	Software, New Upgrades/Com	pliance	.00	.00	.00	.00	.00	.00	.00	8,000.00
8509	Replace Fiber Shops		.00	.00	.00	.00	.00	.00	.00	10,000.00
8510	Replace/ Upgrade Hydraulic M	odel SW	.00	.00	.00	.00	.00	.00	.00	15,000.00
8511	Replace SCADA App Server		.00	.00	.00	.00	.00	.00	.00	20,000.00
8512	Strategic Plan Implement/Upda	ate	.00	.00	.00	.00	.00	.00	.00	20,000.00
8513	Replace Domain Controller		.00	.00	.00	.00	.00	.00	.00	10,000.00
8514	Access Control/Surveillance		.00	.00	.00	.00	.00	.00	.00	50,000.00
8515	Vehicle Dispatch Solution		.00	.00	.00	.00	.00	.00	.00	10,000.00
	Department 56 - Information	on Technology Totals	\$554,469.25	\$570,911.29	\$721,929.52	\$770,369.50	\$1,149,193.00	\$958,704.50	\$1,055,103.00	\$1,079,892.00



Account	Account Description		2020 Actual Amount	2021 Actual Amount	2022 Actual Amount	2023 Actual Amount	2024 Adopted Budget	2024 Actual Amount	2024 Estimated Amount	2025 Adopted
	- Water Fund		Amount	Amount	Amount	Amount	Daaget	Amount	Amount	2023 Adopted
	tment 60 - Customer Service									
4101	Regular Salaries - Wages		236,815.49	246,871.90	233,653.51	222,449.95	242,514.00	179,375.27	255,000.00	274,649.00
4102	Wages Overtime		8,860.71	10,391.64	3,576.87	2,306.68	3,250.00	439.68	3,250.00	2,500.00
4201	Wages - Part Time		.00	.00	.00	1,110.65	.00	10,307.65	7,500.00	.00
4301	FICA Taxes		20,436.96	18,561.41	15,758.87	16,627.61	18,801.00	14,729.23	18,801.00	21,202.00
4302	Dental Self Insured		4,386.60	3,734.64	5,659.03	5,341.93	5,118.00	4,293.48	5,118.00	5,552.00
4303	Unemployment Insurance		.00	.00	2,142.00	229.60	.00	1,279.56	918.00	.00
4304	Vision		877.98	776.97	825.74	916.47	852.00	690.73	852.00	852.00
4305	Retirement Health Savings Acc	count	4,865.70	4,429.24	4,761.64	10,116.54	4,642.00	4,041.50	4,642.00	5,287.00
4306	Workers Compensation		1,632.06	1,364.45	1,336.47	2,970.58	1,908.00	947.24	1,908.00	2,127.00
4309	Health Savings Account - ER P	ortion	3,163.79	3,109.38	3,109.87	5,782.13	3,150.00	3,649.93	3,150.00	3,150.00
4310	ACWA Medical Insurance		62,482.07	56,599.42	60,955.01	68,873.83	57,044.00	53,812.13	57,044.00	74,175.00
4311	Life Insurance		707.28	646.19	700.56	732.55	687.00	559.31	687.00	684.00
4312	Long Term Disability - Manage	ement	454.50	391.10	509.25	427.03	441.00	.00	441.00	441.00
4313	AFLAC Administrative fee - ER	Portion	17.10	12.25	.00	.00	25.00	.00	25.00	25.00
4314	Long Term Disability - Union		556.52	413.75	499.03	518.45	504.00	.00	504.00	511.00
4315	CalPERS Classic ER Contribution	on	39,490.86	41,808.61	43,339.91	13,361.95	19,496.00	.00	.00	.00
4325	CalPERS PEPRA ER Contribution	on	3,608.29	4,084.16	6,493.11	14,964.99	18,961.00	13,835.62	20,000.00	20,658.00
4330	Health Savings Account Admin	ı fee - ER Por	59.68	51.89	53.22	54.24	53.00	42.19	53.00	53.00
4405	Contractual Services		9,403.37	24,725.33	320.00	.00	.00	9,459.86	.00	.00
4475	Legal-Special Projects		22,167.50	4,639.00	913.50	262.50	1,500.00	.00	.00	1,500.00
4480	Legal-Regular		5,037.00	6,947.75	21,105.00	1,162.50	5,000.00	2,740.95	2,000.00	5,000.00
4520	Miscellaneous Liability Claims		3,259.59	2,437.22	1,528.40	9,750.44	1,000.00	7,850.00	7,500.00	1,000.00
4521	CSRMA Liability Claims		500.00	.00	.00	.00	.00	.00	.00	.00
4810	Postage Expenses		15,390.89	16,630.78	18,340.85	32,888.92	47,250.00	43,153.77	47,250.00	55,000.00
	Comments									
	Level	Comment								
	Department	Increased for monthly b	illing costs. 2024 budg	et was only a partial y	ear of monthly bills. I	m estimating \$100k	annually for Infosend	postage, \$10k for in-h	ouse. Split 50/50.	
4820	Office Supplies		2,175.38	3,094.58	2,082.84	1,813.92	2,300.00	1,481.81	1,500.00	2,300.00
4920	Printing		5,290.64	7,212.49	6,920.76	13,902.39	24,500.00	15,455.13	24,500.00	24,500.00
4930	Ads-Legal Notices		190.03	481.50	1,356.26	1,114.27	1,500.00	.00	1,500.00	1,500.00
5020	Equipment Rental- Lease		1,078.52	1,087.04	1,085.51	2,135.52	2,190.00	2,123.68	.00	2,124.00
	Budget Transactions									
	Level	Transaction					Number of Units	Cost Per Unit	Total Amount	
	Proposed	Postage Machine					12.0000	86.50	1,038.00	
	Proposed	Quadient Machine					12.0000	90.50	1,086.00	
								Proposed Totals	\$2,124.00	
6027	Office Equipment Repair		.00	.00	.00	.00	100.00	.00	.00	100.00
	4- E					130				



Account	Account Description		2020 Actual Amount	2021 Actual Amount	2022 Actual Amount	2023 Actual Amount	2024 Adopted Budget	2024 Actual Amount	2024 Estimated Amount	2025 Adopted
Fund 20	- Water Fund									
Depart 6030	tment 60 - Customer Service Service Contracts		39,906.40	47,536.52	59,743.32	66,003.77	100,000.00	82,411.66	100,000.00	120,000.00
	Comments Level Department	Comment Increased 2025 budget	\$20k based on anticipa	ated ongoing additiona	l costs for switch fron	n AMS to Tyler Paym	nents			
	Budget Transactions <i>Level</i> Proposed	Transaction Tyler Payments Transac	ction Fees				Number of Units 1.0000	Cost Per Unit 120,000.00 Proposed Totals	Total Amount 120,000.00 \$120,000.00	
6075	Safety Equipment - Physicals		204.00	343.42	64.21	155.13	200.00	.00	200.00	200.00
6200	Travel - Meetings - Education		2,350.16	672.56	698.71	3,754.73	5,920.00	4,565.63	5,920.00	7,420.00
	Budget Transactions Level Proposed Proposed	Transaction 50% from Sewer Xylem Reach Annual Co	onference				Number of Units 1.0000 1.0000	Cost Per Unit 4,320.00 3,100.00 Proposed Totals	Total Amount 4,320.00 3,100.00 \$7,420.00	
6230	Tuition & Reimbursement Prog	ram	3,038.16	2,318.80	.00	.00	.00	.00	.00	.00
6250	Dues - Memberships - Certifica	tion	314.55	.00	24.50	107.00	670.00	65.00	670.00	735.00
	Budget Transactions Level Proposed Proposed Proposed	Transaction Base MISAC Notary (Placeholder - La	ast FY23)				Number of Units 1.0000 1.0000 1.0000	Cost Per Unit 120.00 65.00 550.00 Proposed Totals	Total Amount 120.00 65.00 550.00 \$735.00	
6310	Telephone		97.39	138.14	252.18	146.40	130.00	123.84	100.00	130.00
6520	Supplies		229.40	279.57	352.33	152.45	250.00	100.22	100.00	250.00
6640	Bad Debt Expense	_	.00	.00	.00	.00	5,000.00	.00	5,000.00	5,000.00
	Department 60 - Cust	comer Service Totals	\$499,048.57	\$511,791.70	\$498,162.46	\$500,135.12	\$574,956.00	\$457,535.07	\$576,133.00	\$638,625.00





		2020 Actual	2021 Actual	2022 Actual	2023 Actual	2024 Adopted	2024 Actual	2024 Estimated	2025 4 1
Account	Account Description Water Fund	Amount	Amount	Amount	Amount	Budget	Amount	Amount	2025 Adopted
4101	ment 62 - Inspections Regular Salaries - Wages	186,047.54	224,705.78	219,557.01	198,415.00	290,260.00	196,998.20	290,260.00	286,714.00
4102	Wages Overtime	7,059.36	3,128.42	5,205.22	3,376.85	3,250.00	3,185.22	3,250.00	500.00
4201	Wages - Part Time	11,071.90	.00	4,840.72	25,790.59	38,400.00	16,868.13	38,400.00	22,000.00
4202	Wages - Part Time Overtime	.00	.00	14.52	.00	100.00	.00	.00	.00
4301	FICA Taxes	15,238.88	12,451.61	18,741.05	19,990.46	22,452.00	16,949.45	22,452.00	21,970.00
4302	Dental Self Insured	2,917.22	3,369.27	4,692.02	3,763.10	5,118.00	3,690.94	5,118.00	552.00
4303	Unemployment Insurance	.00	201.00	.00	.00	.00	.00	.00	.00
4304	Vision	598.94	691.86	684.06	617.17	852.00	589.88	852.00	852.00
4305	Retirement Health Savings Acc		3,487.58	3,447.95	3,111.08	4,293.00	3,147.46	4,293.00	4,809.00
4306	Workers Compensation	2,559.54	3,255.98	3,359.68	7,836.83	7,710.00	2,848.55	7,710.00	6,723.00
4308	Uniforms	963.26	556.48	1,016.08	945.14	750.00	423.23	750.00	750.00
4309	Health Savings Account - ER Po		2,576.63	2,578.16	2,578.49	2,600.00	4,322.54	2,600.00	1,950.00
4310	ACWA Medical Insurance	42,753.90	43,720.79	42,289.66	36,496.24	51,790.00	41,529.86	51,790.00	67,763.00
4311	Life Insurance	424.12	477.61	472.10	427.35	591.00	412.69	591.00	597.00
4313	AFLAC Administrative fee - ER		9.79	11.36	2.43	25.00	2.62	25.00	25.00
4314	Long Term Disability - Union	466.10	588.80	552.00	496.80	662.00	165.60	662.00	662.00
4315	CalPERS Classic ER Contributio		28,285.36	28,783.13	35,114.21	46,654.00	15,171.85	46,654.00	40,313.00
4325	CalPERS PEPRA ER Contribution	,	7,798.93	8,575.89	6,944.05	10,006.00	8,077.05	10,006.00	10,569.00
4330	Health Savings Account Admin	,	52.87	52.80	45.35	53.00	35.92	53.00	35.00
4610	Gasoline Expense	4,299.98	4,120.91	5,639.52	5,513.44	4,300.00	3,950.46	4,300.00	4,300.00
4820	Office Supplies	686.93	374.52	313.18	34.91	250.00	119.65	250.00	250.00
6030	Service Contracts	1,473.93	1,847.14	3,810.40	6,340.23	2,750.00	6,109.50	2,750.00	5,000.00
	Commonto	,	,	,	,	•	•	, , , , , , , , , , , , , , , , , , ,	•
	Comments Level	Comment							
	Department	USA's have, and are expected to increase.							
	Department	USA'S flave, and are expected to increase.							
6045	Water Meters & Parts	127,071.05	93,018.39	117,370.07	113,353.18	150,000.00	35,791.46	150,000.00	150,000.00
6071	Shop Supplies	3,611.37	2,220.03	4,148.56	4,406.03	3,000.00	2,626.52	3,000.00	3,000.00
6073	Small Tools	41.63	1,387.14	106.80	1,541.85	200.00	2,164.14	200.00	200.00
6075	Safety Equipment - Physicals	164.84	342.69	436.51	1,187.44	350.00	838.02	350.00	350.00
6200	Travel - Meetings - Education	523.59	4,190.30	9,037.95	3,162.11	5,375.00	1,724.81	5,375.00	11,675.00
	Comments								
	Level	Comment							
	Department	Planning to send three for backflow certificates Barrett and two new staff.	ations.						
		Increased price based on this years cost.							
	Budget Transactions								
		Tuesdanies				Number of Units	Cost Per Unit	Total Amount	
	Level	Transaction							
	Level Proposed	Backflow Cert (Required Every 3yrs, last 20)	/21)			3.0000	2,750.00	8,250.00	




Account	Account Description		2020 Actual Amount	2021 Actual Amount	2022 Actual Amount	2023 Actual Amount	2024 Adopted Budget	2024 Actual Amount	2024 Estimated Amount	2025 Adopted
) - Water Fund									
Depa	rtment 62 - Inspections									
	Proposed	Evaluation Lunches					1.0000	300.00	300.00	
	Proposed	Laserfiche Conference (P	laceholder)				1.0000	25.00	25.00	
	Proposed	Xylem Reach					1.0000	3,100.00	3,100.00	
								Proposed Totals	\$11,675.00	
6250	Dues - Memberships - Cer	tification	775.00	2,204.05	2,099.00	2,459.50	2,375.00	3,280.21	2,375.00	2,525.00
	Comments									
	Level	Comment								
	Department	AWWA renewal increased	d.							
	Budget Transactions									
	Level	Transaction					Number of Units	Cost Per Unit	Total Amount	
	Proposed	American Water Works A	SSOC				5.0000	150.00	750.00	
	Proposed	SWRCB					1.0000	80.00	80.00	
	Proposed	Underground Service Ale	rt (DIG Safe Board)				1.0000	1,000.00	1,000.00	
	Proposed	USC Foundation Office					1.0000	695.00	695.00	
								Proposed Totals	\$2,525.00	
6310	Telephone		2,141.51	1,773.63	909.03	116.71	2,000.00	.00	2,000.00	2,000.00
6520	Supplies		.00	27.58	8.45	.00	50.00	349.04	50.00	50.00
	Department	62 - Inspections Totals	\$443,090.20	\$446,865.14	\$488,752.88	\$484,066.54	\$656,216.00	\$371,373.00	\$656,116.00	\$646,134.00



		2020 Actual	2021 Actual	2022 Actual	2023 Actual	2024 Adopted	2024 Actual	2024 Estimated	2025 4 1
Account	Account Description	Amount	Amount	Amount	Amount	Budget	Amount	Amount	2025 Adopted
	- Water Fund								
	tment 80 - Non Crew	220 705 66	242 642 74	200 007 22	202 500 10	200 000 00	272 405 40	202.000.00	200 000 00
4510	Insurance Expense	239,705.66	242,643.74	308,097.22	382,508.19	308,000.00	373,495.49	382,000.00	380,000.00
4810	Postage Expenses	.00	150.00	458.00	1,574.00	300.00	775.00	500.00	500.00
6075	Safety Equipment - Physicals	.00	.00	439.94	751.09	500.00	.00	500.00	500.00
6310	Telephone	18,441.33	23,340.37	24,537.42	32,761.90	25,000.00	33,309.76	25,000.00	25,000.00
6330	Electricity	691,736.14	947,374.23	988,966.47	935,135.72	1,270,000.00	1,124,117.20	1,000,000.00	1,000,000.00
6340	Water	.00	15,675.76	13,698.66	15,883.56	14,000.00	13,443.19	16,000.00	16,000.00
6350	Natural Gas	21,498.29	21,368.15	35,031.37	45,368.82	35,000.00	30,680.62	40,000.00	40,000.00
6360	Propane	.00	.00	64.61	.00	.00	.00	.00	.00
6370	Refuse Disposal	1,966.07	1,658.36	2,246.88	2,520.68	2,300.00	1,605.20	2,500.00	2,500.00
6380	Other Utilities	8,222.64	.00	.00	.00	.00	.00	.00	.00
6510	Miscellaneous Corrections	308,243.99	76,010.71	54,851.16	253.23	.00	.00	.00	.00
6520	Supplies	24.25	29.83	8.20	36.11	100.00	.00	100.00	100.00
6530	Misc Emergency Incident Expenses	.00	.00	26,526.10	12,610.96	.00	20,100.50	.00	.00
6635	LAFCO Administrative Costs	14,488.35	14,252.36	15,471.28	16,542.29	16,600.00	16,772.61	16,773.00	16,800.00
6750	Contingency Fund	.00	.00	.00	.00	150,000.00	.00	.00	150,000.00
6770	Loss on Retired Assets	.00	.00	416.42	.00	.00	.00	.00	.00
6816	Depreciation Expense	4,062,684.40	4,332,579.36	4,527,888.87	4,658,324.81	4,711,000.00	4,376,246.94	4,751,000.00	4,847,000.00
	Department 80 - Non Crew Totals	\$5,367,011.12	\$5,675,082.87	\$5,998,702.60	\$6,104,271.36	\$6,532,800.00	\$5,990,546.51	\$6,234,373.00	\$6,478,400.00
	Fund 20 - Water Fund Totals	\$17,749,054.30	\$23,598,241.44	\$24,732,488.61	\$26,288,906.75	\$31,922,455.00	\$24,683,957.12	\$37,861,980.00	\$33,182,721.00
	Net Grand Totals	\$47,532,972.65	\$62,353,566.00	\$59,055,061.11	\$64,023,906.01	\$75,962,890.00	\$57,261,511.72	\$90,379,870.00	\$79,228,164.00

ADDENDUM

Budget Adoption Resolution No. 3275-24	170
Budget Adoption Resolution No. 3276-24	171
Appropriations Subject to Limitations Resolution No. 3280-24	172



5 4 0 0 →

RESOLUTION NO. 3275-24

A RESOLUTION OF THE BOARD OF DIRECTORS OF THE SOUTH TAHOE PUBLIC UTILITY DISTRICT ADOPTING THE BUDGET FOR THE WATER ENTERPRISE FUND FOR FISCAL YEAR 2024/25

9.5% to fund the 2024/25 water capital improvement plan and operating budget of the budget for fiscal year 2024/25 with a proposed water service charge rate increase of Utility District held a public meeting and directed District staff to develop the proposed Water Enterprise Fund. WHEREAS, on March 19, 2024, the Board of Directors of the South Tahoe Public

Public Utility District that: NOW, THEREFORE BE IT RESOLVED, by the Board of Directors of the South Tahoe

beginning July 1, 2024, and ending June 30, 2025. The attached budget in the amount of \$30,984,626 is adopted for the Fiscal Year

3

12

 \vec{z}

10

ဖ

 ∞

6

16th day of May 2024, by the following vote: Directors of the South Tahoe Public Utility District at a regular meeting duly held on the Resolution No. 3275-24 was duly and regularly adopted and passed by the Board WE THE UNDERSIGNED, do hereby certify that the above and foregoing

AYES: Haven, Romsos, Peterson, Sheehan, Exline

NOES:

20

19

8

17

6

15

4

ABSENT:

2

David Peterson, Board President South Tahoe Public Utility District

,ATTEST:

25

24

23

22

29

28

South Tahoe Public Utility District

Shannon Chandler, Assistant Clerk of the Board

27

26

30

ADOPTING THE BUDGET FOR THE SEWER ENTERPRISE FUND OF THE SOUTH TAHOE PUBLIC UTILITY DISTRICT A RESOLUTION OF THE BOARD OF DIRECTORS **FOR FISCAL YEAR 2024/25**

the Sewer Enterprise Fund budget for fiscal year 2024/25 with a proposed sewer service charge rate increase of Utility District held a public meeting and directed District staff to develop the proposed 13.5% to fund the 2024/25 sewer capital improvement plan and operating budget of WHEREAS, on March 19, 2024, the Board of Directors of the South Tahoe Public

Public Utility District that: NOW, THEREFORE BE IT RESOLVED, by the Board of Directors of the South Tahoe

beginning July 1, 2024, and ending June 30, 2025. The attached budget in the amount of \$44,552,777 is adopted for the Fiscal Year

Directors of the South Tahoe Public Utility District at a regular meeting duly held on the Resolution No. 3276-24 was duly and regularly adopted and passed by the Board of 16th day of May 2024, by the following vote: WE THE UNDERSIGNED, do hereby certify that the above and foregoing

AYES: Haven, Romsos, Peterson, Sheehan, Exline

NOES:

20

19

8

15

4

6

3

12

<u>__</u>

10

ဖ

ω

25

24

South Tahoe Public Utility District David Peterson, Board President

23

22

2

ABSENT:

ATTEST:

Shannon Chandler, Assistant Clerk of the Board South Tahoe Public Utility District

30

23

83

27

26

RESOLUTION NO. 3280-24

TO LIMITATION AND PROCEEDS OF TAXES FOR FISCAL YEAR 2024/25 ADOPTING THE SEWER ENTERPRISE FUND APPROPRIATIONS SUBJECT OF THE SOUTH TAHOE PUBLIC UTILITY DISTRICT A RESOLUTION BY THE BOARD OF DIRECTORS

residential construction and population; and the method of computing annual appropriations subject to limitation of local nonto adopt Senate Bill No. 1352, which implements Constitutional Amendment XIIIB, setting Constitutional Amendment XIIIB, and the Legislature of the State of California has voted WHEREAS, the people of the State of California have elected to approve

and WHEREAS, the Directors selected the change in per capital personal income:

1978/79; and WHEREAS, such legislation sets the base year for this computation as Fiscal Year

Resolution; and, limitations shall be available to the public fifteen days prior to the adoption of this WHEREAS, such legislation required documentation setting such appropriation

WHEREAS, on May 8, 2024, such documentation was made public

limitation for Fiscal Year 2024/25 are \$44,552,777; and that for Fiscal Year 2024/25, the Tahoe Public Utility District does find and declare that the appropriations subject to proceeds of taxes as defined in the enabling statutes are: \$8,076,371; and that the increase in proceeds of taxes over the appropriations subject to limitations is: \$-0. NOW, THEREFORE, BE IT RESOLVED, that the Board of Directors of the South

day of June 2024, by the following vote: Directors of the South Tahoe Public Utility District at a Regular meeting held on the 6th Resolution No. 3280-24 was duly and regularly adopted and passed by the Board of WE, THE UNDERSIGNED, do hereby certify that the above and foregoing

AYES: Haven, Romsos, Peterson, Sheehan, Exline

ABSENT:

29

28

30

27

26

25

23

24

22

21

20

19

3

17

16

15

4

3

12

 \vec{z}

10

9

 ∞

7

တ

4 r

ယ

ATTEST:

David Peterson, Board President South Tahoe Public Utility District

Melonie Guttry, Clerk of the Board South Tahoe Public Utility District

Resolution No. 3280-24 Page 2 June 6, 2024

 $\stackrel{\rightharpoonup}{\rightarrow}$

ACKNOWLEDGMENTS

Andrea Salazar, CHIEF FINANCIAL OFFICER

Greg Dupree, ACCOUNTING MANAGER

BOARD OF DIRECTORS' FINANCE COMMITTEE:

David Peterson

Nick Haven

FINANCE DIVISION:

Chelsea Block

